

ARPL-3W RGB/6-pin (140°, RGBF71E)

Features

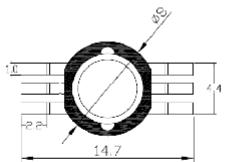
- Long operating life
- Highest flux
- Available in full colors
- Lambertian radiation pattern
- More energy efficient than incandescent and most halogen lamps
- Low voltage DC operated
- Cool beam, safe to the touch
- Instant light (less than 100ns)
- Fully dimmable
- No UV
- Superior ESD protection
- Eutectic die bonding
- RoHS compliant

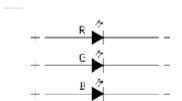
Applications

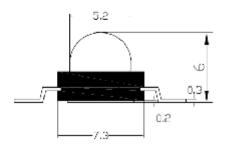
- Reading lights (car, bus, aircraft)
- LCD Backlights/light Guides
- Fiber optic alternative/ Decorative / Entertainment
- Mini-accent/Up lighters/Down lighters/ Orientation
- Indoor/Outdoor commercial and Residential Architectural
- Cove/Under shelf/Task
- Bollards/Security/Garden
- Portable (flashlight, bicycle)
- Edge-lit signs (Exit, point of sale)
- Automotive Exit (Stop-Tail-Turn, CHMSL, Mirror Side Repeat)
- Traffic signaling / Beacons / Rail-
- Crossing and Wayside



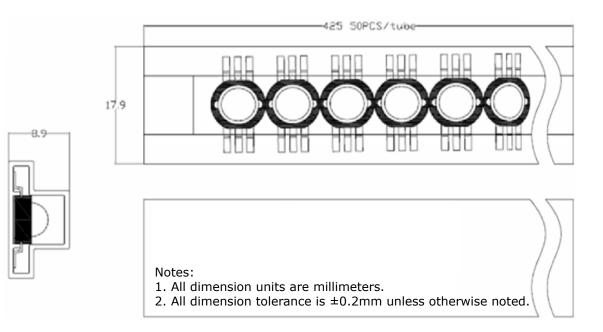
Package Dimensions



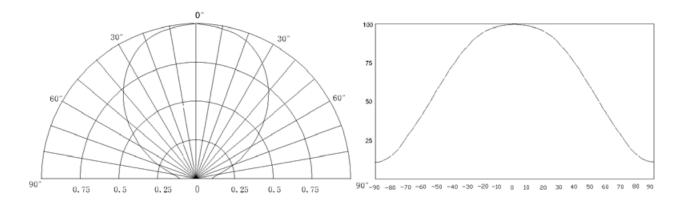




Tape Specifications (Units:mm)



Radiation Pattern



Typical Electrical / Optical Characteristics at TA=25°C

Item	Symbol	Condition	Min.	Тур.	Max.	Unit
	VF(R)		2.0	2.6	3.0	
Forward Voltage	VF(G)	IF=350mA	3.0	3.4	4.0	V
	VF(B)		3.0	3.4	4.0	
Reverse Current	IR	VR=5v			50	uA
50% Power Angle	201/2	IF=350mA	120		140	deg
Recommend Forward Current	IF			350		mA
Luminous Intensity	ΦV(R)	IF=350mA	34.9	39.8		Im
	ΦV(G)		51.7	59.8		
	ΦV(B)		8.2	10.2		
	λd(R)		620	630		
Wave Length	λd(G)	IF=350mA	520	530		nm
)	λd(B		460	470		

Notes:

1. Tolerance of measurement of forward voltage±0.1V.

2.Tolerance of measurement of peak Wavelength±2.0nm.

3.Tolerance of measurement of luminous intensity±15%.

Absolute Maximum Rating

Item	Symbol	Absolute Maximum Rating	Unit	
Forward Current	IF	350	mA	
Peak Forward Current*	IFP	500	mA	
Reverse Voltage	VR	5	V	
Power Dissipation	PD	3×1000	mW	
Electrostatic discharge	ESD	±2000	V	
Operation Temperature	TOPR	-40~+80	°C	
Storage Temperature	TSTG	-40~+100	°C	
Lead Soldering Temperature*	TSOL	Max. 260°C for 3sec Max.		

^{*}IFP Conditions: Pulse Width < 10msec duty < 1/10

- * Suggest to solder it by professional high power LED soldering machine. can't solder it by reflow soldering machine.
- * Can use invariable-temperature searing-iron with soldering condition: ≤260 degree less than 3 seconds.

^{*} All high power emitter LED products mounted on aluminum metal-core printed circuit board, can be lighted directly, but we do not recommend lighting the high power products for more than 5 seconds without a appropriate heat dissipation equipment.

^{*} Re-flow, wave peak and soak-stannum soldering etc. is not suitable for this products.

Typical Optical/Electrical Characteristics Curves (TJ=25°C Unless Otherwise Noted)

