

Drum Dip Inductor PK0608 Series



Wire

Construction

Outline:

- Small footprint power inductors designed for maximum efficiency And low cost
- Industry-standard pin spacings; protective PVC sleeve
- In addition to the standard versions of inductors shown here custom inductors are available to meet your exact requirements

Features:

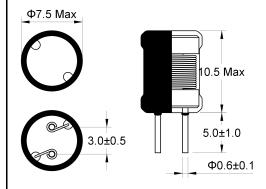
- Core material:Ferrite
- Core and winding loss:
- See www.codaca.com/en/PowerInductorLossComparison
- Environmental: RoHS, Reach compliant, Halogen free
- Weight:1.14g
- Moisture Sensitivity:Level (MSL) 1 (unlimited floor life at <30°C / 85% relative humidity).
- Operating temperature range: -40°C ~ +125°C (including coil's self temperature rise)
- Storage temperature range: -40°C~+125°C

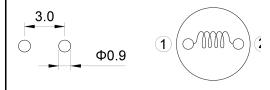
Application:

- Ideal for noise filtering in power amplifiers, power supplies and Speaker crossoner networks.
- buck converter, network communication equipment, and etc

Electrical Characteristics					
Part No.	Inductance (µH)※1	D.C.R. (mΩ)		Isat (A)※2	Irms (A) ※3
	±10%	Typical	Max	Typical	Typical
PK0608-100K	10.0	28.3	34.0	2.40	3.54
PK0608-120K	12.0	31.5	37.8	2.10	3.35
PK0608-150K	15.0	41.0	49.2	1.95	2.94
PK0608-180K	18.0	48.0	57.6	1.80	2.72
PK0608-220K	22.0	51.8	62.2	1.55	2.61
PK0608-270K	27.0	68.0	81.6	1.45	2.28
PK0608-330K	33.0	81.9	98.3	1.27	2.08
PK0608-390K	39.0	101	121	1.22	1.87
PK0608-470K	47.0	114	137	1.10	1.76
PK0608-560K	56.0	134	161	1.02	1.62
PK0608-680K	68.0	163	196	0.96	1.47
PK0608-820K	82.0	239	287	0.86	1.22
PK0608-101K	100	263	315	0.73	1.16
PK0608-121K	120	298	358	0.67	1.09
PK0608-151K	150	386	463	0.59	0.98
PK0608-181K	180	443	531	0.55	0.89
PK0608-221K	220	530	636	0.50	0.82
PK0608-271K	270	653	783	0.46	0.74
PK0608-331K	330	789	947	0.42	0.67
PK0608-391K	390	981	1,177	0.36	0.60
PK0608-471K	470	1,104	1,325	0.34	0.55
PK0608-561K	560	1,356	1,627	0.32	0.50
PK0608-681K	680	1,561	1,873	0.29	0.46
PK0608-821K	820	1,881	2,257	0.27	0.42
PK0608-102K	1000	2,404	2,885	0.26	0.38

2 Product Dimensions (mm)





Typical Hole Pattern

Schematic

All data is tested on 25°C ambient temperature

- 1.Inductance measure condition at 1kHz,0.25V
- 2.Isat:the actual value of DC current when the Inductance decrease 20% of its initial value
- Irms:the actual value of DC current when the the temperature rise is ΔT40°C(Ta=25°C)

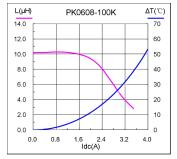
CODACA ELECTRONIC CO., LTD

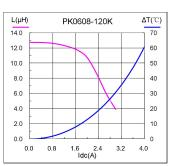
TEL: +86 755 89585372 http://www.codaca.com

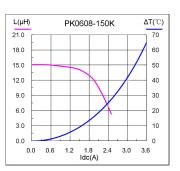
FAX: +86 755 89585280 E-mail: info@codaca.com

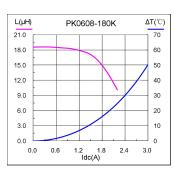


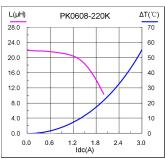
3 Saturation Current vs Temperature Rise Current Curve

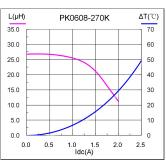


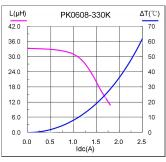


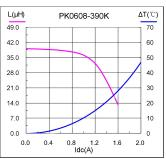


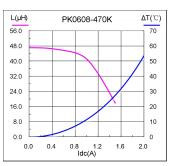


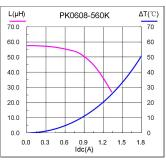


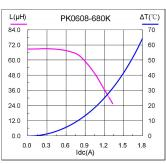


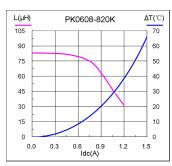


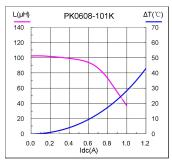


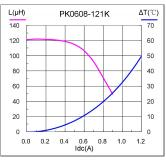


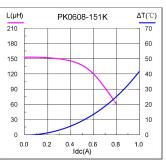


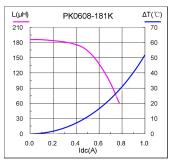


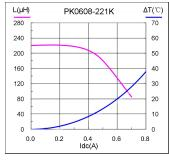


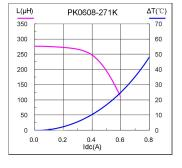


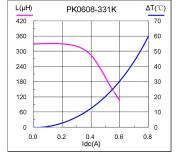


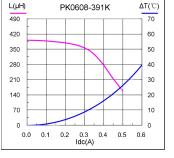










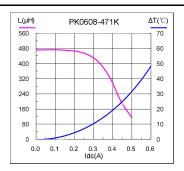


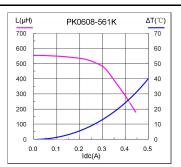
CODACA ELECTRONIC CO., LTD

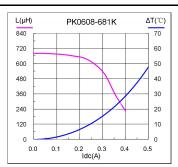
TEL: +86 755 89585372 http://www.codaca.com FAX: +86 755 89585280 E-mail: info@codaca.com

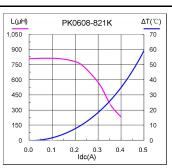


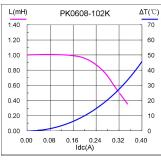
Drum Dip Inductor PK0608 Series







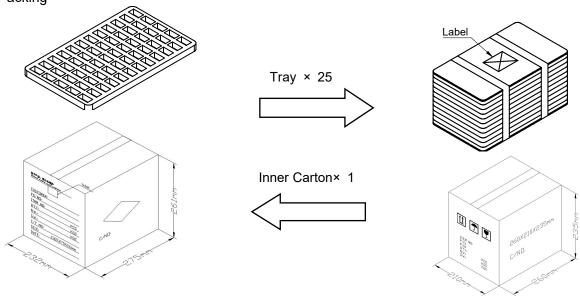






4 Packing Specification






4.2 Carton Dimensions and Packing Quantity

■ Inner Carton: 260×210×235mm ■ Out Carton: 275×232×261mm

Product Series	Quantity / Tray	Inner Carton Quantity	Out Carton Quantity
PK0608	182pcs	(182×25) = 4550pcs	(4550×1) = 4550pcs

4.3 Label Making

The following items will be marked on the tray of product label and shipping label.



Shipping Label ■ Packing No.
■ Quantity
■Shipment Date
■ Part No.
■ Customer Part No.
■ Customer Po No.

CODACA ELECTRONIC CO., LTD

TEL: +86 755 89585372 http://www.codaca.com

FAX: +86 755 89585280 E-mail: info@codaca.com



Drum Dip Inductor PK0608 Series

5 Notice of Use

- 5.1 Special remind: Circuit design, component placement, PCB size and thickness, cooling system and etc. all will affect the product temperature. Please verify the product temperature in the final application.
- 5.2 Product in packing storage condition:temperature 5 ~ 40°C, RH≤70%.

 If taking out for use, the remaining products should be sealed in plastic bags and preserved in accordance with the above conditions, to avoid oxidation of terminals (electrodes), affecting soldering status.
- 5.3 A storage of Codaca Electronic products for longer than 12 months is not recommended, Within other effects, the terminals may suffer degradation, resulting in bad solderability. Therefore, all products shall be used within the period of 12 months based on the day of shipment.
- 5.4 Do not keep products in unsuitable storage conditions, such as areas susceptible to high temperatures, high humidity, dust or corrosion.
- 5.5 Always handle products with care.
- 5.6 Don't touch electrodes directly with bare hands as oil secretions may inhibit soldering. Always ensure optimum conditions for soldering.
- 5.7 When this product will be used on a similar or new project to the original one, sometimes it might be unable to satisfy the specifications due to different condition of usage.
- 5.8 This inductor itself does not have any protective function in abnormal condition, such as overload, short-circuit, open-circuit conditions, etc. Therefore, it shall be confirmed that there is no risk of smoke, fire, dielectric withstand voltage, insulation resistance, etc., or use in abnormal conditions protective devicesor protection circuit in the end product.
- 5.9 Hi-Pot test with higher voltage than spec value will damage insulating material and shorten its life.
- 5.10 If using in potting compound, the magnet wire coating might be damaged, please consult with us.
- 5.11 Refrain from rinsing coils. If necessary, please consult with us.

TEL: +86 755 89585372 http://www.codaca.com FAX: +86 755 89585280 E-mail: info@codaca.com

Revised: 07/14/2020