

## **Aluminum electrolytic capacitors**

Snap-in capacitors

Series/Type: B43508

Date: December 2013

© EPCOS AG 2013. Reproduction, publication and dissemination of this publication, enclosures hereto and the information contained therein without EPCOS' prior express consent is prohibited.



#### **Snap-in capacitors**

B43508

#### Ultra compact - 105 °C

## Long-life grade capacitors

#### **Applications**

- Frequency converters
- Solar inverters
- Uninterruptible power supplies
- Professional power supplies
- Medical appliances
- Telecommunications

#### **Features**


- Extremely high CV product, ultra compact
- High reliability
- High ripple current capability
- Different case sizes available for each capacitance value
- Capacitors with all insulation versions pass the needle flame test according to IEC 60695-11-5 for all flame exposure times up to 120 s
- RoHS-compatible

#### Construction

- Charge/discharge-proof, polar
- Aluminum case, fully insulated with PVC
- Version with PET insulation available
- Version with additional PET insulation cap on terminal side available for insulating the capacitor from the PCB
- Snap-in solder pins to hold component in place on PC-board
- Minus pole marking on case surface
- Minus pole not insulated from case
- Overload protection by safety vent on the base

#### **Terminals**

- Standard version with 2 terminals,
  - 2 lengths available: 6.3 and 4.5 mm
- 3 terminals to ensure correct insertion: length 4.5 mm







## Ultra compact - 105 °C



## Specifications and characteristics in brief

•							
Rated voltage V <sub>R</sub>	200 450 V DC						
Surge voltage V <sub>S</sub>	$1.15 \cdot V_R$ (for $V_R \le 2$	250 V	DC)				
	$1.10 \cdot V_R$ (for $V_R \ge 4$	1.10 · $V_R$ (for $V_R \ge 400 \text{ V DC}$ )					
Rated capacitance C <sub>R</sub>	82 2700 μF	82 2700 μF					
Capacitance tolerance	±20% ≙ M						
Dissipation factor tan δ	V <sub>R</sub> ≤ 250 V DC: tan	$\delta \leq 0$	.15				
(20 °C, 120 Hz)	$V_R \ge 400 \text{ V DC: tan}$	$\delta \leq 0$	.20				
Leakage current I <sub>leak</sub> (5 min, 20 °C)	$I_{leak} \le 0.3  \mu A \cdot \left(\frac{C_R}{\mu F} \cdot \frac{V_R}{V}\right)^{0.7} + 4  \mu A$						
Self-inductance ESL	Approx. 20 nH						
Useful life <sup>1)</sup>		Req	uirer	nents:			
105 °C; V <sub>R</sub> ; I <sub>AC,R</sub>	> 3000 h	ΔC/0	0	≤ ±20%	of initial v	alue	
85 °C; V <sub>R</sub> ; I <sub>AC, max</sub>	> 6500 h	tan 8	3	≤ 2 time	es initial sp	ecified limit	
40 °C; V <sub>R</sub> ; 1.9 · I <sub>AC,R</sub>	> 200000 h	I <sub>leak</sub>		≤ initial	specified I	imit	
Voltage endurance test	2000 h	Post	t test	requirer	nents:		
105 °C; V <sub>R</sub>		ΔC/0	)	≤ ±10%	of initial v	alue	
		tan 8	3	≤ 1.3 ti	mes initial s	specified limit	
		$I_{\text{leak}}$		≤ initial	specified I	imit	
Vibration resistance	To IEC 60068-2-6, 1						
test	Frequency range 10					implitude 0.35 mm,	
	acceleration max. 5						
	Capacitor mounted surface.	by its	boa	y wnich i	s rigidiy cia	amped to the work	
Characteristics at low	Surface.						
temperature	Max. impedance rat	tio <u>'</u>	$V_R$		≤ 250 V	≥ 400 V	
temperature	at 100 Hz	2	Z <sub>-25</sub> °	<sub>C</sub> / Z <sub>20 °C</sub>	4	7	
		3	Z <sub>-40</sub> °	<sub>C</sub> / Z <sub>20 °C</sub>	7	13	
IFC alimatic actorson	To IEC 60068-1:						
IEC climatic category		0/105	:/56	/ 40 °C/	. 105 °C/56	days damp heat test)	
	***			•		• • •	
	■ $V_R \ge 400$ V DC: 25/105/56 ( $-25$ °C/+105 °C/56 days damp heat test) The capacitors can be operated in the temperature range of						
	-40 °C to +105 °C but the impedance at −40 °C should be taken						
	into consideration			•			
Detail specification	Similar to CECC 30	301-8	309				
Sectional specification	IEC 60384-4						
		_					

<sup>1)</sup> Refer to chapter "General technical information, 5 Useful life" on how to interpret useful life.

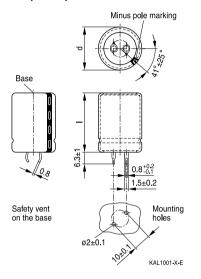




#### Ultra compact - 105 °C

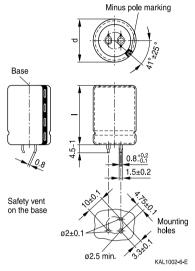
#### **Dimensional drawings**

#### Snap-in capacitors with standard insulation (PVC or PET)



Snap-in terminals, length  $(6.3 \pm 1)$  mm. Also available in a shorter version with a length of (4.5 - 1) mm. PET insulation is marked with label "PET" on the sleeve.

Dimensions (mm)		Approx.	Packing	
d +1	l ±2	weight (g)	units (pcs.)	
22	25	9	160	
22	30	12	160	
22	35	15	160	
22	40	18	160	
22	45	20	160	
22	50	24	160	
25	25	13	130	
25	30	17	130	
25	35	19	130	
25	40	22	130	
25	45	25	130	
25	50	29	130	
25	55	32	130	



Snap-in capacitors are also available with 3 terminals (length (4.5 –1) mm). PET insulation is marked with label "PET" on the sleeve.

Dimensions (mm)		Approx.	Packing			
d +1	l ±2	weight (g)	units (pcs.)			
30	25	17	80			
30	30	23	80			
30	35	29	80			
30	40	36	80			
30	45	41	80			
30	50	46	80			
30	55	53	80			
35	25	22	60			
35	30	29	60			
35	35	36	60			
35	40	41	60			
35	45	56	60			
35	50	70	60			
35	55	81	60			

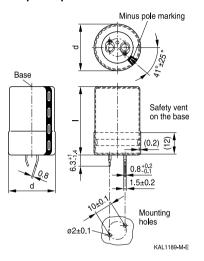




#### Ultra compact - 105 °C

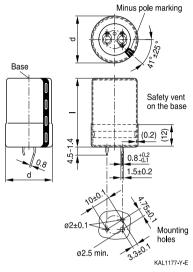


#### Snap-in capacitors with PVC insulation and PET insulation cap on terminal side



Snap-in terminals, length (6.3 + 1/-1.4) mm. Also available in a shorter version with a length of (4.5 - 1.4) mm. PET insulation cap is positioned under the insulation sleeve.

Dimensions (mm)		Approx.	Packing	
d +1.4	I +2.2/-2	weight (g)	units (pcs.)	
22	25	9	160	
22	30	12	160	
22	35	15	160	
22	40	18	160	
22	45	20	160	
22	50	24	160	
25	25	13	115	
25	30	17	115	
25	35	19	115	
25	40	22	115	
25	45	25	115	
25	50	29	115	
25	55	32	115	



Snap-in capacitors are also available with 3 terminals (length (4.5 – 1.4) mm). PET insulation cap is positioned under the insulation sleeve.

Dimensio	ns (mm)	Approx.	Packing
d +1.4	I +2.2/-2	weight (g)	units (pcs.)
30	25	17	80
30	30	23	80
30	35	29	80
30	40	36	80
30	45	41	80
30	50	46	80
30	55	53	80
35	25	22	60
35	30	29	60
35	35	36	60
35	40	41	60
35	45	56	60
35	50	70	60
35	55	81	60





Ultra compact - 105 °C

#### Packing of snap-in capacitors



For ecological reasons the packing is pure cardboard. Components can be withdrawn (in full or in part) in the correct position for insertion.

#### Ordering codes for terminal styles and insulation features

#### Identification in 3rd block of ordering code

Snap-in capacitors						
Terminal version	Insulation v	Insulation version				
	PVC	PET	PVC plus PET cap			
Standard terminals 6.3 mm	M000	M060	M080			
Short terminals 4.5 mm	M007	M067	M087			
3 terminals 4.5 mm	M002	M062	M082			

#### Ordering examples:

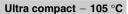
B43508A5107M007	}	snap-in capacitor with short terminals and standard PVC insulation
D 40500 4 5 4 0 7 1 40 0 0		· · · · · · · · · · · · · · · · · · ·

B43508A5107M062 } snap-in capacitor with 3 terminals and PET insulation
B43508A5107M080 } snap-in capacitor with standard terminals and PVC insu

snap-in capacitor with standard terminals and PVC insulation with additional PET insulation cap on terminal side









## Overview of available types

V <sub>R</sub> (V DC)	200	250	400	450			
	Case dimensions d × I (mm)						
C <sub>R</sub> (μF)							
82				22 × 25			
100			22 × 25	22 × 30			
				$25\times25$			
120			22 × 30	22 × 35			
				25 × 30			
150			22 × 30	22 × 40			
			25 × 25	25 × 30			
				30 × 25			
180			22 × 35	22 × 45			
			25 × 30	25 × 35			
				30 × 30			
220		22 × 25	22 × 40	22 × 50			
			25 × 35	25 × 40			
			30 × 25	30 × 30			
				35 × 25			
270		22 × 30	22 × 50	25 × 50			
			25 × 40	30 × 35			
			30 × 30	35 × 30			
330	22 × 25	22 × 30	25 × 45	25 × 55			
		25 × 25	30 × 35	30 × 40			
			35 × 25	35 × 35			
390	22 × 30	22 × 35	25 × 50	30 × 45			
	25 × 25	25 × 30	30 × 35	35 × 35			
			35 × 30				
470	22 × 35	22 × 40	30 × 40	30 × 55			
	25 × 30	25 × 30	35 × 35	35 × 40			
		30 × 25					
560	22 × 35	22 × 45	30 × 50	35 × 45			
	$25 \times 30$	25 × 35	35 × 40				
		30 × 30					
680	22 × 40	22 × 50	30 × 55	35 × 55			
	$25 \times 35$	$25 \times 40$	$35 \times 45$				
	30 × 25	30 × 30					
		35 × 25					





## Ultra compact - 105 °C

V <sub>R</sub> (V DC)	200	250	400	450				
	Case dimensions d × I (mm)							
C <sub>R</sub> (μF)								
820	22 × 50	25 × 45	35 × 50					
	25 × 40	30 × 35						
	30 × 30	35 × 30						
	$35 \times 25$							
1000	25 × 45	25 × 55	35 × 55					
	$30 \times 35$	30 × 40						
	$35 \times 30$	$35 \times 30$						
1200	25 × 50	30 × 45						
	30 × 40	35 × 35						
	$35 \times 30$							
1500	30 × 45	30 × 55						
	$35 \times 35$	35 × 40						
1800	30 × 50	35 × 50						
	35 × 40							
2200	35 × 45	35 × 55						
2700	35 × 55							

The capacitance and voltage ratings listed above are available in different cases upon request. Other voltage and capacitance ratings are also available upon request.



#### Ultra compact - 105 °C



## Technical data and ordering codes

$ \begin{array}{c ccccccccccccccccccccccccccccccccccc$	$\overline{C_{R}}$	Case	ESR <sub>typ</sub>	Z <sub>max</sub>	I <sub>AC,max</sub>	I <sub>AC,max</sub>	I <sub>AC,R</sub> 1)	Ordering code
$\begin{array}{c ccccccccccccccccccccccccccccccccccc$								_
μF         mm         mΩ         mΩ         A         A         A $V_R = 200 \ V DC$ 330         22 × 25         350         480         2.85         2.13         1.05         B43508A2337M0*#           390         22 × 30         300         400         3.23         2.42         1.19         B43508A2397M0*#           390         25 × 25         300         400         3.19         2.39         1.18         B43508A2477M0*#           470         22 × 35         250         340         3.68         2.75         1.36         B43508A2477M0*#           560         25 × 30         250         340         3.65         2.73         1.35         B43508B2477M0*#           560         25 × 30         250         340         3.65         2.73         1.35         B43508B2567M0*#           680         22 × 35         210         280         3.99         2.98         1.47         B43508B2567M0*#           680         25 × 35         170         230         4.55         3.40         1.68         B43508B2687M0*#           680         25 × 35         170         230         4.02         3.00         1.48         B4350882								` '
VR         = 200 V DC           330         22 × 25         350         480         2.85         2.13         1.05         B43508A2337M0*#           390         22 × 30         300         400         3.23         2.42         1.19         B43508A2397M0*#           390         25 × 25         300         400         3.19         2.39         1.18         B43508B2397M0*#           470         22 × 35         250         340         3.68         2.75         1.36         B43508B2477M0*#           560         22 × 35         250         340         3.65         2.73         1.35         B43508B2477M0*#           560         22 × 35         210         280         4.02         3.00         1.48         B43508B2567M0*#           560         25 × 30         210         280         3.99         2.98         1.47         B43508B2567M0*#           680         25 × 30         210         280         3.99         2.98         1.47         B43508B2687M0*#           680         25 × 35         170         230         4.55         3.40         1.68         B43508B2687M0*#           820         22 × 50         140         200         5.28		_						20.01.)
330         22 × 25         350         480         2.85         2.13         1.05         B43508A2337M0*#           390         22 × 30         300         400         3.23         2.42         1.19         B43508A2337M0*#           390         25 × 25         300         400         3.19         2.39         1.18         B43508B2397M0*#           470         22 × 35         250         340         3.68         2.75         1.36         B43508B2477M0*#           560         22 × 35         210         280         4.02         3.00         1.48         B43508B2567M0*#           560         25 × 30         210         280         3.99         2.98         1.47         B43508B2667M0*#           680         25 × 30         210         280         3.99         2.98         1.47         B43508B2687M0*#           680         25 × 35         170         230         4.55         3.40         1.68         B43508B2687M0*#           680         25 × 35         170         230         4.55         3.40         1.68         B43508A2687M0*#           820         22 × 50         140         200         5.28         3.95         1.95         B43508A2287M0*#		l	111122	111100	171	1,,	17.	
390         22 × 30         300         400         3.23         2.42         1.19         B43508A2397M0*#           390         25 × 25         300         400         3.19         2.39         1.18         B43508B2397M0*#           470         22 × 35         250         340         3.68         2.75         1.36         B43508A2477M0*#           470         25 × 30         250         340         3.65         2.73         1.35         B43508B2477M0*#           560         22 × 35         210         280         4.02         3.00         1.48         B43508B2567M0*#           560         25 × 30         210         280         3.99         2.98         1.47         B43508B2567M0*#           680         22 × 40         170         230         4.56         3.41         1.69         B43508A2687M0*#           680         25 × 35         170         230         4.55         3.40         1.68         B43508B2687M0*#           820         25 × 35         170         230         4.02         3.00         1.48         B43508A2827M0*#           820         25 × 40         140         200         5.28         3.95         1.95         B435088257M0*#<						T = 1 =	T	D 40-00 4 000-140+#
390         25 × 25         300         400         3.19         2.39         1.18         B43508B2397M0*#           470         22 × 35         250         340         3.68         2.75         1.36         B43508A2477M0*#           470         25 × 30         250         340         3.65         2.73         1.35         B43508B2477M0*#           560         22 × 35         210         280         4.02         3.00         1.48         B43508A2567M0*#           560         25 × 30         210         280         3.99         2.98         1.47         B43508B2567M0*#           680         22 × 40         170         230         4.56         3.41         1.69         B43508B2687M0*#           680         25 × 35         170         230         4.55         3.40         1.68         B43508B267M0*#           680         25 × 35         170         230         4.02         3.00         1.48         B43508C2687M0*#           820         22 × 50         140         200         5.28         3.95         1.95         B43508A287M0*#           820         25 × 40         140         200         5.16         3.86         1.91         B43508C227M0*# <td></td> <td>_</td> <td></td> <td></td> <td></td> <td>_</td> <td></td> <td></td>		_				_		
470         22 × 35         250         340         3.68         2.75         1.36         B43508A2477M0*#           470         25 × 30         250         340         3.65         2.73         1.35         B43508B2477M0*#           560         22 × 35         210         280         4.02         3.00         1.48         B43508A2567M0*#           560         25 × 30         210         280         3.99         2.98         1.47         B43508B2567M0*#           680         22 × 40         170         230         4.56         3.41         1.69         B43508A2687M0*#           680         25 × 35         170         230         4.55         3.40         1.68         B43508B2687M0*#           680         30 × 25         170         230         4.02         3.00         1.48         B43508A2827M0*#           820         22 × 50         140         200         5.28         3.95         1.95         B43508A2827M0*#           820         25 × 40         140         200         5.16         3.86         1.91         B43508C2687M0*#           820         35 × 25         140         200         3.91         2.92         1.44         B43508C218M0*#<							-	
470         25 × 30         250         340         3.65         2.73         1.35         B43508B2477M0*#           560         22 × 35         210         280         4.02         3.00         1.48         B43508A2567M0*#           560         25 × 30         210         280         3.99         2.98         1.47         B43508B2567M0*#           680         22 × 40         170         230         4.56         3.41         1.69         B43508B2687M0*#           680         25 × 35         170         230         4.55         3.40         1.68         B43508B2687M0*#           680         30 × 25         170         230         4.02         3.00         1.48         B43508A2687M0*#           820         22 × 50         140         200         5.28         3.95         1.95         B43508A2827M0*#           820         25 × 40         140         200         5.16         3.86         1.91         B43508B2827M0*#           820         35 × 25         140         200         3.91         2.92         1.44         B43508B2287M0*#           1000         25 × 45         120         160         5.85         4.38         2.16         B43508B2108M0*								
560         22 × 35         210         280         4.02         3.00         1.48         B43508A2567M0*#           560         25 × 30         210         280         3.99         2.98         1.47         B43508B2567M0*#           680         22 × 40         170         230         4.56         3.41         1.69         B43508A2687M0*#           680         25 × 35         170         230         4.55         3.40         1.68         B43508B2687M0*#           680         30 × 25         170         230         4.02         3.00         1.48         B43508C2687M0*#           820         22 × 50         140         200         5.28         3.95         1.95         B43508A2827M0*#           820         25 × 40         140         200         5.16         3.86         1.91         B43508C2827M0*#           820         35 × 25         140         200         3.91         2.92         1.44         B43508D2827M0*#           820         35 × 25         140         200         3.91         2.92         1.44         B43508A2108M0*#           1000         25 × 45         120         160         5.85         4.38         2.16         B43508A2108M0*						_		
560         25 × 30         210         280         3.99         2.98         1.47         B43508B2567M0*#           680         22 × 40         170         230         4.56         3.41         1.69         B43508A2687M0*#           680         25 × 35         170         230         4.55         3.40         1.68         B43508B2687M0*#           680         30 × 25         170         230         4.02         3.00         1.48         B43508C2687M0*#           820         22 × 50         140         200         5.28         3.95         1.95         B43508A2827M0*#           820         25 × 40         140         200         5.16         3.86         1.91         B43508D2827M0*#           820         35 × 25         140         200         3.91         2.92         1.44         B43508D2827M0*#           820         35 × 25         140         200         3.91         2.92         1.44         B43508D2827M0*#           1000         25 × 45         120         160         5.85         4.38         2.16         B43508A2108M0*#           1000         35 × 30         120         160         4.79         3.58         1.77         B43508C2108M0						-		
680         22 × 40         170         230         4.56         3.41         1.69         B43508A2687M0*#           680         25 × 35         170         230         4.55         3.40         1.68         B43508B2687M0*#           680         30 × 25         170         230         4.02         3.00         1.48         B43508C2687M0*#           820         22 × 50         140         200         5.28         3.95         1.95         B43508A2827M0*#           820         25 × 40         140         200         5.16         3.86         1.91         B43508B2827M0*#           820         30 × 30         140         200         4.60         3.44         1.70         B43508C2827M0*#           820         35 × 25         140         200         3.91         2.92         1.44         B43508D2827M0*#           1000         25 × 45         120         160         5.85         4.38         2.16         B43508A2108M0*#           1000         30 × 35         120         160         5.26         3.93         1.95         B43508C2108M0*#           1200         25 × 50         100         130         6.57         4.92         2.43         B43508A2128M			210	280	4.02		1.48	B43508A2567M0*#
680         25 × 35         170         230         4.55         3.40         1.68         B43508B2687M0*#           680         30 × 25         170         230         4.02         3.00         1.48         B43508C2687M0*#           820         22 × 50         140         200         5.28         3.95         1.95         B43508A2827M0*#           820         25 × 40         140         200         5.16         3.86         1.91         B43508B2827M0*#           820         30 × 30         140         200         4.60         3.44         1.70         B43508C2827M0*#           820         35 × 25         140         200         3.91         2.92         1.44         B43508D2827M0*#           1000         25 × 45         120         160         5.85         4.38         2.16         B43508A2108M0*#           1000         30 × 35         120         160         5.26         3.93         1.95         B43508C2108M0*#           1000         35 × 30         120         160         4.79         3.58         1.77         B43508C2108M0*#           1200         25 × 50         100         130         6.57         4.92         2.43         B43508B2128	560	$25 \times 30$	210	280	3.99	2.98	1.47	B43508B2567M0*#
680         30 × 25         170         230         4.02         3.00         1.48         B43508C2687M0*#           820         22 × 50         140         200         5.28         3.95         1.95         B43508A2827M0*#           820         25 × 40         140         200         5.16         3.86         1.91         B43508B2827M0*#           820         30 × 30         140         200         4.60         3.44         1.70         B43508C2827M0*#           820         35 × 25         140         200         3.91         2.92         1.44         B43508D2827M0*#           1000         25 × 45         120         160         5.85         4.38         2.16         B43508A2108M0*#           1000         30 × 35         120         160         5.26         3.93         1.95         B43508B2108M0*#           1000         35 × 30         120         160         4.79         3.58         1.77         B43508C2108M0*#           1200         25 × 50         100         130         6.57         4.92         2.43         B43508B2128M0*#           1200         30 × 40         100         130         5.24         3.92         1.94         B43508C212	680	22 × 40	170	230	4.56	3.41	1.69	B43508A2687M0*#
820         22 × 50         140         200         5.28         3.95         1.95         B43508A2827M0*#           820         25 × 40         140         200         5.16         3.86         1.91         B43508B2827M0*#           820         30 × 30         140         200         4.60         3.44         1.70         B43508C2827M0*#           820         35 × 25         140         200         3.91         2.92         1.44         B43508D2827M0*#           1000         25 × 45         120         160         5.85         4.38         2.16         B43508A2108M0*#           1000         30 × 35         120         160         5.26         3.93         1.95         B43508B2108M0*#           1000         35 × 30         120         160         4.79         3.58         1.77         B43508C2108M0*#           1200         25 × 50         100         130         6.57         4.92         2.43         B43508B2128M0*#           1200         30 × 40         100         130         6.33         4.74         2.34         B43508C2128M0*#           1500         30 × 45         75         110         7.28         5.44         2.69         B43508A215	680	$25 \times 35$	170	230	4.55	3.40	1.68	B43508B2687M0*#
$\begin{array}{cccccccccccccccccccccccccccccccccccc$	680	30 × 25	170	230	4.02	3.00	1.48	B43508C2687M0*#
$\begin{array}{cccccccccccccccccccccccccccccccccccc$	820	22 × 50	140	200	5.28	3.95	1.95	B43508A2827M0*#
$\begin{array}{cccccccccccccccccccccccccccccccccccc$	820	25 × 40	140	200	5.16	3.86	1.91	B43508B2827M0*#
$\begin{array}{cccccccccccccccccccccccccccccccccccc$	820	30 × 30	140	200	4.60	3.44	1.70	B43508C2827M0*#
$\begin{array}{cccccccccccccccccccccccccccccccccccc$	820	35 × 25	140	200	3.91	2.92	1.44	B43508D2827M0*#
$\begin{array}{cccccccccccccccccccccccccccccccccccc$	1000	25 × 45	120	160	5.85	4.38	2.16	B43508A2108M0*#
$\begin{array}{cccccccccccccccccccccccccccccccccccc$	1000	30 × 35	120	160	5.26	3.93	1.95	B43508B2108M0*#
$\begin{array}{cccccccccccccccccccccccccccccccccccc$	1000	35 × 30	120	160	4.79	3.58	1.77	B43508C2108M0*#
$\begin{array}{cccccccccccccccccccccccccccccccccccc$	1200	25 × 50	100	130	6.57	4.92	2.43	B43508A2128M0*#
1500     30 × 45     75     110     7.28     5.44     2.69     B43508A2158M0*#       1500     35 × 35     75     110     6.07     4.54     2.25     B43508B2158M0*#       1800     30 × 50     65     90     8.18     6.12     3.02     B43508A2188M0*#       1800     35 × 40     65     90     6.86     5.13     2.54     B43508B2188M0*#       2200     35 × 45     55     75     7.80     5.84     2.89     B43508A2228M0*#	1200	30 × 40	100	130	6.33	4.74	2.34	B43508B2128M0*#
1500     35 × 35     75     110     6.07     4.54     2.25     B43508B2158M0*#       1800     30 × 50     65     90     8.18     6.12     3.02     B43508A2188M0*#       1800     35 × 40     65     90     6.86     5.13     2.54     B43508B2188M0*#       2200     35 × 45     55     75     7.80     5.84     2.89     B43508A2228M0*#	1200	35 × 30	100	130	5.24	3.92	1.94	B43508C2128M0*#
1500     35 × 35     75     110     6.07     4.54     2.25     B43508B2158M0*#       1800     30 × 50     65     90     8.18     6.12     3.02     B43508A2188M0*#       1800     35 × 40     65     90     6.86     5.13     2.54     B43508B2188M0*#       2200     35 × 45     55     75     7.80     5.84     2.89     B43508A2228M0*#	1500	30 × 45	75	110	7.28	5.44	2.69	B43508A2158M0*#
1800 35 × 40 65 90 6.86 5.13 2.54 B43508B2188M0*# 2200 35 × 45 55 75 7.80 5.84 2.89 B43508A2228M0*#	1500	35 × 35	75	110	6.07	4.54	2.25	B43508B2158M0*#
1800 35 × 40 65 90 6.86 5.13 2.54 B43508B2188M0*# 2200 35 × 45 55 75 7.80 5.84 2.89 B43508A2228M0*#		30 × 50		90	8.18	6.12	3.02	B43508A2188M0*#
2200 35 × 45 55 75 7.80 5.84 2.89 B43508A2228M0*#				90			2.54	
							_	
2/00   35 × 35   45   60   9.07   6.76   3.36   B43508A2278M0"#	2700	35 × 55	45	60	9.07	6.78	3.36	B43508A2278M0*#

#### Composition of ordering code

\* = Insulation feature

0 = PVC insulation

6 = PET insulation

8 = PVC insulation with additional PET insulation cap on terminal side

# = Terminal style

0 = snap-in standard terminals (6.3 mm)

2 = snap-in 3 terminals (4.5 mm)

<sup>1) 120-</sup>Hz conversion factor of ripple current:  $I_{AC}$  (120 Hz) = 1.03  $\cdot$   $I_{AC}$  (100 Hz)





#### Ultra compact - 105 °C

## Technical data and ordering codes

	Case	ECD	7	11	T .	1 2)	Ordering code
C <sub>R</sub>		ESR <sub>typ</sub>	Z <sub>max</sub>	I <sub>AC,max</sub>	I <sub>AC,max</sub>	I <sub>AC,R</sub> 2)	
100 Hz	dimensions	100 Hz	10 kHz	100 Hz	100 Hz	100 Hz	(composition see
20 °C	d×I	20 °C	20 °C	60 °C	85 °C	105 °C	below)
μF	mm	m $Ω$	mΩ	Α	Α	Α	
$V_{R} = 250$	V DC						
220	22 × 25	530	710	2.48	1.85	0.91	B43508E2227M0*#
270	22 × 30	430	580	2.86	2.14	1.06	B43508E2277M0*#
330	$22 \times 30$	350	480	3.16	2.37	1.17	B43508E2337M0*#
330	$25 \times 25$	350	480	3.11	2.32	1.15	B43508F2337M0*#
390	$22 \times 35$	300	400	3.56	2.66	1.32	B43508E2397M0*#
390	$25 \times 30$	300	400	3.52	2.63	1.30	B43508F2397M0*#
470	22 × 40	250	340	4.03	3.02	1.49	B43508E2477M0*#
470	$25 \times 30$	250	340	3.86	2.89	1.43	B43508F2477M0*#
470	30 × 25	250	340	3.48	2.60	1.29	B43508G2477M0*#
560	22 × 45	210	280	4.52	3.38	1.67	B43508E2567M0*#
560	$25 \times 35$	210	280	4.37	3.27	1.62	B43508F2567M0*#
560	$30 \times 30$	210	280	3.96	2.96	1.46	B43508G2567M0*#
680	$22 \times 50$	170	230	5.11	3.82	1.89	B43508E2687M0*#
680	$25 \times 40$	170	230	4.97	3.72	1.84	B43508F2687M0*#
680	$30 \times 30$	170	230	4.37	3.27	1.61	B43508G2687M0*#
680	$35 \times 25$	170	230	3.66	2.74	1.35	B43508H2687M0*#
820	$25 \times 45$	140	200	5.61	4.20	2.07	B43508E2827M0*#
820	$30 \times 35$	140	200	4.97	3.72	1.84	B43508F2827M0*#
820	$35 \times 30$	140	200	4.46	3.33	1.65	B43508G2827M0*#
1000	$25 \times 55$	120	160	6.49	4.86	2.40	B43508E2108M0*#
1000	30 × 40	120	160	6.03	4.51	2.23	B43508F2108M0*#
1000	$35 \times 30$	120	160	4.92	3.68	1.82	B43508G2108M0*#
1200	$30 \times 45$	100	130	6.79	5.08	2.51	B43508E2128M0*#
1200	$35 \times 35$	100	130	5.59	4.18	2.07	B43508F2128M0*#
1500	$30 \times 55$	75	110	7.96	5.96	2.95	B43508E2158M0*#
1500	$35 \times 40$	75	110	6.44	4.82	2.38	B43508F2158M0*#
1800	$35 \times 50$	65	90	7.44	5.57	2.75	B43508E2188M0*#
2200	35 × 55	55	75	8.42	6.30	3.12	B43508E2228M0*#

#### Composition of ordering code

\* = Insulation feature

0 = PVC insulation

6 = PET insulation

8 = PVC insulation with additional PET insulation cap on terminal side

# = Terminal style

0 = snap-in standard terminals (6.3 mm)

2 = snap-in 3 terminals (4.5 mm)

<sup>2) 120-</sup>Hz conversion factor of ripple current:  $I_{AC}$  (120 Hz) = 1.03  $\cdot$   $I_{AC}$  (100 Hz)



#### Ultra compact - 105 °C



## Technical data and ordering codes

	10	1=05	-	Ι.	Ι.		
$C_R$	Case	$ESR_{typ}$	$Z_{max}$	I <sub>AC,max</sub>	I <sub>AC,max</sub>	I <sub>AC,R</sub> 3)	Ordering code
100 Hz	dimensions	100 Hz	10 kHz	100 Hz	100 Hz	100 Hz	(composition see
20 °C	d×I	20 °C	20 °C	60 °C	85 °C	105 °C	below)
μF	mm	mΩ	mΩ	Α	Α	Α	
$V_{R} = 400$	V DC						
100	22 × 25	1230	1730	1.63	1.22	0.60	B43508A9107M0*#
120	22 × 30	1020	1440	1.87	1.39	0.69	B43508A9127M0*#
150	$22 \times 30$	820	1150	2.09	1.56	0.77	B43508A9157M0*#
150	$25 \times 25$	820	1150	2.09	1.56	0.77	B43508B9157M0*#
180	$22 \times 35$	680	960	2.37	1.77	0.87	B43508A9187M0*#
180	$25 \times 30$	680	960	2.39	1.79	0.88	B43508B9187M0*#
220	22 × 40	560	790	2.70	2.02	1.00	B43508A9227M0*#
220	$25 \times 35$	560	790	2.74	2.05	1.01	B43508B9227M0*#
220	30 × 25	560	790	2.65	1.98	0.98	B43508C9227M0*#
270	22 × 50	460	640	3.15	2.35	1.16	B43508A9277M0*#
270	$25 \times 40$	460	640	3.13	2.34	1.16	B43508B9277M0*#
270	30 × 30	460	640	3.06	2.29	1.13	B43508C9277M0*#
330	$25 \times 45$	370	530	3.56	2.66	1.31	B43508A9337M0*#
330	30 × 35	370	530	3.50	2.62	1.29	B43508B9337M0*#
330	35 × 25	370	530	3.20	2.39	1.18	B43508C9337M0*#
390	25 × 50	320	450	3.96	2.96	1.46	B43508A9397M0*#
390	30 × 35	320	450	3.81	2.85	1.41	B43508B9397M0*#
390	$35 \times 30$	320	450	3.86	2.88	1.43	B43508C9397M0*#
470	30 × 40	260	370	4.59	3.44	1.70	B43508A9477M0*#
470	$35 \times 35$	260	370	4.39	3.28	1.62	B43508B9477M0*#
560	30 × 50	220	310	5.29	3.95	1.96	B43508A9567M0*#
560	35 × 40	220	310	4.94	3.70	1.83	B43508B9567M0*#
680	30 × 55	180	260	5.96	4.46	2.20	B43508A9687M0*#
680	35 × 45	180	260	5.60	4.19	2.07	B43508B9687M0*#
820	35 × 50	150	210	6.31	4.72	2.33	B43508A9827M0*#
1000	35 × 55	120	180	7.13	5.33	2.64	B43508A9108M0*#

#### Composition of ordering code

\* = Insulation feature

0 = PVC insulation

6 = PET insulation

8 = PVC insulation with additional PET insulation cap on terminal side

# = Terminal style

0 = snap-in standard terminals (6.3 mm)

2 = snap-in 3 terminals (4.5 mm)

<sup>3) 120-</sup>Hz conversion factor of ripple current:  $I_{AC}$  (120 Hz) = 1.03  $\cdot$   $I_{AC}$  (100 Hz)





#### Ultra compact - 105 °C

#### Technical data and ordering codes

C <sub>R</sub>	Case	ESR <sub>typ</sub>	Z <sub>max</sub>	I <sub>AC,max</sub>	I <sub>AC,max</sub>	I <sub>AC,R</sub> 4)	Ordering code
100 Hz	dimensions	100 Hz	10 kHz	100 Hz	100 Hz	100 Hz	(composition see
20 °C	$d \times I$	20 °C	20 °C	60 °C	85 °C	105 °C	below)
μF	mm	mΩ	mΩ	Α	Α	Α	,
V <sub>B</sub> = 450 V DC							
82	22 × 25	1500	2100	1.58	1.18	0.58	B43508A5826M0*#
100	22 × 30	1230	1730	1.82	1.36	0.67	B43508A5107M0*#
100	25 × 25	1230	1730	1.82	1.36	0.67	B43508B5107M0*#
120	22 × 35	1020	1440	2.07	1.54	0.76	B43508A5127M0*#
120	$25 \times 30$	1020	1440	2.08	1.55	0.77	B43508B5127M0*#
150	22 × 40	820	1150	2.38	1.78	0.88	B43508A5157M0*#
150	25 × 30	820	1150	2.33	1.74	0.86	B43508B5157M0*#
150	30 × 25	820	1150	2.39	1.79	0.88	B43508C5157M0*#
180	22 × 45	680	960	2.68	2.01	0.99	B43508A5187M0*#
180	$25 \times 35$	680	960	2.64	1.97	0.97	B43508B5187M0*#
180	30 × 30	680	960	2.73	2.04	1.01	B43508C5187M0*#
220	22 × 50	560	790	3.04	2.27	1.12	B43508A5227M0*#
220	$25 \times 40$	560	790	3.01	2.25	1.11	B43508B5227M0*#
220	30 × 30	560	790	3.02	2.26	1.11	B43508C5227M0*#
220	35 × 25	560	790	2.89	2.16	1.07	B43508D5227M0*#
270	$25 \times 50$	460	640	3.51	2.63	1.30	B43508A5277M0*#
270	$30 \times 35$	460	640	3.47	2.59	1.28	B43508B5277M0*#
270	$35 \times 30$	460	640	3.55	2.65	1.31	B43508C5277M0*#
330	$25 \times 55$	370	530	3.97	2.97	1.47	B43508A5337M0*#
330	30 × 40	370	530	4.21	3.15	1.56	B43508B5337M0*#
330	$35 \times 35$	370	530	4.06	3.04	1.50	B43508C5337M0*#
390	$30 \times 45$	320	450	4.71	3.52	1.74	B43508A5397M0*#
390	$35 \times 35$	320	450	4.42	3.30	1.63	B43508B5397M0*#
470	$30 \times 55$	260	370	5.42	4.05	2.00	B43508A5477M0*#
470	35 × 40	260	370	5.00	3.74	1.85	B43508B5477M0*#
560	35 × 45	220	310	5.62	4.20	2.08	B43508A5567M0*#
680	35 × 55	180	260	6.50	4.86	2.40	B43508A5687M0*#

## Composition of ordering code

\* = Insulation feature

0 = PVC insulation

6 = PET insulation

8 = PVC insulation with additional PET insulation cap on terminal side

# = Terminal style

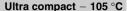
0 = snap-in standard terminals (6.3 mm)

2 = snap-in 3 terminals (4.5 mm)

<sup>4) 120-</sup>Hz conversion factor of ripple current:  $I_{AC}$  (120 Hz) = 1.03  $\cdot$   $I_{AC}$  (100 Hz)

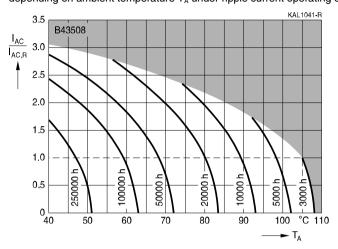




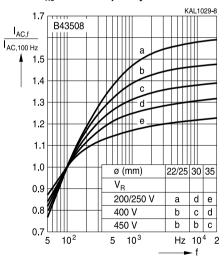




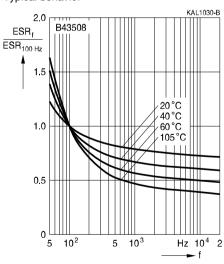
**Useful life**<sup>1)</sup> depending on ambient temperature T<sub>A</sub> under ripple current operating conditions



## Frequency factor of permissible ripple current $I_{AC}$ versus frequency f



# Frequency characteristics of ESR Typical behavior



<sup>1)</sup> Refer to chapter "General technical information, 5 Useful life" on how to interpret useful life.

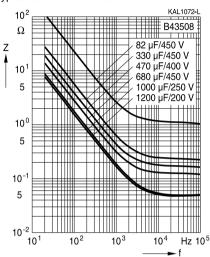




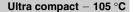
#### Ultra compact - 105 °C

## Impedance Z versus frequency f

Typical behavior at 20 °C









#### Cautions and warnings

#### Personal safety

The electrolytes used by EPCOS have been optimized both with a view to the intended application and with regard to health and environmental compatibility. They do not contain any solvents that are detrimental to health, e.g. dimethyl formamide (DMF) or dimethyl acetamide (DMAC).

Furthermore, some of the high-voltage electrolytes used by EPCOS are self-extinguishing.

As far as possible, EPCOS does not use any dangerous chemicals or compounds to produce operating electrolytes. However, in exceptional cases, such materials must be used in order to achieve specific physical and electrical properties because no alternative materials are currently known. However, the amount of dangerous materials used in our products is limited to an absolute minimum.

Materials and chemicals used in EPCOS aluminum electrolytic capacitors are continuously adapted in compliance with the EPCOS Corporate Environmental Policy and the latest EU regulations and guidelines such as RoHS, REACH/SVHC, GADSL, and ELV.

MDS (Material Data Sheets) are available on the EPCOS website for all types listed in the data book. MDS for customer specific capacitors are available upon request.

MSDS (Material Safety Data Sheets) are available for all of our electrolytes upon request.

Nevertheless, the following rules should be observed when handling aluminum electrolytic capacitors: No electrolyte should come into contact with eyes or skin. If electrolyte does come into contact with the skin, wash the affected areas immediately with running water. If the eyes are affected, rinse them for 10 minutes with plenty of water. If symptoms persist, seek medical treatment. Avoid inhaling electrolyte vapor or mists. Workplaces and other affected areas should be well ventilated. Clothing that has been contaminated by electrolyte must be changed and rinsed in water.





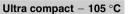
## Ultra compact - 105 °C

## **Product safety**

The table below summarizes the safety instructions that must be observed without fail. A detailed description can be found in the relevant sections of chapter "General technical information".

Topic	Safety information	Reference chapter "General technical information"
Polarity	Make sure that polar capacitors are connected with the right polarity.	1 "Basic construction of aluminum electrolytic capacitors"
Reverse voltage	Voltages polarity classes should be prevented by connecting a diode.	3.1.6 "Reverse voltage"
Mounting position of screw-terminal capacitors	Do not mount the capacitor with the terminals (safety vent) upside down.	11.1. "Mounting positions of capacitors with screw terminals"
Robustness of terminals	The following maximum tightening torques must not be exceeded when connecting screw terminals: M5: 2.5 Nm M6: 4.0 Nm	11.3 "Mounting torques"
Mounting of single-ended capacitors	The internal structure of single-ended capacitors might be damaged if excessive force is applied to the lead wires.  Avoid any compressive, tensile or flexural stress.  Do not move the capacitor after soldering to PC board.  Do not pick up the PC board by the soldered capacitor.  Do not insert the capacitor on the PC board with a hole space different to the lead space specified.	11.4 "Mounting considerations for single-ended capacitors"
Soldering	Do not exceed the specified time or temperature limits during soldering.	11.5 "Soldering"
Soldering, cleaning agents	Do not allow halogenated hydrocarbons to come into contact with aluminum electrolytic capacitors.	11.6 "Cleaning agents"
Upper category temperature	Do not exceed the upper category temperature.	7.2 "Maximum permissible operating temperature"
Passive flammability	Avoid external energy, such as fire or electricity.	8.1 "Passive flammability"







on"
on"
on"
:y"
3
rs with
5 With
_
1





## Ultra compact - 105 °C

## Symbols and terms

Symbol	English	German	
С	Capacitance	Kapazität	
$C_R$	Rated capacitance	Nennkapazität	
Cs	Series capacitance	Serienkapazität	
$C_{S,T}$	Series capacitance at temperature T	Serienkapazität bei Temperatur T	
$C_{f}$	Capacitance at frequency f	Kapazität bei Frequenz f	
d	Case diameter, nominal dimension	Gehäusedurchmesser, Nennmaß	
$d_{\text{max}}$	Maximum case diameter	Maximaler Gehäusedurchmesser	
ESL	Self-inductance	Eigeninduktivität	
ESR	Equivalent series resistance	Ersatzserienwiderstand	
ESR <sub>f</sub>	Equivalent series resistance at frequency f	Ersatzserienwiderstand bei Frequenz f	
ESR <sub>T</sub>	Equivalent series resistance at temperature T	Ersatzserienwiderstand bei Temperatur T	
f	Frequency	Frequenz	
1	Current	Strom	
$I_{AC}$	Alternating current (ripple current)	Wechselstrom	
$I_{AC,rms}$	Root-mean-square value of alternating current	Wechselstrom, Effektivwert	
$I_{AC,f}$	Ripple current at frequency f	Wechselstrom bei Frequenz f	
$I_{AC,max}$	Maximum permissible ripple current	Maximal zulässiger Wechselstrom	
$I_{AC,R}$	Rated ripple current	Nennwechselstrom	
I <sub>AC,R</sub> (B)	Rated ripple current for base cooling	Nennwechselstromstrom für Bodenkühlung	
l <sub>leak</sub>	Leakage current	Reststrom	
$I_{leak,op}$	Operating leakage current	Betriebsreststrom	
I	Case length, nominal dimension	Gehäuselänge, Nennmaß	
I <sub>max</sub>	Maximum case length (without terminals and mounting stud)	Maximale Gehäuselänge (ohne Anschlüsse und Gewindebolzen)	
R	Resistance	Widerstand	
$R_{ins}$	Insulation resistance	Isolationswiderstand	
R <sub>symm</sub>	Balancing resistance	Symmetrierwiderstand	
Τ	Temperature	Temperatur	
$\DeltaT$	Temperature difference	Temperaturdifferenz	
$T_A$	Ambient temperature	Umgebungstemperatur	
T <sub>C</sub>	Case temperature	Gehäusetemperatur	
T <sub>B</sub>	Capacitor base temperature	Temperatur des Becherbodens	
t	Time	Zeit	
$\Delta t$	Period	Zeitraum	
$t_b$	Service life (operating hours)	Brauchbarkeitsdauer (Betriebszeit)	





## Ultra compact - 105 °C



Symbol	English	German
V	Voltage	Spannung
$V_{F}$	Forming voltage	Formierspannung
$V_{op}$	Operating voltage	Betriebsspannung
$V_R$	Rated voltage, DC voltage	Nennspannung, Gleichspannung
$V_s$	Surge voltage	Spitzenspannung
X <sub>c</sub>	Capacitive reactance	Kapazitiver Blindwiderstand
$X_L$	Inductive reactance	Induktiver Blindwiderstand
Z	Impedance	Scheinwiderstand
$Z_T$	Impedance at temperature T	Scheinwiderstand bei Temperatur T
tan $\delta$	Dissipation factor	Verlustfaktor
λ	Failure rate	Ausfallrate
$\epsilon_{\scriptscriptstyle 0}$	Absolute permittivity	Elektrische Feldkonstante
$\epsilon_{r}$	Relative permittivity	Dielektrizitätszahl
ω	Angular velocity; $2 \cdot \pi \cdot f$	Kreisfrequenz; $2 \cdot \pi \cdot f$

#### Note

All dimensions are given in mm.



#### Important notes

The following applies to all products named in this publication:

- 1. Some parts of this publication contain statements about the suitability of our products for certain areas of application. These statements are based on our knowledge of typical requirements that are often placed on our products in the areas of application concerned. We nevertheless expressly point out that such statements cannot be regarded as binding statements about the suitability of our products for a particular customer application. As a rule, EPCOS is either unfamiliar with individual customer applications or less familiar with them than the customers themselves. For these reasons, it is always ultimately incumbent on the customer to check and decide whether an EPCOS product with the properties described in the product specification is suitable for use in a particular customer application.
- 2. We also point out that in individual cases, a malfunction of electronic components or failure before the end of their usual service life cannot be completely ruled out in the current state of the art, even if they are operated as specified. In customer applications requiring a very high level of operational safety and especially in customer applications in which the malfunction or failure of an electronic component could endanger human life or health (e.g. in accident prevention or lifesaving systems), it must therefore be ensured by means of suitable design of the customer application or other action taken by the customer (e.g. installation of protective circuitry or redundancy) that no injury or damage is sustained by third parties in the event of malfunction or failure of an electronic component.
- 3. The warnings, cautions and product-specific notes must be observed.
- 4. In order to satisfy certain technical requirements, some of the products described in this publication may contain substances subject to restrictions in certain jurisdictions (e.g. because they are classed as hazardous). Useful information on this will be found in our Material Data Sheets on the Internet (www.epcos.com/material). Should you have any more detailed questions, please contact our sales offices.
- 5. We constantly strive to improve our products. Consequently, the products described in this publication may change from time to time. The same is true of the corresponding product specifications. Please check therefore to what extent product descriptions and specifications contained in this publication are still applicable before or when you place an order. We also reserve the right to discontinue production and delivery of products. Consequently, we cannot guarantee that all products named in this publication will always be available. The aforementioned does not apply in the case of individual agreements deviating from the foregoing for customer-specific products.
- Unless otherwise agreed in individual contracts, all orders are subject to the current version of the "General Terms of Delivery for Products and Services in the Electrical Industry" published by the German Electrical and Electronics Industry Association (ZVEI).
- 7. The trade names EPCOS, BAOKE, Alu-X, CeraDiode, CeraLink, CeraPlas, CSMP, CSSP, CTVS, DeltaCap, DigiSiMic, DSSP, FilterCap, FormFit, MiniBlue, MiniCell, MKD, MKK, MLSC, MotorCap, PCC, PhaseCap, PhaseCube, PhaseMod, PhiCap, SIFERRIT, SIFI, SIKOREL, SilverCap, SIMDAD, SiMic, SIMID, SineFormer, SIOV, SIP5D, SIP5K, ThermoFuse, WindCap are trademarks registered or pending in Europe and in other countries. Further information will be found on the Internet at www.epcos.com/trademarks.