

SUBMINIATURE SOLID STATE LAMP

P/N: KM2520EF/4SGD

SUPER BRIGHT GREEN

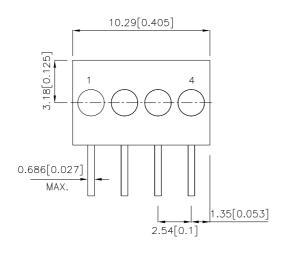
Features

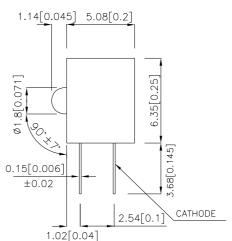
- •BLACK CASE ENHANCES CONTRAST.
- •VIBRATION AND SHOCK RESISTANT.
- •AVAILABLE WITH A VARITY OF LEDs.
- •UL RATING: 94V-0.
- •HOUSING MATERIAL: TYPE 66 NYLON.
- •RoHS COMPLIANT.

Description

The Super Bright Green source color devices are made with Gallium Phosphide Green Light Emitting Diode.

Package Dimensions





Notes:

- 1. All dimensions are in millimeters (inches).
- 2. Tolerance is $\pm 0.25(0.01")$ unless otherwise noted.
- 3. Lead spacing is measured where the leads emerge from the package.
- 4. Specifications are subject to change without notice.

SPEC NO: DSAA5001 REV NO: V.6 DATE: NOV/12/2005 PAGE: 1 OF 3

DRAWN: Y.L.LI

CHECKED: Allen Liu

APPROVED: J. Lu

Kingbright

Selection Guide

Part No.	Dice	Lens Type	Iv (mcd) @ 20mA		Viewing Angle
			Min.	Тур.	201/2
KM2520EF/4SGD	SUPER BRIGHT GREEN (GaP)	GREEN DIFFUSED	2.6	10	40°

Note:

Electrical / Optical Characteristics at Ta=25°C

Symbol	Parameter	Device	Тур.	Max.	Units	Test Conditions
λpeak	Peak Wavelength	Super Bright Green	565		nm	IF=20mA
λD	Dominant Wavelength	Super Bright Green	568		nm	IF=20mA
Δλ1/2	Spectral Line Half-width	Super Bright Green	30		nm	IF=20mA
С	Capacitance	Super Bright Green	15		pF	VF=0V;f=1MHz
VF	Forward Voltage	Super Bright Green	2.2	2.5	V	IF=20mA
lr	Reverse Current	Super Bright Green		10	uA	VR = 5V

Absolute Maximum Ratings at Ta=25°C

Parameter	Super Bright Green	Units		
Power dissipation	105	mW		
DC Forward Current	25	mA		
Peak Forward Current [1]	140	mA		
Reverse Voltage	5	V		
Operating/Storage Temperature	-40°C To +85°C			
Lead Solder Temperature [2]	d Solder Temperature [2] 260°C For 3 Seconds			
ead Solder Temperature [3] 260°C For 5 Seconds				

Notes

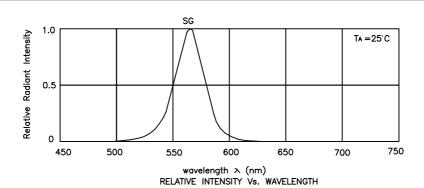
- 1. 1/10 Duty Cycle, 0.1ms Pulse Width.
- 2. 2mm below package base.
- 3. 5mm below package base.

SPEC NO: DSAA5001 REV NO: V.6 DATE: NOV/12/2005 PAGE: 2 OF 3

APPROVED: J. Lu CHECKED: Allen Liu DRAWN: Y.L.LI

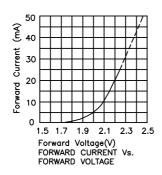
 $^{1. \}theta 1/2$ is the angle from optical centerline where the luminous intensity is 1/2 the optical centerline value.

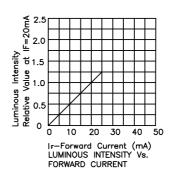
Kingbright

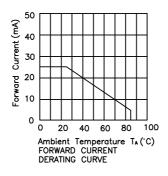


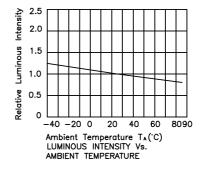
Super Bright Green

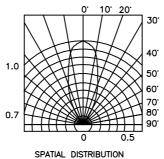
KM2520EF/4SGD











Remarks

If special sorting is required (e.g. binning based on forward voltage, Luminous intensity/ luminous flux, or wavelength), the typical accuracy of the sorting process is as follows:

- 1. Wavelength: +/-1nm
- 2. Luminous intensity/ luminous flux: +/-15%
- 3. Forward Voltage: +/-0.1V

Note: Accuracy may depend on the sorting parameters.

SPEC NO: DSAA5001 REV NO: V.6 DATE: NOV/12/2005 PAGE: 3 OF 3
APPROVED: J. Lu CHECKED: Allen Liu DRAWN: Y.L.LI