

T-1 (3mm) TRI-LEVEL LED INDICATOR

Part Number: L-934SA/3ID HIGH EFFICIENCY RED

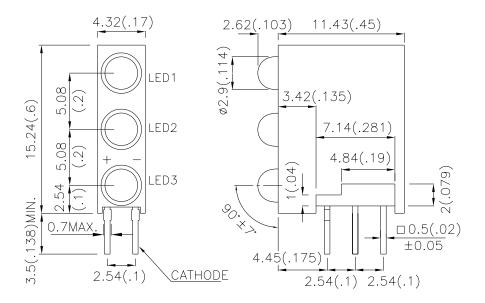
Features

- •PRE-TRIMMED LEADS FOR PC MOUNTING.
- •I.C. COMPATIBLE.
- •BLACK CASE ENHANCES CONTRAST RATIO.
- •WIDE VIEWING ANGLE.
- •HIGH RELIABILITY LIFE MEASURED IN YEARS.
- •UL RATING: 94V-0.
- •HOUSING MATERIAL: TYPE 66 NYLON.
- •Rohs Compliant.

Description

The High Efficiency Red source color devices are made with Gallium Arsenide Phosphide on Gallium Phosphide Orange Light Emitting Diode.

Package Dimensions



Notes:

- All dimensions are in millimeters (inches).
- 2. Tolerance is $\pm 0.25(0.01")$ unless otherwise noted.
- 3. Lead spacing is measured where the leads emerge from the package.
- 4. Specifications are subject to change without notice.





SPEC NO: DSAC5805 REV NO: V.3 DATE: APR/03/2007 PAGE: 1 OF 3
APPROVED: WYNEC CHECKED: Allen Liu DRAWN: S.J.LIU

Kingbright

Selection Guide

Part No.	Dice	Dice Lens Type		lv (mcd) [2] @ 10mA	
			Min.	Тур.	2 θ 1/2
L-934SA/3ID	HIGH EFFICIENCY RED (GaAsP/GaP)	RED DIFFUSED	8	20	60°

Notes

- 1. θ 1/2 is the angle from optical centerline where the luminous intensity is 1/2 the optical centerline value.
- 2. Luminous intensity/ luminous Flux: +/-15%.

Electrical / Optical Characteristics at Ta=25°C

Symbol	Parameter	Device	Тур.	Max.	Units	Test Conditions
λpeak	Peak Wavelength	High Efficiency Red	627		nm	IF=20mA
λD [1]	Dominant Wavelength	High Efficiency Red	625		nm	IF=20mA
Δλ1/2	Spectral Line Half-width	High Efficiency Red	45		nm	IF=20mA
С	Capacitance	High Efficiency Red	15		pF	VF=0V;f=1MHz
VF [2]	Forward Voltage	High Efficiency Red	2.0	2.5	V	IF=20mA
IR	Reverse Current	High Efficiency Red		10	uA	VR = 5V

Notes:

- 1.Wavelength: +/-1nm.
- 2. Forward Voltage: +/-0.1V.

Absolute Maximum Ratings at Ta=25°C

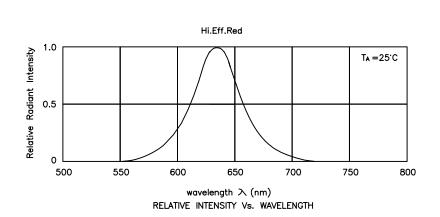
Parameter	High Efficiency Red			
Power dissipation	75	mW		
DC Forward Current	30	mA		
Peak Forward Current [1]	160	mA		
Reverse Voltage	5	V		
Operating/Storage Temperature	-40°C To +85°C			
Lead Solder Temperature [2] 260°C For 3 Seconds				
Lead Solder Temperature [3]	older Temperature [3] 260°C For 5 Seconds			

Notes:

- 1. 1/10 Duty Cycle, 0.1ms Pulse Width.
- 2. 2mm below package base.
- 3. 5mm below package base.

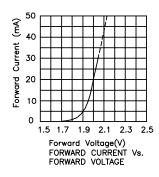
SPEC NO: DSAC5805 REV NO: V.3 DATE: APR/03/2007 PAGE: 2 OF 3
APPROVED: WYNEC CHECKED: Allen Liu DRAWN: S.J.LIU

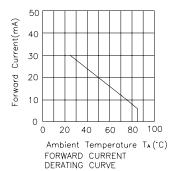
Kingbright

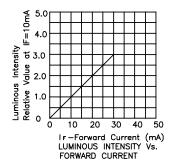


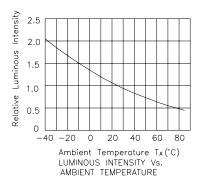
High Efficiency Red

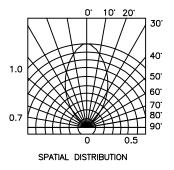
L-934SA/3ID











SPEC NO: DSAC5805 REV NO: V.3 DATE: APR/03/2007 PAGE: 3 OF 3
APPROVED: WYNEC CHECKED: Allen Liu DRAWN: S.J.LIU