CUSTOMER: .

DATE :

REV : REV. 0.0 .

# SPECIFICATIONS FOR APPROVAL



# Top View Type White SMD LED

MODEL NAME: LEHWH51W90MH3A00





APPROVAL	REMARK	APPENDIX

DESIGNED	CHECKED	APPROVED
2015.01.12	2015.01.12	2015.01.12
W.B.Lee	W.J.Son	S.H.Lee
All D	hore in	1



### **TABLE OF CONTENTS**

1. Features	 2
2. Outline Dimensions	 2
3. Applications	 3
4. Absolute Maximum Ratings	 3
5. Electro-Optical Characteristics	 3~4
6. Bin Structures	 4~5
7. Typical Characteristic Curves	 6~7
8. Reliability Test Items and Conditions	 8
9. Packing and Labeling of Products	 9~12
10. Cautions on Use	 13~17
11 Disclaimers	 17

### 1. Features

- Lighting Color: White

- Lead Frame Type LED Package: 5.2 x 5.0 x 1.0 (L x W x H) [Unit: mm]

- Viewing Angle: 120°

- Chip Material : InGaN

- Soldering Methods : Reflow soldering

- Taping: 12 mm conductive black carrier tape and antistatic clear cover tape

2,000 pcs/reel, Φ203 mm reel

### 2. Outline Dimensions

[ Unit: mm] 1.00 3.14 0.52 2.40 Cathode Mark (1) 0.85 Recommendable soldering pattern (For reflow soldering) 3,54 Anode Cathode 3,90 Pad Configuration 1 Anode Pad 2 Cathode Pad 0,65

Tolerances unless otherwise mentioned are  $\pm$  0.10 mm

### 3. Applications

- Interior and Exterior Illumination

### 4. Absolute Maximum Ratings

( Ta=25°C)

Item	Symbol	Rating	Unit	
Forward Current	lf	50	mA	
Pulse Forward Current *1)	lfp	60	mA	
Operating Temperature	Topr	-40 ~ +85	${\mathbb C}$	
Storage Temperature	Tstg	-40 ~ +100	င	
Junction Temperature	Tj	125	င	
Soldering Temperature	JEDEC-J-STD-020D			
ESD Classification	Class 2 (JESD22-A114)			

<sup>\*1)</sup> Pulse width ≤ 5ms and duty cycle ≤ 50%

### 5. Electro - Optical Characteristics

( Ta=25 °C)

Item	Symbol	Condition	Min.	Тур.	Max.	Unit
Forward Voltage	Vf	If = 42mA	29.5	-	35.5	V
Luminous Flux	Фv	If = 42mA	100	120	-	lm
Color Coordinate	Cx / Cy	If = 42mA		fer to '6. Structure:		-
Viewing Angle	2Θ1/2	If = 42mA	-	120	-	deg
Color Rendering Index (CRI)	Ra	If = 42mA	90	-	-	-
Thermal Resistance, Junction to Solder Point	Rth j-s	If = 42mA	-	14	-	°C/W
Typical Temperature Coefficient of Forward Voltage*1)	ΔVf / ΔTj	If = 42mA		-28		mV/° C

<sup>\*1)</sup> Measured at Ta between 25 °C and 85 °C.

<sup>\*</sup> Although all LEDs are tested by LG Innotek equipment, some values may vary slightly depending on the conditions of the test equipment.



<sup>\*</sup> Operating the LED beyond the listed maximum ratings may affect device reliability and cause permanent damage. These or any other conditions beyond those indicated under recommended operating conditions are not implied. The exposure to the absolute maximum rated conditions may affect device reliability.

<sup>\*</sup> The LEDs are not designed to be driven in reverse bias.

<sup>\*</sup> These values are measured by the LG Innotek optical spectrum analyzer within the following tolerances. Luminous Flux ( $\Phi v$ ):  $\pm 7\%$ , Forward Voltage (Vf):  $\pm 0.5V$ , Color Value:  $\pm 0.005$ , CRI Value:  $\pm 2$ ,

### 5. Electro - Optical Characteristics

( Ta=25°C)

If (mA)	Vf (V)	Power (W)	Φv (lm)	lm/W
10	28.5	0.29	30.3	106
20	29.9	0.60	59.7	99
30	30.9	0.93	87.9	94
40	31.8	1.27	114.7	90
42	32.0	1.34	120.0	89
50	32.6	1.63	140.8	86

### 6. Bin Structure

#### Forward Voltage Bins(@42mA)

Bin	Vf (V)		
Biii	Min.	Max.	
Α	29.5	31.5	
В	31.5	33.5	
С	33.5	35.5	

### ■ Luminous Flux Bin(@42mA)

Bin	Φv (lm)		
DIII	Min.	Max.	
W	100	-	

#### CRI Bin(@42mA)

Bin	С	RI
Bin	Min.	Max.
90	90	-

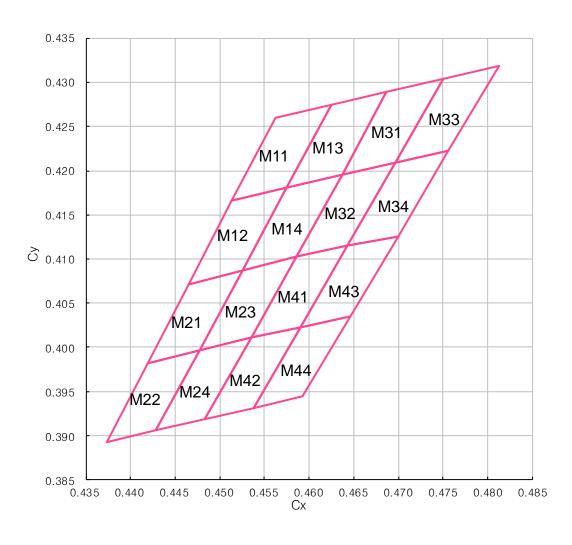
### Color Bins (@42mA)

M11			,		_	_
M11         0.4625         0.4275         M31         0.4750         0.4304           0.4575         0.4181         0.4697         0.4209           0.4513         0.4166         0.4637         0.4196           0.4575         0.4181         0.4637         0.4196           0.4575         0.4181         0.4697         0.4209           0.4465         0.4071         0.4697         0.4209           0.4625         0.4071         0.4586         0.4103           M13         0.4625         0.4275         0.4750         0.4304           0.4637         0.4181         0.4750         0.4304           0.4637         0.4196         0.4750         0.4304           0.4637         0.4196         0.4750         0.4304           0.4575         0.4181         0.4697         0.4209           0.4575         0.4181         0.4697         0.4209           0.4575         0.4181         0.4697         0.4209           0.4575         0.4181         0.4697         0.4209           0.4525         0.4087         0.4756         0.4223           0.4525         0.4087         0.4586         0.4103           0.441	Bin	Сх	Су	Bin	Сх	Су
M11         0.4575         0.4181         M31         0.4697         0.4209           0.4513         0.4166         0.4637         0.4196           0.4513         0.4166         0.4637         0.4196           0.4575         0.4181         0.4697         0.4209           0.4525         0.4087         0.4697         0.4209           0.4465         0.4071         0.4586         0.4103           0.4625         0.4275         0.4750         0.4304           0.4687         0.4289         0.4750         0.4304           0.4637         0.4196         0.4750         0.4304           0.4575         0.4181         0.4697         0.4209           0.4575         0.4181         0.4697         0.4209           0.4575         0.4181         0.4697         0.4209           0.4575         0.4181         0.4697         0.4209           0.4586         0.4103         0.4756         0.4223           0.4525         0.4087         0.4756         0.4223           0.4465         0.4071         0.4586         0.4103           0.4477         0.3996         0.4590         0.4590         0.4023           0.		0.4562	0.4260		0.4687	0.4289
0.4575         0.4181         0.4697         0.4209           0.4513         0.4166         0.4637         0.4196           0.4513         0.4166         0.4637         0.4196           0.4575         0.4181         0.4697         0.4209           0.4525         0.4087         0.4643         0.4115           0.4665         0.4071         0.4586         0.4103           0.4687         0.4289         0.4750         0.4304           0.4637         0.4196         0.4750         0.4304           0.4575         0.4181         0.4697         0.4209           0.4575         0.4181         0.4697         0.4209           0.4575         0.4181         0.4697         0.4209           0.4575         0.4181         0.4697         0.4209           0.4575         0.4181         0.4697         0.4209           0.4586         0.4103         0.4756         0.4223           0.4525         0.4087         0.4643         0.4115           0.4465         0.4071         0.4586         0.4103           0.4477         0.3996         0.4535         0.4011           0.4419         0.3982         0.4535	N/11	0.4625	0.4275	1/12/1	0.4750	0.4304
M12         0.4513         0.4166         0.4637         0.4196           0.4575         0.4181         0.4697         0.4209           0.4525         0.4087         0.4697         0.4209           0.4625         0.4071         0.4586         0.4103           M13         0.4687         0.4289         0.4750         0.4304           0.4637         0.4196         0.4750         0.4304           0.4575         0.4196         0.4756         0.4223           0.4575         0.4181         0.4697         0.4209           0.4575         0.4181         0.4697         0.4209           0.4575         0.4181         0.4697         0.4209           0.4575         0.4181         0.4697         0.4209           0.4575         0.4181         0.4697         0.4209           0.4575         0.4181         0.4697         0.4209           0.4575         0.4181         0.4697         0.4209           0.4525         0.4087         0.4756         0.4223           0.4525         0.4087         0.4586         0.4103           0.4419         0.3982         0.4535         0.4011           0.4428         0.	IVIII	0.4575	0.4181	IVIST	0.4697	0.4209
M12         0.4575         0.4181         M32         0.4697         0.4209           0.4525         0.4087         0.4643         0.4115           0.4665         0.4071         0.4586         0.4103           0.4625         0.4275         0.4750         0.4304           0.4687         0.4289         0.4575         0.4813         0.4319           0.4637         0.4196         0.4575         0.4181         0.4697         0.4209           0.4575         0.4181         0.4697         0.4209           0.4575         0.4181         0.4697         0.4209           0.4575         0.4181         0.4697         0.4209           0.4575         0.4181         0.4697         0.4209           0.4575         0.4181         0.4697         0.4209           0.4575         0.4181         0.4697         0.4209           0.4586         0.4103         0.4756         0.4223           0.4525         0.4087         0.4586         0.4103           0.4477         0.3996         0.4590         0.4023           0.4419         0.3982         0.4535         0.4011           0.4525         0.4087         0.4590         <		0.4513	0.4166		0.4637	0.4196
M12         0.4525         0.4087         M32         0.4643         0.4115           0.4465         0.4071         0.4586         0.4103           0.4625         0.4275         0.4750         0.4304           0.4687         0.4289         0.4813         0.4319           0.4637         0.4196         0.4575         0.4181         0.4697         0.4209           0.4575         0.4181         0.4697         0.4209           0.4575         0.4181         0.4697         0.4209           0.4575         0.4181         0.4697         0.4209           0.4575         0.4181         0.4697         0.4209           0.4575         0.4181         0.4697         0.4209           0.4575         0.4181         0.4697         0.4209           0.4575         0.4181         0.4697         0.4209           0.4586         0.4103         0.4756         0.4223           0.4525         0.4087         0.4586         0.4103           0.4477         0.3996         0.4535         0.4011           M22         0.4477         0.3996         0.4535         0.4011           M23         0.4586         0.4103         0.4		0.4513	0.4166		0.4637	0.4196
0.4525         0.4087         0.4643         0.4115           0.4465         0.4071         0.4586         0.4103           0.4625         0.4275         0.4750         0.4304           0.4687         0.4289         0.4813         0.4319           0.4575         0.4181         0.4697         0.4209           0.4575         0.4181         0.4697         0.4209           0.4575         0.4181         0.4697         0.4209           0.4575         0.4181         0.4697         0.4209           0.4586         0.4103         0.4756         0.4223           0.4586         0.4103         0.4700         0.4126           0.4525         0.4087         0.4643         0.4115           0.4465         0.4071         0.4586         0.4103           0.4477         0.3996         0.4535         0.4011           M22         0.4419         0.3982         0.4535         0.4011           M23         0.4525         0.4087         0.4530         0.4023           0.4373         0.3893         0.4535         0.4011           M24         0.4525         0.4087         0.4538         0.3918           M23 </td <td>M12</td> <td>0.4575</td> <td>0.4181</td> <td>Maa</td> <td>0.4697</td> <td>0.4209</td>	M12	0.4575	0.4181	Maa	0.4697	0.4209
M13         0.4625         0.4275         0.4750         0.4304           0.4687         0.4289         0.4813         0.4319           0.4637         0.4196         0.4756         0.4223           0.4575         0.4181         0.4697         0.4209           0.4575         0.4181         0.4697         0.4209           0.4575         0.4181         0.4697         0.4209           0.4575         0.4181         0.4697         0.4209           0.4575         0.4181         0.4697         0.4209           0.4575         0.4181         0.4697         0.4209           0.4575         0.4181         0.4697         0.4209           0.4586         0.4103         0.4756         0.4223           0.4586         0.4403         0.4700         0.4126           0.4525         0.4087         0.4586         0.4103           0.4419         0.3982         0.4535         0.4011           M22         0.4477         0.3996         0.4536         0.4536         0.4011           M23         0.4586         0.4103         0.4536         0.4483         0.3918           M24         0.4586         0.4103         0.4	IVIIZ	0.4525	0.4087	IVIOZ	0.4643	0.4115
M13         0.4687         0.4289         M33         0.4813         0.4319           0.4637         0.4196         0.4756         0.4223           0.4575         0.4181         0.4697         0.4209           M14         0.4637         0.4196         0.4756         0.4223           0.4586         0.4103         0.4756         0.4223           0.4525         0.4087         0.4643         0.4700         0.4126           0.4465         0.4071         0.4586         0.4103           0.4525         0.4087         0.4586         0.4103           0.4477         0.3996         0.4590         0.4590         0.4023           0.4419         0.3982         0.4535         0.4011           0.4428         0.3996         0.4535         0.4011           0.4373         0.3893         0.4536         0.4923           0.4525         0.4087         0.4536         0.4103           0.4373         0.3893         0.4538         0.3918           M23         0.4586         0.4103         0.4643         0.4115           M24         0.4586         0.4103         0.4643         0.4115           0.4477         0.3996		0.4465	0.4071		0.4586	0.4103
M13         0.4637         0.4196         M33         0.4756         0.4223           0.4575         0.4181         0.4697         0.4209           0.4575         0.4181         0.4697         0.4209           0.4575         0.4181         0.4697         0.4209           0.4575         0.4196         0.4697         0.4209           0.4586         0.4103         0.4756         0.4223           0.4525         0.4087         0.4643         0.4115           0.4465         0.4071         0.4586         0.4103           0.4525         0.4087         0.4586         0.4103           0.4477         0.3996         0.4590         0.4023           0.4419         0.3982         0.4535         0.4011           0.4428         0.3996         0.4535         0.4011           0.4373         0.3893         0.4538         0.3931           0.4525         0.4087         0.4586         0.4103           0.4526         0.4087         0.4643         0.4115           0.4536         0.4103         0.4643         0.4115           0.4536         0.4011         0.4643         0.4115           0.4536         0.		0.4625	0.4275		0.4750	0.4304
0.4637         0.4196         0.4756         0.4223           0.4575         0.4181         0.4697         0.4209           0.4575         0.4181         0.4697         0.4209           0.4575         0.4181         0.4697         0.4209           0.4586         0.4103         0.4756         0.4223           0.4525         0.4087         0.4643         0.4115           0.4465         0.4071         0.4586         0.4103           0.4477         0.3996         0.4590         0.4023           0.4419         0.3982         0.4535         0.4011           0.4477         0.3996         0.4535         0.4011           M22         0.4477         0.3996         0.4535         0.4011           M23         0.4525         0.4087         0.4538         0.3931           0.4525         0.4087         0.4538         0.3931           0.4536         0.4103         0.4538         0.3918           M23         0.4586         0.4103         0.4643         0.4115           M24         0.4586         0.4103         0.4643         0.4115           M24         0.4586         0.4103         0.4643         0.4115	N412	0.4687	0.4289	Maa	0.4813	0.4319
M14         0.4575         0.4181         0.4697         0.4209           0.4537         0.4196         0.4756         0.4223           0.4586         0.4103         0.4700         0.4126           0.4525         0.4087         0.4643         0.4115           0.4465         0.4071         0.4586         0.4103           0.4525         0.4087         0.4586         0.4103           0.4477         0.3996         0.4590         0.4023           0.4419         0.3982         0.4535         0.4011           0.4428         0.3906         0.4535         0.4011           0.4373         0.3893         0.4538         0.3931           0.4525         0.4087         0.4538         0.3918           M23         0.4586         0.4103         0.4643         0.4115           M24         0.4586         0.4103         0.4643         0.4115           M24         0.4535         0.4011         0.4643         0.4115           M24         0.4536         0.4011         0.4646         0.4035           0.4477         0.3996         0.4590         0.4023           0.4535         0.4011         0.4590         0.4023	IVITS	0.4637	0.4196	IVISS	0.4756	0.4223
M14         0.4637         0.4196         M34         0.4756         0.4223           0.4586         0.4103         0.4700         0.4126           0.4525         0.4087         0.4643         0.4115           0.4465         0.4071         0.4586         0.4103           0.4525         0.4087         0.4586         0.4103           0.4477         0.3996         0.4590         0.4023           0.4419         0.3982         0.4535         0.4011           0.4477         0.3996         0.4535         0.4011           0.4428         0.3906         0.4538         0.3931           0.4525         0.4087         0.4538         0.3918           0.4525         0.4011         0.4643         0.4115           0.4526         0.4087         0.4643         0.4115           0.4525         0.4087         0.4643         0.4115           0.4536         0.4103         0.4643         0.4115           0.4536         0.4011         0.4646         0.4035           0.4477         0.3996         0.4590         0.4023           0.4477         0.3996         0.4590         0.4023           0.4535         0.		0.4575	0.4181		0.4697	0.4209
M14         0.4586         0.4103         M34         0.4700         0.4126           0.4525         0.4087         0.4643         0.4115           0.4465         0.4071         0.4586         0.4103           0.4525         0.4087         0.4643         0.4115           0.4477         0.3996         0.4590         0.4023           0.4419         0.3982         0.4535         0.4011           0.4477         0.3996         0.4535         0.4011           0.4428         0.3906         0.4530         0.4530         0.4023           0.4373         0.3893         0.4538         0.3931         0.4483         0.3918           M23         0.4525         0.4087         0.4643         0.4115         0.4646         0.4035           0.4535         0.4011         0.4566         0.4103         0.4700         0.4126         0.4590         0.4023           M24         0.4535         0.4011         0.4590         0.4023         0.4590         0.4023           M24         0.4535         0.4011         0.4590         0.4023         0.4590         0.4023           M24         0.4535         0.4011         0.4646         0.4035		0.4575	0.4181		0.4697	0.4209
M21 0.4525 0.4087 0.4535 0.4011 0.4525 0.4087 0.4535 0.4011 0.4525 0.4087 0.4535 0.4011 0.4525 0.4087 0.4535 0.4011 0.4525 0.4477 0.3996 0.4419 0.3982 0.4535 0.4011 0.4535 0.4011 0.4525 0.4087 0.4428 0.3906 0.4373 0.3893 0.4535 0.4011 0.4525 0.4087 0.4535 0.4011 0.4525 0.4087 0.4535 0.4011 0.4525 0.4087 0.4535 0.4011 0.4546 0.4035 0.4593 0.3944	N/1./	0.4637	0.4196	M34	0.4756	0.4223
M21         0.4465 0.4525 0.4477         0.4087 0.3996 0.4419         M41 0.3982 0.4535 0.4011         0.4586 0.4535 0.4011         0.4103 0.4590 0.4023 0.4535 0.4011           M22         0.4419 0.4428 0.4428 0.4428 0.4373 0.4373 0.4373 0.4525 0.4087 0.4525 0.4087 0.4535 0.4011 0.4535 0.4011 0.4535 0.4011 0.4535 0.4011 0.4535 0.4011 0.4535 0.4011 0.4590 0.4023 0.4590 0.4023 0.4590 0.4023 0.4590 0.4023 0.4590 0.4023 0.4590 0.4023 0.4590 0.4023 0.4590 0.4023 0.4535 0.4011 0.4646 0.4035 0.4535 0.4011 0.4535 0.4011 0.4535 0.4011 0.4535 0.4011 0.4590 0.4023 0.4590 0.4023 0.4593 0.4035 0.4035 0.4593 0.4593 0.4035 0.4593 0.4593 0.4593 0.3944	M14	0.4586	0.4103		0.4700	0.4126
M21         0.4525         0.4087         M41         0.4643         0.4115           0.4477         0.3996         M41         0.4590         0.4023           0.4419         0.3982         0.4535         0.4011           M22         0.4477         0.3996         0.4535         0.4011           M22         0.4477         0.3996         0.4590         0.4023           0.4428         0.3906         0.4538         0.3931           0.4373         0.3893         0.4483         0.3918           0.4525         0.4087         0.4643         0.4115           0.4536         0.4103         0.4700         0.4126           0.4477         0.3996         0.4590         0.4023           0.4477         0.3996         0.4590         0.4023           0.4477         0.3996         0.4590         0.4023           0.4535         0.4011         0.4646         0.4035           0.4535         0.4011         0.4646         0.4035           0.4535         0.4011         0.4646         0.4035           0.4535         0.4011         0.4646         0.4035           0.4593         0.3944         0.4593         0.3944		0.4525	0.4087		0.4643	0.4115
M21         0.4477         0.3996         M41         0.4590         0.4023           0.4419         0.3982         0.4535         0.4011           0.4419         0.3982         0.4535         0.4011           0.4477         0.3996         0.4535         0.4011           0.4428         0.3906         0.4538         0.3931           0.4373         0.3893         0.4483         0.3918           0.4525         0.4087         0.4643         0.4115           0.4586         0.4103         0.4700         0.4126           0.4477         0.3996         0.4590         0.4023           0.4477         0.3996         0.4590         0.4023           0.4535         0.4011         0.4590         0.4023           0.4535         0.4011         0.4646         0.4035           0.4483         0.3918         0.4590         0.4023		0.4465	0.4071		0.4586	0.4103
M22	N/21	0.4525	0.4087	M41	0.4643	0.4115
M22         0.4419         0.3982         0.4535         0.4011           0.4477         0.3996         0.4590         0.4023           0.4428         0.3906         0.4538         0.3931           0.4373         0.3893         0.4483         0.3918           0.4525         0.4087         0.4643         0.4115           0.4586         0.4103         0.4700         0.4126           0.4535         0.4011         0.4646         0.4035           0.4477         0.3996         0.4590         0.4023           M24         0.4535         0.4011         0.4646         0.4035           0.4433         0.3918         0.4590         0.4023           M24         0.4483         0.3918         0.4593         0.3944	IVIZ I	0.4477	0.3996		0.4590	0.4023
M22         0.4477         0.3996 0.4428         M42         0.4590 0.4538         0.4023 0.4538         0.3931 0.3931           0.4373         0.3893         0.4483         0.3918           0.4525         0.4087 0.4586         0.4103 0.4535         0.4700 0.4700         0.4126 0.4646           0.4477         0.3996         0.4590         0.4023           0.4477         0.3996         0.4590         0.4023           M24         0.4535         0.4011 0.4535         0.4011 0.4535         0.4011 0.4646         0.4035 0.4593           M24         0.4483         0.3918         M44         0.4646 0.4593         0.3944		0.4419	0.3982		0.4535	0.4011
M22         0.4428         0.3906         M42         0.4538         0.3931           0.4373         0.3893         0.4483         0.3918           0.4525         0.4087         0.4643         0.4115           0.4586         0.4103         0.4700         0.4126           0.4535         0.4011         0.4646         0.4035           0.4477         0.3996         0.4590         0.4023           0.4477         0.3996         0.4590         0.4023           0.4535         0.4011         0.4646         0.4035           0.4483         0.3918         0.4593         0.3944		0.4419	0.3982		0.4535	0.4011
M23	M22	0.4477	0.3996	MAO	0.4590	0.4023
M23	IVIZZ	0.4428	0.3906	IVI42	0.4538	0.3931
M23         0.4586 0.4103 0.4535 0.4011 0.4535 0.4011 0.4477 0.3996 0.4590 0.4023         M43 0.4646 0.4035 0.4590 0.4023           0.4477         0.3996 0.4590 0.4590 0.4023           M24         0.4535 0.4011 0.4483 0.3918 0.4918 0.4593 0.3944		0.4373	0.3893		0.4483	0.3918
M23     0.4535     0.4011     M43     0.4646     0.4035       0.4477     0.3996     0.4590     0.4023       0.4477     0.3996     0.4590     0.4023       M24     0.4535     0.4011     0.4646     0.4035       0.4483     0.3918     0.4593     0.3944		0.4525	0.4087		0.4643	0.4115
0.4535     0.4011     0.4646     0.4035       0.4477     0.3996     0.4590     0.4023       0.4477     0.3996     0.4590     0.4023       0.4535     0.4011     0.4646     0.4035       0.4483     0.3918     0.4593     0.3944	M23	0.4586	0.4103	MAS	0.4700	0.4126
M24 0.4477 0.3996 0.4590 0.4023 0.4535 0.4011 0.4483 0.3918 M44 0.4593 0.3944	IVIZO	0.4535	0.4011	10143	0.4646	0.4035
M24 0.4535 0.4011 M44 0.4646 0.4035 0.4938 0.3918		0.4477	0.3996		0.4590	0.4023
M24 0.4483 0.3918 M44 0.4593 0.3944		0.4477	0.3996		0.4590	0.4023
0.4483   0.3918   0.4593   0.3944	M24	0.4535	0.4011	Maa	0.4646	0.4035
0.4428   0.3906   0.4538   0.3931	IVIZ	0.4483		IVI <del>'1'1</del>	0.4593	0.3944
		0.4428	0.3906		0.4538	0.3931

<sup>\*\*</sup> Bin structure: Please refer to the following example.

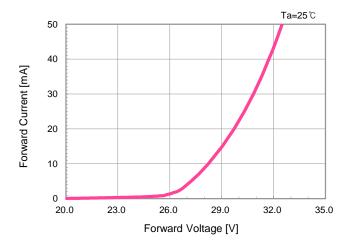
Bin Code: W-M11-A (Φν Bin =W, Color Bin =M11, Vf Bin = A)

### Color Bin Structures

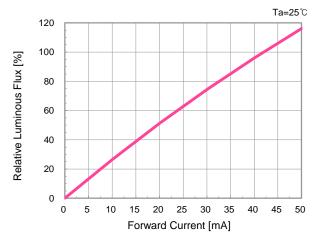


### 7. Typical Characteristic Curves

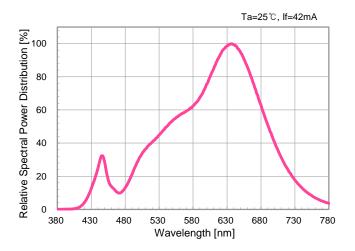
Forward Current vs. Forward Voltage



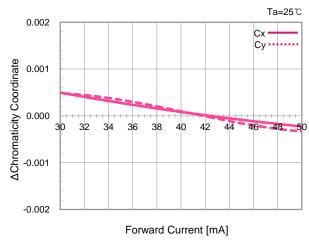
■ Relative Luminous Flux vs. Forward Current



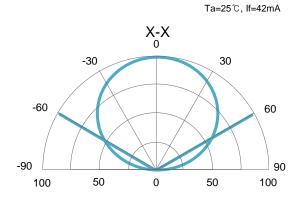
Spectrum



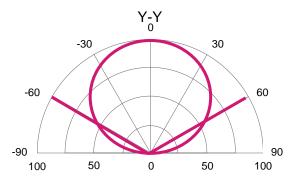
Chromaticity Coordinate vs. Forward Current



Radiation Characteristics

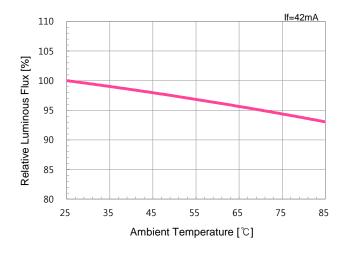


Ta=25  $^{\circ}$ C, If=42mA

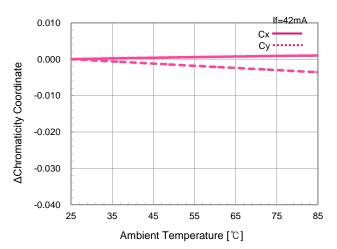


### 7. Typical Characteristic Curves

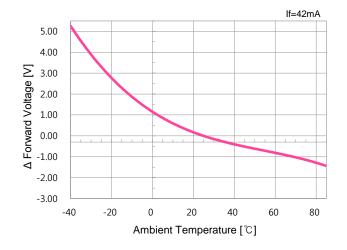
#### ■ Luminous Flux vs. Temperature



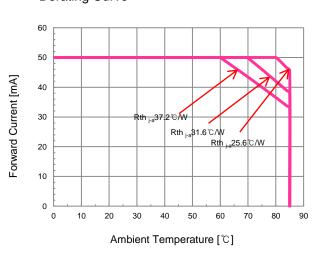
#### Chromaticity Coordinate vs. Temperature



#### ■ Forward Voltage vs. Temperature



### Derating Curve



\* The ambient temperature values for each graph are obtained with LG Innotek equipment.

### 8. Reliability Test Items and Conditions

### 8-1. Failure Criteria

Items	Symbol	Test Conditions	Criteria		
ILGITIS	Syllibol	1 est Conditions	Min.	Max.	
Forward Voltage	Vf	If = 42mA	-	Initial Value × 1.1	
Luminous Flux	Ф٧	If = 42mA	Initial Value × 0.7	-	

### 8-2. Reliability Tests

No	Items	Test Conditions	Test Hours /Cycles	Sample Size	Ac/Re
1	Room Temperature Operating Life (RTOL)	Ta = 25℃, If = 50mA	1,000 Hours	20 pcs	0/1
2	Wet High Temperature Operating Life (WHTOL)	Ta = 60 ℃, RH = 90% If = 50mA	1,000 Hours	20 pcs	0/1
3	High Temperature Operating Life (HTOL)	Ta = 85℃, If = 50mA	1,000 Hours	20 pcs	0/1
4	Low Temperature Operating Life (LTOL)	Ta = -40 °C, If = 50mA	1,000 Hours	20 pcs	0/1
5	High Temperature Storage Life (HTSL)	Ta = 100℃	1,000 Hours	20 pcs	0/1
6	Low Temperature Storage Life (LTSL)	Ta = -40°C	1,000 Hours	20 pcs	0/1
7	Wet High Temperature Storage Life (WHTSL)	Ta = 85℃, RH = 85%	1,000 Hours	20 pcs	0/1
8	Thermal Shock (TMSK)	100°C ~ -40°C Dwell : 30min.	200 Cycles	20 pcs	0/1
9	Moisture Sensitivity Level (MSL)	Tsld = $260 ^{\circ}$ C (Pre treatment $60 ^{\circ}$ ,60% 168 hours)	3 Times	20 pcs	0/1
10	Vibration	100~2000~100Hz Sweep 4min. 200m/s², 3 directions	48 Minutes	20 pcs	0/1

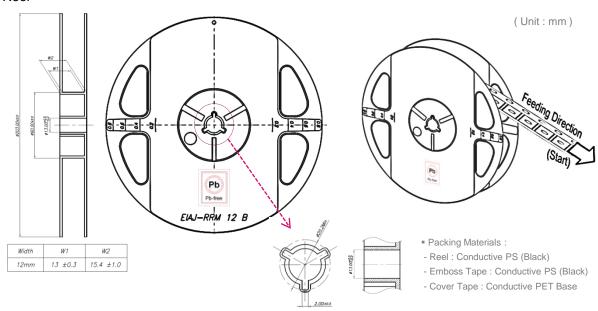
<sup>※</sup> All samples are tested using LG Innotek Standard Metal PCB (25x25x1.6 mm³(L×W×H)) except MSL test .

<sup>\*</sup> All samples must pass each test item and all test items must be satisfied.

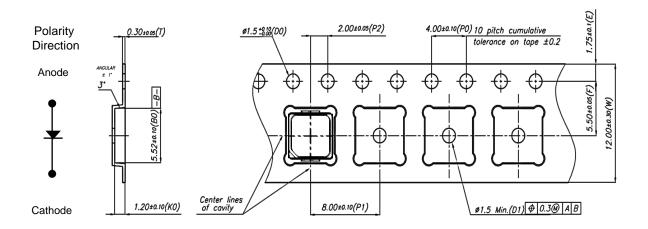
## 9. Packing and Labeling of Products

### 9-1. Taping Outline Dimensions

#### Reel



#### Tape



#### Taping Arrangement



## 9. Packing and Labeling of Products

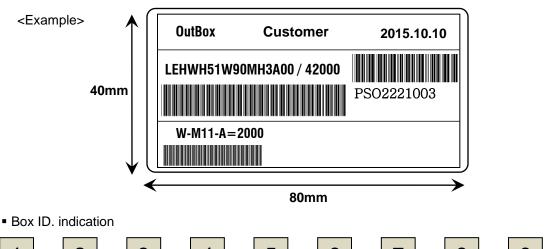
#### 9-2. Label Structure

\*. Label A Specifying Model Name, Rank, Rack, Quantity and Run number Lot ID: PPWS03R063M000101 2C11001-A003 <Example> Ver.: 1.00 Model: LEHWH51W90MH3A00 Q'ty: 2000[pcs] MES ID: LA9AM Run No: F00401-4517 40mm RANK: W1-M11-A Rack No: C-107 LA9AM=W1-M11-A=2000=F00401-4517=C-107 80mm • Run No. indication 3 10 Manufacture Manufacture Manufacture Manufacture TP# Serial No Year Month date 2016:6 (00~99) (01~31)  $(00 \sim ZZ)$ Paju Huizhou: 9 2020 : 0 2021 : 1

## 9. Packing and Labeling of Products

#### 9-2. Label Structure

\*\*. Label C
Specifying Customer, Date, Model Name, Quantity, Customer Part no, Outbox ID, Rank/Rank Q'ty

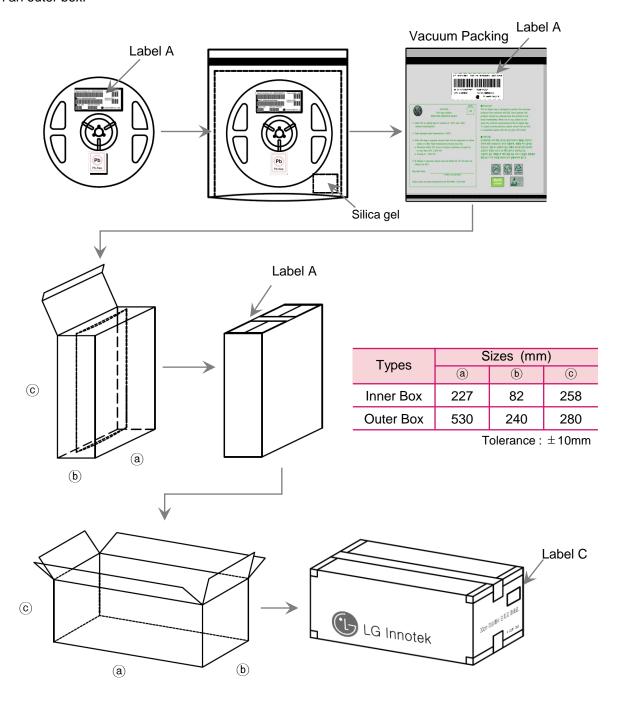


3 5 6 8 10 PKG Box Manufacture Year Month Date Serial No Site Site (001~999) 1~9:1~9  $(01 \sim 31)$ 2016:6 10 : A Paju :P PKG:S,P Inner Box : I 2020:0 11 : B Huizhou: H Outer Box : 2021:1

## 9. Packing and Labeling of Products

### 9-3. Packing Structures

Reeled products are packed in a sealed-off and moisture-proof aluminum bag with desiccants (silica gel). A maximum of four aluminum bags are packed in an inner box and six inner boxes are packed in an outer box.



### 10. Cautions on Use

#### 10-1. Moisture-Proof Package

- -. The moisture in the SMD package may vaporize and expand during soldering.
- -. The moisture can damage the optical characteristics of the LEDs due to the encapsulation.

#### 10-2. During Storage

Conditions		Temperature	Humidity	Time
Storage	Before Opening Aluminum Bag 5°C ~ 30		< 50%RH	Within 1 Year from the Delivery Date
	After Opening Aluminum Bag	5℃ ~ 30℃	< 60%RH	≤ 672 hours
Baking		65 ± 5℃	< 10%RH	10 ~ 24 hours

- -. The LEDs should be stored in a clean environment. If the LEDs are stored for 3 months or more after being shipped from LGIT, a sealed container with a nitrogen gas should be used for storage.
- -. When storing the LEDs after opening aluminum bag, reseal with a moisture absorbent material inside.

### 10-3. During Usage

- -. The LED should be avoided direct contact with hazardous materials such as sulfur, chlorine, phthalate, acid, solvent, etc. These materials(S, Cl, VOCs, etc) may cause sulfurization of silver lead-frame or encapsulant silicone discoloration in LED.
  - VOCs(Volatile Organic Compounds) can be generated from adhesives glue, cleaning flux, molding hardener or organic additive which used in luminaires fixtures and they(VOCs) may cause a significant lumen degradation of LED in luminaires when they exposed to heat or light.
  - To prevent this phenomenon, materials used in luminaires must be carefully selected by users.
- -. The metal parts(Including silver plated metal) on the LED can rust when exposed to corrosive gases. Therefore, exposure to corrosive gases must be avoided during operation and storage.
- -. The metal parts(Including silver plated metal) also can be affected not only by the corrosive gases emitted inside of the end-products but by the gases penetrated from outside environment.
- -. Extreme environments such as sudden ambient temperature changes or high humidity that can cause condensation must be avoided.

### 10. Cautions on Use

#### 10-4. Cleaning

- -. Do not use brushes for cleaning or organic solvents (i.e. Acetone, TCE, etc..) for washing as they may damage the resin of the LEDs.
- -. Isopropyl Alcohol(IPA) is the recommended solvent for cleaning the LEDs under the following conditions.
  - Cleaning Condition: IPA, 25°C max. × 60sec max.
- -. Ultrasonic cleaning is not recommended.
- -. Pretests should be conducted with the actual cleaning process to validate that the process will not damage the LEDs.

#### 10-5. Thermal Management

- -. The thermal design of the end product must be seriously considered, particularly at the beginning of the system design process.
- -. The generation of heat is greatly impacted by the input power, the thermal resistance of the circuit boards and the density of the LED array combined with other components.

#### 10-6. Testing & Measurement (Compliance)

-. When the individual LED is tested, LG Innotek recommends that the compliance of the source meter should be controlled like as; the input voltage should be set below 40V and the current also should be set below 50mA.

Otherwise, the LED chip might be affected by certain surge or electrical overstress in a moment. And that means it can lead to serious failure for that LED.

#### 10-7. Static Electricity

- Wristbands and anti-electrostatic gloves are strongly recommended and all devices, equipment and machinery must be properly grounded when handling the LEDs, which are sensitive against static electricity and surge.
- -. Precautions are to be taken against surge voltage to the equipment that mounts the LEDs.
- -. Unusual characteristics such as significant increase of current leakage, decrease of turn-on voltage, or non-operation at a low current can occur when the LED is damaged.

### 10. Cautions on Use

#### 10-8. Recommended Circuit

- -. The current through each LED must not exceed the absolute maximum rating when designing the circuits.
- -. In general, there can be various forward voltages for LEDs. Different forward voltages in parallel via a single resistor can result in different forward currents to each LED, which also can output different luminous flux values. In the worst case, the currents can exceed the absolute maximum ratings which can stress the LEDs. Matrix circuit with a single resistor for each LED is recommended to avoid the luminous flux fluctuations.

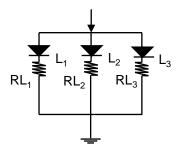


Fig.1 Recommended Circuit in Parallel Mode : Separate resistors must be used for each LED.

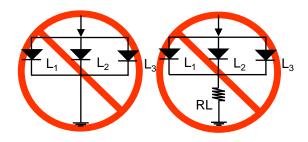


Fig.2 Abnormal Circuit

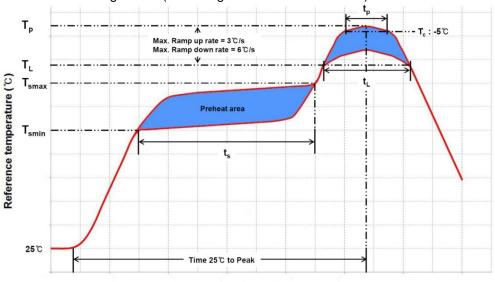
Circuits to Avoid: The current through the LEDs may vary due to the variation in LED forward voltage.

- -. The driving circuits must be designed to operate the LEDs by forward bias only.
- -. Reverse voltages can damage the zener diode, which can cause the LED to fail.
- -. A constant current LED driver is recommended to power the LEDs.

### 10. Cautions on Use

### 10-9. Soldering Conditions

- -. Reflow soldering is the recommended method for assembling LEDs on a circuit board.
- -. LG Innotek does not guarantee the performance of the LEDs assembled by the dip soldering method.
- -. Recommended Soldering Profile (according to JEDEC J-STD-020D)



Time (sec)

Profile Feature	Pb-Free Assembly	Pb-Based Assembly
$\begin{array}{c} \text{Preheat / Soak} \\ \text{Temperature Min } (T_{\text{smin}}) \\ \text{Temperature } \text{Max } (T_{\text{smax}}) \\ \text{Maximum time} (t_{\text{s}}) \text{ from } T_{\text{smin}} \text{ to } T_{\text{smax}} \end{array}$	150°C 200°C 60~120 seconds	100℃ 150℃ 60~120 seconds
Ramp-up rate $(T_L \text{ to } T_p)$	3°C/ second max.	3°C/ second max.
Liquidous temperature (T <sub>L</sub> )	217℃	<b>183</b> ℃
Time $(t_L)$ maintained above $T_L$	60~150 seconds	60~150 seconds
Maximum peak package body temperature $(T_p)$	260℃	<b>235</b> ℃
Time(tp) within 5 $^{\circ}\!$	30 seconds	20 seconds
Ramp-down rate $(T_p \text{ to } T_L)$	6°C/second max.	6°C/second max.
Maximum Time 25 $^{\circ}\!$	8 minutes max.	6 minutes max.

- -. Reflow or hand soldering at the lowest possible temperature is desirable for the LEDs although the recommended soldering conditions are specified in the above diagrams.
- -. A rapid cooling process is not recommended for the LEDs from the peak temperature.
- -. The silicone encapsulant at the top of the LED package is a soft surface, which can easily be damaged by pressure. Precautions should be taken to avoid strong pressure on the silicone resin when leveraging the pick and place machines.
- -. Reflow soldering should not be done more than two times.



### 10. Cautions on Use

#### 10-10. Soldering Iron


- -. The recommended condition is less than 5 seconds at 260  $^{\circ}$ C.
- -. The time must be shorter for higher temperatures. (+10  $^{\circ}$ C  $\rightarrow$  -1sec).
- -. The power dissipation of the soldering iron should be lower than 15W and the surface temperature of the device should be controlled at or under 230 °C.

### 10-11. Eye Safety Guidelines

- -. Do not directly look at the light when the LEDs are on.
- -. Proceed with caution to avoid the risk of damage to the eyes when examining the LEDs with optical instruments.

#### 10-12. Manual Handling

-. Use Teflon-type tweezers to grab the base of the LED and do not apply mechanical pressure on the surface of the encapsulant.





### 11. Disclaimers

- -. LG Innotek is not responsible for any damages or accidents caused if the operating or storage conditions exceed the absolute maximum ratings recommended in this document.
- -. The LEDs described in this document are intended to be operated by ordinary electronic equipment.
- -. The LEDs should not be used at any lighting products together with the other LEDs, which has a different part number. If required, please contact any sales person
- -. It is recommended to consult with LG Innotek when the environment or the LED operation is non-standard in order to avoid any possible malfunctions or damage to product or risk of life or health.
- -. Disassembly of the LED products for the purpose of reverse engineering is prohibited without prior written consent from LG Innotek. All defected LEDs must be reported to LG Innotek and are not to be disassembled or analyzed.
- -. The product information can be modified and upgraded without prior notice.

# History of Revision

Revision	Date	Contents Revision	Remark
Rev. 0.0	2016.01.12	New Establishment	