



#### Features

- Plastic housing with class II design
- · Built-in active PFC function
- · Class 2 power unit
- Standby power consumption < 0.5W
- · IP67 rating for indoor or outdoor installations
- Function: 3 in 1 dimming (dim-to-off)
- Typical lifetime >50000hours
- 5 years warranty

## Applications

- LED panel lighting
- · LED downlight
- LED decorative lighting
- LED tunnel lighting
- Moving sign
- Type "HL" for use in Class I, Division 2 hazardous (Classified) location

### Description

NPF-60D series is a 60W AC/DC LED driver featuring the constant current mode output. NPF-60D operates from  $90\sim305$ VAC and offers models with different rated voltage ranging between 12V and 54V. Thanks to the high efficiency up to 90%, with the fanless design, the entire series is able to operate for  $-40^{\circ}\text{C} \sim +85^{\circ}\text{C}$  case temperature under free air convection. The entire series is rated with IP67 ingress protection level and is suitable to work for a variety of applications at dry, damp or wet locations. NPF-60D is equipped with the 3 in 1 dimming function so as to provide the design flexibility for LED lighting system.

## Model Encoding

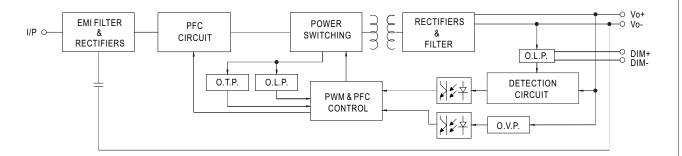


#### **SPECIFICATION**

MODEL		NPF-60D-12	NPF-60D-15	NPF-60D-20	NPF-60D-24	NPF-60D-30	NPF-60D-36	NPF-60D-42	NPF-60D-48	NPF-60D-54
	RATED CURRENT	5A	4A	3A	2.5A	2A	1.67A	1.43A	1.25A	1.12A
OUTPUT	RATED POWER	60W	60W	60W	60W	60W	60.12W	60.06W	60W	60.48W
	CONSTANT CURRENT REGION		9 ~ 15V	12 ~ 20V	14.4 ~ 24V		21.6 ~ 36V	25.2 ~ 42V	28.8 ~ 48V	32.4 ~ 54V
	CURRENT RIPPLE	7.2 ~ 12V   9 ~ 15V   12 ~ 20V   14.4 ~ 24V   16 ~ 30V   21.6 ~ 30V   25.2 ~ 42V   26.8 ~ 46V   32.4 ~ 54V   5.0% max. @rated current								
	CURRENT TOLERANCE	±5.0%								
	SET UP TIME Note.3	500ms/115VAC, 230VAC								
	SLI OF HWL Note.3									
INPUT	VOLTAGE RANGE Note.2	90 ~ 305VAC 127 ~ 431VDC (Please refer to "STATIC CHARACTERISTIC" section)								
	FREQUENCY RANGE	47 ~ 63Hz								
	POWER FACTOR (Typ.)	PF≥0.97/115VAC, PF≥0.95/230VAC, PF≥0.92/277VAC@full load (Please refer to "POWER FACTOR (PF) CHARACTERISTIC" section)								
	TOTAL HARMONIC DISTORTION	THD< 20%(@load≧60%/115VC, 230VAC; @load≧75%/277VAC) (Please refer to "TOTAL HARMONIC DISTORTION(THD)" section)								
	EFFICIENCY(Typ.)	86%	87%	88%	89%	90%	90%	90%	90%	90%
	AC CURRENT (Typ.)	0.8A / 115V	AC 0.4	A / 230VAC	0.32A/2	77VAC				
	INRUSH CURRENT(Typ.)	COLD START 50A(twidth=270µs measured at 50% Ipeak) at 230VAC; Per NEMA 410								
	MAX. NO. of PSUs on 16A CIRCUIT BREAKER	9 units (circuit breaker of type B) / 16 units (circuit breaker of type C) at 230VAC								
	LEAKAGE CURRENT	<0.25mA / 277VAC								
	STANDBY POWER CONSUMPTION	<0.5W								
PROTECTION	OVER CURRENT	95 ~ 108%								
	OVEROUNDENT	Constant current limiting, recovers automatically after fault condition is removed								
	SHORT CIRCUIT	Hiccup mode, recovers automatically after fault condition is removed								
	OVER VOLTAGE	15 ~ 17V	17.5 ~ 21V	23 ~ 27V	28 ~ 34V	34 ~ 40V	41 ~ 46V	46 ~ 54V	54 ~ 60V	59 ~ 66V
	OVER VOLIAGE	Shut down	o/p voltage, r	e-power on to	recover					
	OVER TEMPERATURE	Shut down o/p voltage, re-power on to recover								
ENVIRONMENT	WORKING TEMP.	Tcase=-40 ~ +85°C (Please refer to "OUTPUT LOAD vs TEMPERATURE" section)								
	MAX. CASE TEMP.	Tcase=+85°C								
	WORKING HUMIDITY	20 ~ 95% RH non-condensing								
	STORAGE TEMP., HUMIDITY	-40 ~ +80°C, 10 ~ 95% RH								
	TEMP. COEFFICIENT	$\pm 0.03\%^{\circ}C (0 \sim 50^{\circ}C)$								
	VIBRATION	10 ~ 500Hz, 5G 12min./1cycle, period for 72min. each along X, Y, Z axes								
	SAFETY STANDARDS	UL8750(type"HL"), UL879(for 12V,24V only), CSA C22.2 No. 250.13-12, ENEC EN61347-1, EN61347-2-13, EN62384 independent, EAC TP TC 004,GB19510.1,GB19510.14,IP67 approved; Design refer to EN60335-1								
SAFETY &	WITHSTAND VOLTAGE	I/P-O/P:3.75KVAC								
EMC	ISOLATION RESISTANCE	I/P-O/P:100M Ohms / 500VDC / 25°C/ 70% RH								
	EMC EMISSION	Compliance to EN55015, EN61000-3-2 Class C (@ load ≥ 60%) ; EN61000-3-3;GB17743 and GB17625.1,EAC TP TC 020								
	EMC IMMUNITY	Compliance to EN61000-4-2,3,4,5,6,8,11; EN61547, light industry level(surge immunity Line-Line 2KV); EAC TP TC 020								
OTHERS	MTBF	1016.1K hrs		ordia SR-332				HDBK-217F		
	DIMENSION	150*53*35n			( , , , , ,				\ \ \ \ \ \ \ \ \ \ \ \ \ \ \ \ \ \ \	
	PACKING		cs/15.7Kg/1.	0CUFT						
NOTE	De-rating may be needed u     Length of set up time is med.     The standby power consum     The driver is considered as complete installation, the fir     This series meets the typica     Please refer to the warranty     The ambient temperature d     For any application note an https://www.meanwell.com/	rs NOT specially mentioned are measured at 230VAC input, rated current and 25°C of ambient temperature.  By be needed under low input voltages. Please refer to "STATIC CHARACTERISTIC" sections for details.  It up time is measured at first cold start. Turning ON/OFF the driver may lead to increase of the set up time.  Prower consumption is specified for 230VAC.  Considered as a component that will be operated in combination with final equipment. Since EMC performance will be affected by the tallation, the final equipment manufacturers must re-qualify EMC Directive on the complete installation again.  The properties the typical life expectancy of >50,000 hours of operation when Tcase, particularly (to point (or TMP, per DLC), is about 75°C or less. To the warranty statement on MEAN WELL's website at http://www.meanwell.com  The temperature derating of 3.5°C/1000m with fanless models and of 5°C/1000m with fan models for operating altitude higher than 2000m(6500ft) ication note and IP water proof function installation caution, please refer our user manual before using.  The above the meanwell.com/Upload/PDF/LED_EN.pdf  Solidity Disclaimer: For detailed information, please refer to https://www.meanwell.com/serviceDisclaimer.aspx								

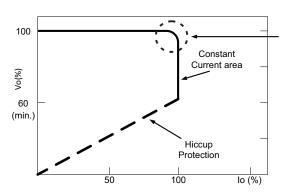


PFC fosc: 50~120KHz PWM fosc: 60~130KHz



#### **■** DRIVING METHODS OF LED MODULE

※ This series works in constant current mode to directly drive the LEDs.



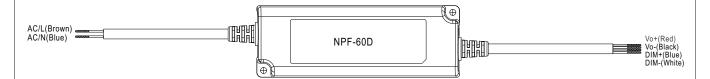
Typical LED power supply I-V curve

In the constant current region, the highest voltage at the output of the driver depends on the configuration of the end systems.

Should there be any compatibility issues, please contact MEAN WELL.

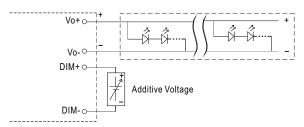
# MEAN WELL

#### **■ DIMMING OPERATION**



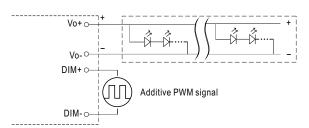
#### ※ 3 in 1 dimming function

- Output constant current level can be adjusted by applying one of the three methodologies between DIM+ and DIM-:
   0 ~ 10VDC, or 10V PWM signal or resistance.
- Direct connecting to LEDs is suggested. It is not suitable to be used with additional drivers.
- Dimming source current from power supply: 100µA (typ.)
- O Applying additive 0 ~ 10VDC



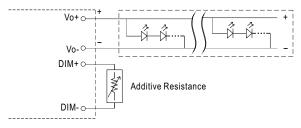
"DO NOT connect "DIM- to Vo-"

O Applying additive 10V PWM signal (frequency range 100Hz ~ 3KHz):

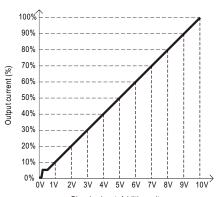


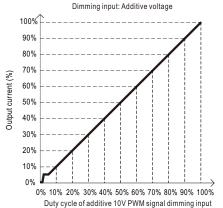
"DO NOT connect "DIM- to Vo-"

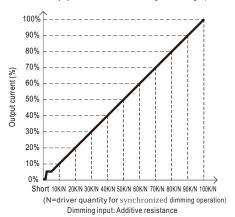
Applying additive resistance:



"DO NOT connect "DIM- to Vo-"



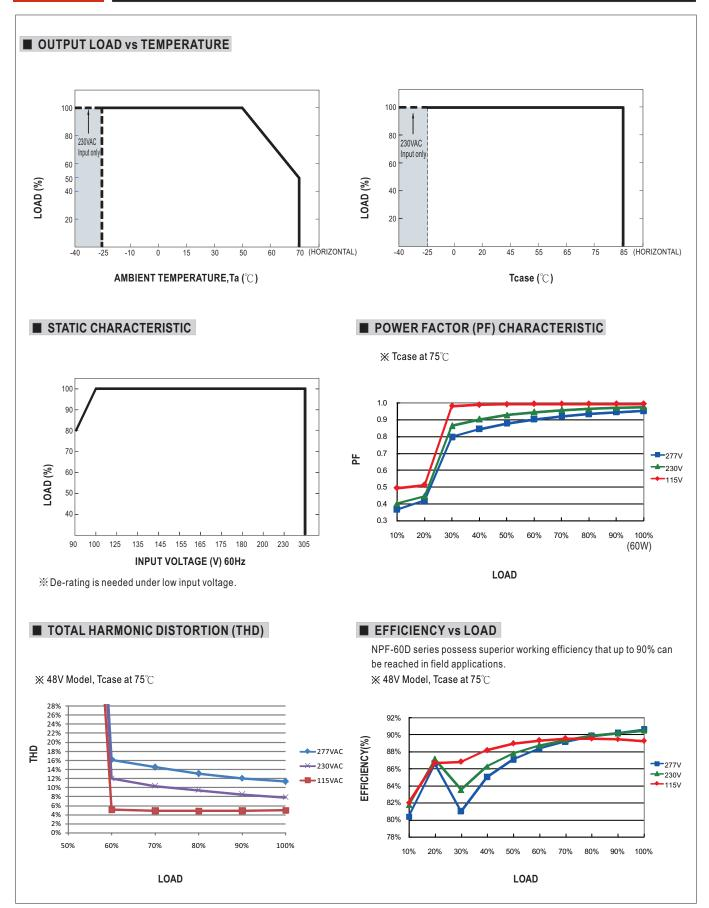




Note: 1. Min. dimming level is about 6% and the output current is not defined when 0% < Iout < 6%.

2. The output current could drop down to 0% when dimming input is about 0kΩ or 0Vdc, or 10V PWM signal with 0% duty cycle.





## **■** LIFE TIME

