

Voltage Range - 50 to 1000 V Forward current -2 A

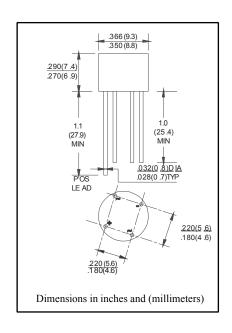
SINGLE PHASE BRIDGE RECTIFIER

FEATURES

- Low cost
- This series is UL recognized
- High forward surge current capability
- Ideal for printed circuit board
- High temperature soldering guaranteed:260 °C/10 second,
 0.375"(9.5mm) lead length at 5 lbs. (2.3kg) tension.

MECHANICAL DATA

- Case: Molded plastic body
- Terminal: Lead solderable per MIL-STD-202E method 208C.
- Polarity: Polarity symbols molded on case
- Mounting position: Any
- Weight: 0.05 ounce, 1.42 grams



MAXIMUM RATINGS AND ELECTRICAL CHARACTERISTICS

• Ratings at 25 °C ambient temperature unless otherwise specified. Single phase, half wave, 60Hz, resistive or inductive load. For capacitive load derate current by 20%.

PARAMETER		SYMBOLS	2W005M RC201	2W01M RC202	2W02M RC203	2W04M RC204	2W06M RC205	2W08M RC206	2W10M RC207	UNITS
Maximum Repetitive Peak Reverse Voltage		V_{RRM}	50	100	200	400	600	800	1000	Volts
Maximum RMS Voltage		V_{RMS}	35	70	140	280	420	560	700	Volts
Maximum DC Blocking Voltage		V_{DC}	50	100	200	400	600	800	1000	Volts
Maximum Average Forward Rectified Output Current, at T _A =50 °C		I _(AV)	2.0							Amps
Peak Forward Surge Current 8.3ms single half sine-wave superimposed on rated load (JEDEC Method)		I_{FSM}	50							Amps
Rating for Fusing(t<8.3ms)		I^2T	10							A ² S
Maximum Instantaneous Forward Voltage at 1.0A		$V_{\rm F}$	1.0							Volts
Maximum DC Reverse Current at rated DC blocking voltage	T _A =25°C	I_R	5.0							μAmps
	T A =100°C		0.5							mAmps
Typical Junction Capacitance(Note1)		C_J	15							PF
Typical Thermal Resistance(Note2)		R o JA	40							°C/W
Operating Temperature Range		T_J	-55 to +150							°C
Storage Temperature Range		T_{STG}	-55 to +150							℃

NOTES:

- 1. Measured at 1.0MHz and applied reverse voltage of 4.0 volts.
- 2. Unit mounted on P.C. board with 0.22"×0.22"(5.5×5.5mm)copper pads,0.375"(9.5mm)lead length.

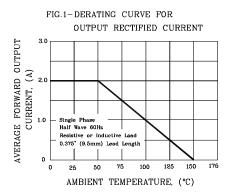
Email: sales@micindia.com Website: www.micindia.com

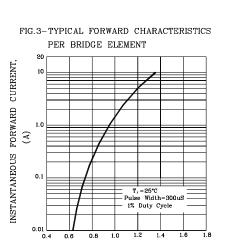


Voltage Range - 50 to 1000 V Forward current -2 A

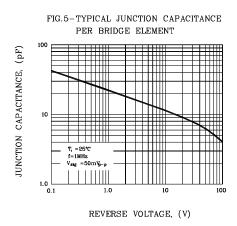
SINGLE PHASE BRIDGE RECTIFIER

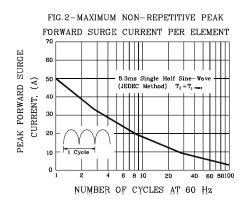
RATING AND CHARACTERISTIC CURVES 2W005M - 2W10M

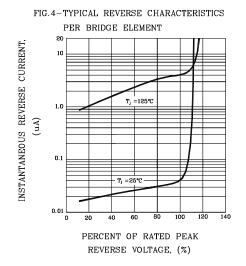




INSTANTANEOUS FORWARD VOLTAGE, (V)







Disclaimer

All product, product specifications and data are subject to change without notice to improve reliability, function or design or otherwise.

This PDF is a property of Master Instrument Corporation.

Email: sales@micindia.com Website: www.micindia.com