SFH 203 FA

Radial T1 3/4





Applications

- Electronic Equipment
- Highbay Industrial
- Industrial Automation (Machine Controls, Light Barriers, Vision Controls)

Features:

- Package: black epoxy
- ESD: 2 kV acc. to ANSI/ESDA/JEDEC JS-001 (HBM, Class 2)
- Wavelength range (S $_{10\%}$) 750 nm to 1100 nm
- Short switching time (typ. 5 ns)
- 5 mm LED plastic package

Ordering Information

Туре	Photocurrent	Photocurrent	Ordering Code
		typ.	
	$E_{e} = 1 \text{ mW/cm}^{2}; \lambda = 870 \text{ nm}; V_{R} = 5 \text{ V}$	$E_{e} = 1 \text{ mW/cm}^{2}; \lambda = 870 \text{ nm}; V_{R} = 5 \text{ V}$	
	l _P	I _P	
SFH 203 FA	≥ 30 µA	50 µA	Q62702P0956

OSRAM Opto Semiconductors



- Smoke Detectors



Maximum Ratings

T _A = 25 °C			
Parameter	Symbol		Values
Operating Temperature	T _{op}	min.	-40 °C
	σp	max.	100 °C
Storage temperature	T _{stg}	min.	-40 °C
	otg	max.	100 °C
Reverse voltage	V _R	max.	20 V
Reverse voltage	V _R	max.	50 V
t ≤ 2 min			
Total power dissipation	P _{tot}	max.	150 mW
ESD withstand voltage	V_{ESD}	max.	2 kV
acc. to ANSI/ESDA/JEDEC JS-001 (HBM, Class 2)			

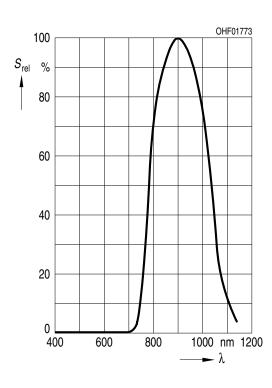
Characteristics

$T_{A} = 25 \text{ °C}$			
Parameter	Symbol		Values
Wavelength of max sensitivity	$\lambda_{_{Smax}}$	typ.	900 nm
Spectral range of sensitivity	$\lambda_{10\%}$	typ.	750 1100 nm
Radiant sensitive area	А	typ.	1.00 mm ²
Dimensions of active chip area	LxW	typ.	1 x 1 mm x mm
Half angle	φ	typ.	20 °
Dark current V _R = 20 V	Ι _R	typ. max.	1 nA 5 nA
Spectral sensitivity of the chip	S _λ	typ.	0.62 A / W
Quantum yield of the chip $\lambda = 850 \text{ nm}$	η	typ.	0.90 Electrons / Photon
Open-circuit voltage $E_e = 0.5 \text{ mW/cm}^2$; $\lambda = 870 \text{ nm}$	V _o	min. typ.	300 mV 370 mV
Short-circuit current $E_e = 0.5 \text{ mW/cm}^2$; $\lambda = 870 \text{ nm}$	I _{sc}	typ.	25 µA
Rise time $V_R = 20 \text{ V}; R_L = 50 \Omega; \lambda = 850 \text{ nm}$	t _r	typ.	0.005 µs
Fall time $V_R = 20 \text{ V}; R_L = 50 \Omega; \lambda = 850 \text{ nm}$	t _r	typ.	0.005 µs
Forward voltage I _F = 100 mA; E = 0	V _F	typ.	1.3 V
Capacitance $V_R = 0 V$; f = 1 MHz; E = 0	C _o	typ.	11 pF
Temperature coefficient of voltage	TC _v	typ.	-2.6 mV / K
Temperature coefficient of short-circuit current λ = 870 nm	TC	typ.	0.1 % / K
Noise equivalent power $V_R = 20 V$	NEP	typ.	0.029 pW / Hz ^{1/2}
Detection limit	D*	typ.	3.5e12 cm x Hz ^{1/2} / W



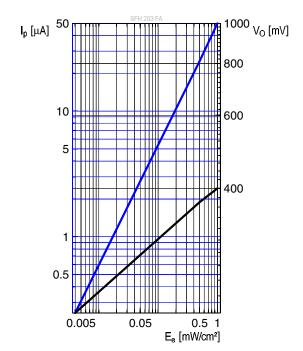
Relative Spectral Sensitivity ^{1), 2)}

 $S_{rel} = f(\lambda)$

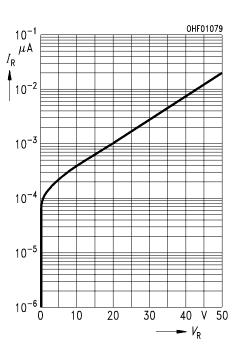


Photocurrent/Open-Circuit Voltage ^{1), 2)}

 $I_{_{\rm P}} (V_{_{\rm R}} = 5 \text{ V}) / V_{_{\rm O}} = f (E_{_{\rm e}})$

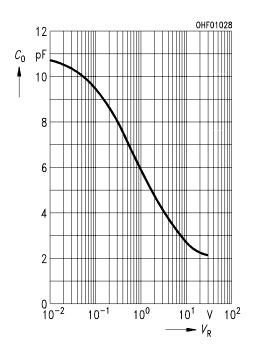


Dark Current 1), 2) $I_R = f(V_R); E = 0$



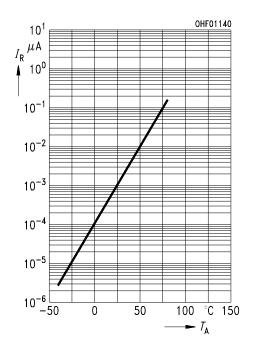


Capacitance ^{1), 2)} C = f (V_R); f = 1MHz; E = 0; T_A = 25°C



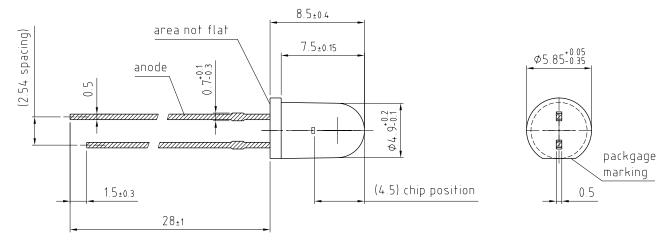
Dark Current ¹⁾

 $I_{R} = f(T_{A}); E = 0; V_{R} = 20 V$





Dimensional Drawing ³⁾



general tolerance ± 0.1 lead finish Sn 2000

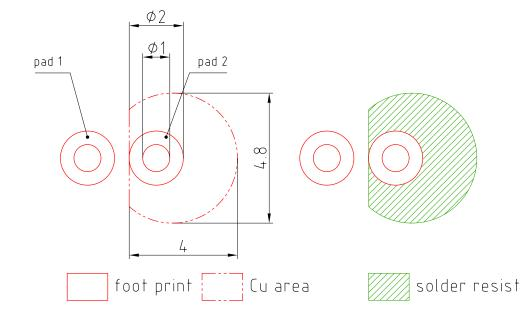
C63062-A1508-A1.. -04

Further Information

Approximate Weight:	310.0 mg
Package marking:	Cathode



Recommended Solder Pad ³⁾



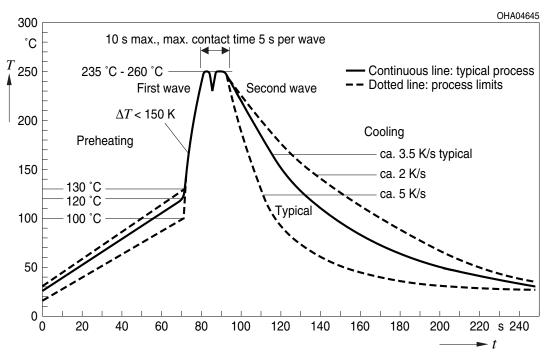
Pad 1: anode



E062.3010.188-01

TTW Soldering

IEC-61760-1 TTW





Notes

The evaluation of eye safety occurs according to the standard IEC 62471:2006 (photo biological safety of lamps and lamp systems). Within the risk grouping system of this IEC standard, the device specified in this data sheet falls into the class **exempt group (exposure time 10000 s)**. Under real circumstances (for exposure time, conditions of the eye pupils, observation distance), it is assumed that no endangerment to the eye exists from these devices. As a matter of principle, however, it should be mentioned that intense light sources have a high secondary exposure potential due to their blinding effect. When looking at bright light sources (e.g. headlights), temporary reduction in visual acuity and afterimages can occur, leading to irritation, annoyance, visual impairment, and even accidents, depending on the situation.

Subcomponents of this device contain, in addition to other substances, metal filled materials including silver. Metal filled materials can be affected by environments that contain traces of aggressive substances. Therefore, we recommend that customers minimize device exposure to aggressive substances during storage, production, and use. Devices that showed visible discoloration when tested using the described tests above did show no performance deviations within failure limits during the stated test duration. Respective failure limits are described in the IEC60810.

Packing information is available on the internet (online product catalog).

For further application related information please visit www.osram-os.com/appnotes



Disclaimer

Attention please!

The information describes the type of component and shall not be considered as assured characteristics. Terms of delivery and rights to change design reserved. Due to technical requirements components may contain dangerous substances.

For information on the types in question please contact our Sales Organization.

If printed or downloaded, please find the latest version on the OSRAM OS website.

Packing

Please use the recycling operators known to you. We can also help you – get in touch with your nearest sales office.By agreement we will take packing material back, if it is sorted. You must bear the costs of transport. For packing material that is returned to us unsorted or which we are not obliged to accept, we shall have to invoice you for any costs incurred

Product and functional safety devices/applications or medical devices/applications

OSRAM OS components are not developed, constructed or tested for the application as safety relevant component or for the application in medical devices.

OSRAM OS products are not qualified at module and system level for such application.

In case Buyer – or Customer supplied by Buyer – considers using OSRAM OS components in product safety devices/applications or medical devices/applications, Buyer and/or Customer has to inform the local sales Partner of OSRAM OS immediately and OSRAM OS and Buyer and /or Customer will analyze and coordinate the customer-specific request between OSRAM OS and Buyer and/or Customer.



Glossary

- ¹⁾ **Typical Values:** Due to the special conditions of the manufacturing processes of semiconductor devices, the typical data or calculated correlations of technical parameters can only reflect statistical figures. These do not necessarily correspond to the actual parameters of each single product, which could differ from the typical data and calculated correlations or the typical characteristic line. If requested, e.g. because of technical improvements, these typ. data will be changed without any further notice.
- ²⁾ **Testing temperature:** TA = 25°C (unless otherwise specified)
- ³⁾ **Tolerance of Measure:** Unless otherwise noted in drawing, tolerances are specified with ±0.1 and dimensions are specified in mm.

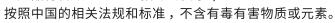


Revision History				
Version	Date	Change		
1.4	2019-07-11	Electro - Optical Characteristics (Diagrams)		



SFH 203 FA

Published by OSRAM Opto Semiconductors GmbHEU RoHS and China RoHS compliant productLeibnizstraße 4, D-93055 RegensburgEU RoHS and China RoHS compliant productwww.osram-os.com © All Rights Reserved.此产品符合欧盟 RoHS 指令的要求;





e