

# Datasheet

# Xitanium isolated Single Current

# Xitanium 40W 0.3/0.35A 115V 230V

Xitanium LED drivers with single current output offer industry leading performance and reliability at optimized cost. They are ideal for high volume applications while delivering to specific requirements. These drivers offer the same level of performance as Xitanium adjustable current linear drivers to ensure high quality of light, but with a specific current setting for optimized performance. Due to the low output current ripple, you can be sure to offer your customers high quality of light without visual flicker and stroboscopic effects.

Xitanium isolated Single Current drivers are ideal for Low Voltage (LV) linear systems. They offer ease of design-in and make the approbation process easier.

#### **Benefits**

- High quality of light assurance of camera and scanner-friendly performance
- High reliability
- Optimized performance at specific output current settings

#### Features

- Low output current tolerance
- Low output ripple current
- Long lifetime at high operating temperature
- Easy current selection via dipswitch
- SELV
- Suitable for Class I luminaires

#### Application

- Offices
- Retail: supermarkets, shopping malls

# Electrical input data

Specification item	Value	Unit	Condition
Rated input voltage range	220240	V <sub>ac</sub>	Performance range
Rated input voltage	230	V <sub>ac</sub>	
Rated input frequency range	5060	Hz	Performance range
Rated input current	0.22	A	@ rated output power @ rated input voltage
Rated input power	45	w	@ 230V @ Full load
Power factor	0.9		@ 230V @ Full load
Total harmonic distortion	15	%	@ 230V @ Full load
Efficiency	89	%	@ 230V @ Full load
Input voltage AC range	198264	V <sub>ac</sub>	Operational range
Input frequency AC range	47.563	Hz	Operational range
Isolation input to output	SELV		

# Electrical output data

Specification item	Value	Unit	Condition
Regulation method	Constant Current		
Output voltage	70115	V <sub>dc</sub>	
Output voltage max.	120	V	Peak voltage at open load
Output current	0.3 / 0.35	A	Selected by dip-switch
Output current tolerance	± 5	%	
Output current ripple LF	≤ 4	%	Ripple = peak / average
Output current ripple HF	≤ 4	%	
Output power	2140	w	

# Electrical data controls input

Specification item	Value	Unit	Condition
Control method	Fixed		

# Logistical data

Specification item	Value
Product name	Xitanium 40W 0.3/0.35A 115V 230V
Order code	8718699657864
Logistic code 12NC	9290 014 87706
EAN3	8718699657871
Pieces per box	20

# Wiring & Connections

Specification item	Value	Unit	Condition
Input wire cross-section	0.51.5	mm <sup>2</sup>	Type250, solid / stranded wire
	1620	AWG	Type250, solid / stranded wire
Input wire strip length	89	mm	
Output wire cross-section	0.51.5	mm <sup>2</sup>	Type250, solid / stranded wire
	1620	AWG	Type250, solid / stranded wire
Output wire strip length	89	mm	
Maximum cable length	600	mm	Total length of wiring including LED module, one way

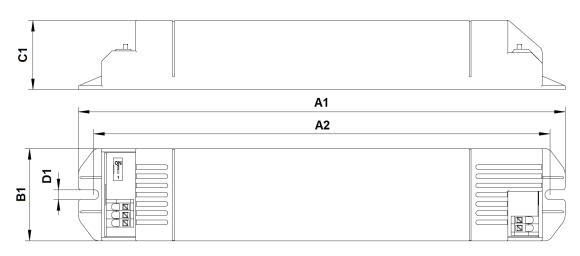


#### Insulation

Insulation	Input	Output
Input		SELV
Output	SELV	

# Dimensions and weight

Specification item	Value	Unit	Condition
Length (A1)	211.5	mm	
Width (B1)	40	mm	
Height (C1)	30	mm	
Fixing hole diameter (D1)	4.2	mm	
Fixing hole distance (A2)	198	mm	
Weight	120	gram	



# Operational temperatures and humidity

Specification item	Value	Unit	Condition
Ambient temperature	-25+50	°C	Higher ambient temperature allowed as long as Tcase-max is not
			exceeded.
Tcase-max	75	°C	Maximum temperature measured at T <sub>case</sub> -point
Tcase-life	75	°C	Measured at T <sub>case</sub> -point
Maximum housing temperature	110	°C	In case of a failure
Relative humidity	1090	%	Non-condensing

# Storage temperature and humidity

Specification item	Value	Unit	Condition
Ambient temperature	-25+85	°C	
Relative humidity	595	%	Non-condensing

#### Lifetime

Specification item	Value	Unit	Condition
Driver lifetime	50,000	hours	Measured temperature at $T_{case}$ -point is $T_{case}$ -life.
			Maximum failures = 10%

# Programmable features

Specification item	Value	Remark	Condition
Set output current (AOC)	Manual	See Design-in guide.	Default output current: = 350 mA
Constant Lumen Over Lifetime (CLO)	No		
DC emergency dimming (DCemDIM)	No		
Corridor mode	No		
Energy metering	No		
Diagnostics	No		

#### Features

Specification item	Value	Remark	Condition
Open load protection	Yes		
Short circuit protection	Yes		Automatic recovering
Over power protection	No		
Hot wiring	No		
Suitable for fixtures with protection class	1		per IEC60598

# **Certificates and standards**

Specification item	Value
Approval marks	CE / EAC / ENEC
Ingress Protection classification (IP)	20

#### Inrush current

Specification item	Value	Unit		Condition
nrush current I <sub>peak</sub>	17	A		Input voltage 230V
nrush current T <sub>width</sub>	270	μs		Input voltage 230V, measured at 50% I <sub>peak</sub>
Drivers / MCB 16A type B	≤ 30	pcs		Indicative value
		МСВ	Rating	Relative number of LED drivers
		В	4A	25%
		В	6A	40%
Ipeak		В	10A	63%
Twidth		В	13A	81%
	В	16A	100% (stated in datasheet)	
	В	20A	125%	
		В	25A	156%
		В	32A	200%
		В	40A	250%
		С	4A	42%
		С	6A	63%
		С	10A	104%
		С	13A	135%
		С	16A	170%

# Driver touch current / protective conductor current

Specification item	Value	Unit	Condition
Typical protective conductor current (ins. Class I)	0.7	mA rms	Acc. IEC61347-1. LED module contribution not included

С

С

С

С

20A

25A

32A

40A

208%

260%

340%

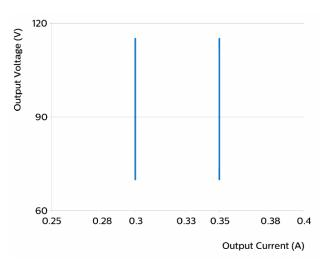
415%

# Surge immunity

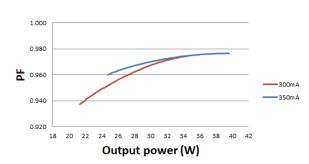
Specification item	Value	Unit	Condition
Mains surge immunity (diff. mode)	1	kV	L-N Acc. IEC61000-4-5. 2 Ohm, 1.2/50us, 8/20us
Mains surge immunity (comm. mode)	2	kV	L/N - PE Acc. IEC61000-4-5. 12 Ohm, 1.2/50us, 8/20us

#### Graphs

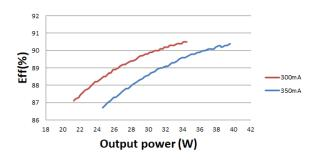
# Operating window



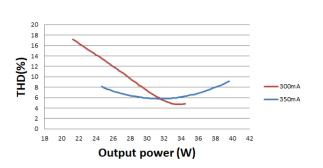
#### Power factor versus output power



#### Efficiency versus output power



#### THD versus output power





©2019 Signify Holding, IBRS 10461, 5600 VB, NL. All rights reserved.

The information provided herein is subject to change without notice. Signify does not give any representation or warranty as to the accuracy or completeness of the information included herein and shall not be liable for any action in reliance thereon. The information presented in this document is not intended as any commercial offer and does not form part of any quotation or contract, unless otherwise agreed by Signify.

Philips and the Philips Shield Emblem are registered trademarks of Koninklijke Philips N.V. All other trademarks are owned by Signify Holding or their respective owners. Date of release: February 13, 2019 v1