► Cylinder Sensor

LY / LS Series



LY-9D-L



LY-11-L





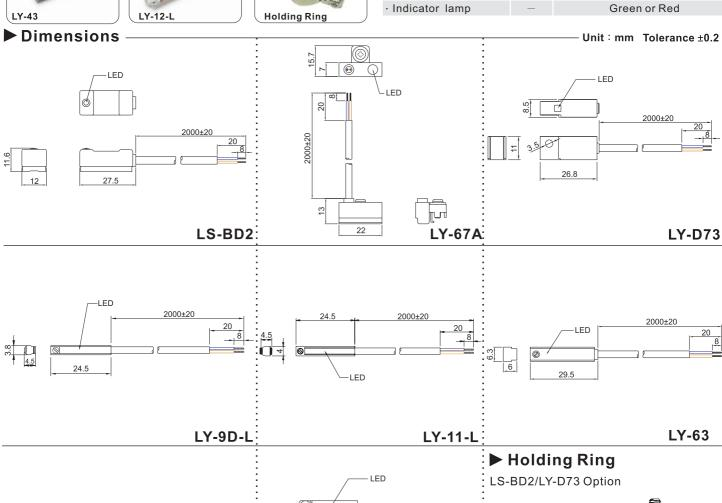


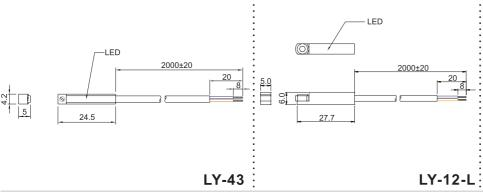


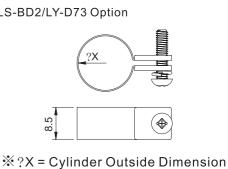


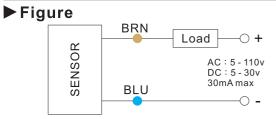
Туре	Unit	High Power	Low Power
\cdot Wiring system three	_	Three wire type	Two wire type
· Load voltage	V	DC 5~30	DC/AC:5-220
· Load current	mΑ	500 max	30 max
· Internal voltage drop.	V	0.5 max	2.5 max
· Temperature range	$^{\circ}\mathbb{C}$	-10~70	
· Delay time	mS	ON+OFF <1	
· Lead wire	M	2	
· Protection degree	_	IP67	
· Output	_	N.O.	
· Indicator Jamn	_	Green or Red	

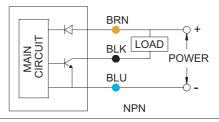
► Switch Specifications of LY / LS Series

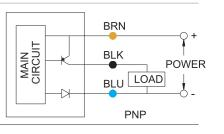














Sensor LY-63



Material:ABSColor:Black

Power Rating:10VA (Max)

Load Current:500mA/30mA DC(Max)

• Load Voltage:5-30VDC/5-220VAC(Max)

• Type:High Power/Low Power

Description

- Cashtec Cylinder Sensors are used to detect the position of pistons in pneumatic cylinders. They are connected directly to the piston through the housing wall. In the tasks of some automation technologies, it is important to recognize the activity processes and positions of pneumatic cylinders correctly. For non-contact, wear-free position detection of a pneumatic cylinder piston position, typically two sensors are used to provide detection in both ways. The sensor features an all-encapsulated design with a metal housing that protects the internal components from hostile environments. The sensor is a reed, which makes this a very versatile alternative for sensing round- or tie-rod type linear actuators. The sensor comes standard with an indicator light that indicates the switching situation. They are extremely reliable even in applications involving severe vibration and shock stress, price competitive, economical, acid-resistant, UL certified and have an oil-proof cable. They are ...acterized by high sensitivity and precise switching, as well having practical mounting technology for pneumatic cylinders.
- The benefits of sensors include general consentience with either "hall effect" or "reed switch" cylinder magnet polarizations, reduction or elimination of double switch points, immunity to higher noise, and elimination of electrical contact wear, further including wide-ranging clamping styles.

Features

1. Load voltage: 5~30 VDC / 5-220 VDC / VAC

Load current: 500mA / 30mA
Internal voltage ...: 2.5V max

4. Temperature Range: -10°C to +70°C

5. Delay time: ON + OFF < 1 mS

6. Wire lead: 2 M

7. Protection degree: IP67

- 8. Output: N.O.
- 9. Cables available wire lead: 2 Meter, 3 Meter
- 10. Accessories round connectors
- 11. Electrical type DC
- 12. Housing material plastic
- 13. Special type (on request) reed switch
- 14. Easy Installation

Application

- LY-67A/LY-67A-1: Can work perfectly with an ultra thin compact clamping cylinder,
- LY-D73/LS-BD2 : Can work perfectly with a round cylinder,
- LY-63: Can work perfectly with a twinrod cylinder and/or a rodless cylinder,
- LY-43/ LY-43-1 : Both can work perfectly with a gripper,
- LY-9D: To fix a sensor onto proper ditch