Panasonic ideas for life

MINIATURE, LOW PROFILE **AUTOMOTIVE RELAY**

CP RELAYS





mm inch

FEATURES

• Low profile

<Height>

PC board terminal type:

9.5 mm .374 inch

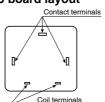
Surface-mount terminal type:

10.5mm .413inch

High capacity

CP Relay provides low profile spacesaving advantages while offering high continuous current of 25 A(1 hour).

- Sealed construction suitable for harsh environments
- Simple footprint pattern enables ease of PC board layout



• "PC board terminal" and "Surface mount terminal" types available

SMD automatic mounting is possible for surface mount terminal types because tube packaging is used.

TYPICAL APPLICATIONS

- Power windows
- · Auto door lock
- Power sunroof
- Memory sheet
- Wiper
- Defogger
- Blower fan
- EPS
- · ABS etc.

SPECIFICATIONS

Contact

Arrangement			1 Form A	1 Form C	
Contact material			AgSnO₂ type		
Initial contact resistance (By voltage drop 6V DC 1A)			Max. 100 mΩ		
Rating	Nominal switching capacity		20 A 14 V DC	20 A 14 V DC (N.O.) 10 A 14 V DC (N.C.)	
	Max. switching voltage		16 V DC		
	Max. carrying current		40 A for 2 minutes 30 A for 1 hour (12 V at 20°C 68°F) 35 A for 2 minutes 25 A for 1 hour (12 V at 85°C 185°F)		
	Min. switching capacity#1		1 A 12 V DC		
	Mechanical (at 120cpm)		10 ⁷		
Expected life (min. operations)	Electrical (at 6cpm)	Resistive load	Min. 10 ^{5*1}		
		Motor load	Min. 2×10 ^{5*2}		
		WICIOI IOAU	Min. 10 ^{5*3}		
		Lamp load	Min. 10 ^{5*4}		
	*	•			

Coil

Nominal operating power	640 mW

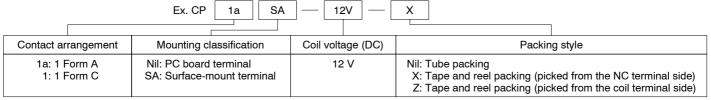
^{#1} This value can change due to the switching frequency, environmental conditions, and desired reliability level, therefore it is recommended to check this with the

Characteristics

Max. operating speed (at rated load)			6cpm	
Initial insulation resistance*5			Min. 100MΩ (at 500 V DC)	
Initial	Between open contacts		500 Vrms for 1min.	
breakdown voltage*6	Between contact and coil		500 Vrms for 1min.	
Operate time*7			Max. 10ms (at 20°C 68°F)	
Release time (without diode)*7 (at nominal voltage)		Max. 10ms (at 20°C 68°F)		
Shock resistance		Functional*8	Min. 100 m/s ² {10 G}	
		Destructive*9	Min. 1,000 m/s ² {100 G}	
Vibration resistance		Functional*10	10 Hz to 100 Hz, Min.44.1 m/s ² {4.5 G}	
		Destructive	10 Hz to 500 Hz, Min.44.1 m/s² {4.5 G}	
Conditions in case of operation, transport and storage*11 (Not freezing and condensing at low temperature)		Ambient temp	-40°C to +85°C -40°F to +185°F	
		Humidity	5% R.H. to 85% R.H.	
Mass		Approx. 4g .14 oz		

- At nominal switching capacity, operating frequency: 1s ON, 9s OFF
- N.O.: at 5A (steady), 25A (inrush)/N.C.: at 20A (brake) 14V DC, operating frequency: 0.5s ON, 9.5s OFF
 At 20A 14V DC (Motor lock), operating frequency: 0.5s ON, 9.5s OFF
 N.O.: at 5A (steady), 40A (inrush)14V DC, operating frequency: 1s ON, 14s OFF
- Measurement at same location as "Initial breakdown voltage" section
- Detection current: 10mA
- Excluding contact bounce time
- Half-wave pulse of sine wave: 11ms; detection time: 10µs
- Half-wave pulse of sine wave: 6ms
- *10 Detection time: 10μs
- ****Refer to 6. Conditions for operation, transport and storage mentioned in AMBIENT ENVIRONMENT (p. 19, Relay Technical Information).

ORDERING INFORMATION



- Notes: 1. Tube packing: Carton (Tube): 40 pcs.; Case: 1,000 pcs. * PC board terminal type only.

 2. Tape and reel packing: Carton (Tape and reel): 300 pcs.; Case: 900 pcs. * Surface-mount terminal type only.
 - 3. Surface-mount terminal type is available only for 1 form C contact arrangement.

TYPES

1. PC board terminal type

Contact arrangement	Coil voltage	Part No.	
1 Form A	12V DC	CP1a-12V	
1 Form C	12V DC	CP1-12V	

2. Surface mount terminal type

Contact arrangement	Coil voltage*1	Part No.	
1 Form C	12V DC	CP1SA-12V-X	
1 Form C	12V DC	CP1SA-12V-Z	

Notes:

- 1. *1 24V DC type is also available by request. Please contact us for details.
- 2. Tape and reel packing symbol "-z" or "-x" are not marked on the relay.

COIL DATA (at 20°C 68°F)

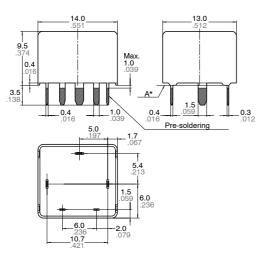
Nominal voltage, V DC	Pick-up voltage, V DC (Initial)	Drop-out voltage, V DC (Initial)	Coil resistance Ω	Nominal operating current mA	Nominal operating power mW	Usable voltage range, V DC
12	Max. 7.2	Min. 1.0	225±10%	53.3±10%	640	10 to 16

^{*} Other pick-up voltage types are also available. Please contact us for details.

mm inch **DIMENSIONS**

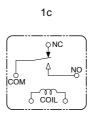
1. PC board terminal type

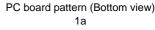


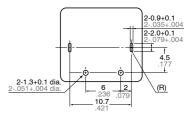


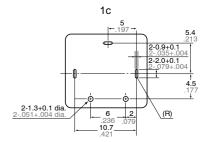
Schematic (Bottom view)











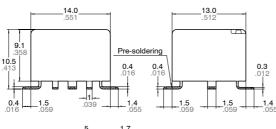
Dimension: General tolerance

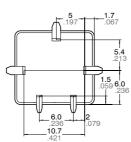
Max. 1mm .039 inch: ±0.1 ±.004 1 to 3mm .039 to .118 inch: $\pm 0.2 \pm .008$ Min. 3mm .118 inch: ±0.3 ±.012

^{*} Dimensions (thickness and width) of terminal specified in this catalog is measured before pre-soldering. Intervals between terminals is measured at A surface level.

2. Surface mount terminal type

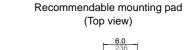


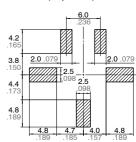




Schematic o NC

COIL



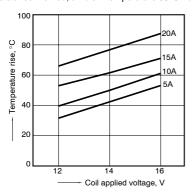


Dimension: General tolerance

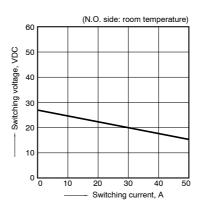
Max. 1mm .039 inch: ±0.1 ±.004 1 to 3mm .039 to .118 inch: $\pm 0.2 \pm .008$ Min. 3mm .118 inch: $\pm 0.3 \pm .012$

REFERENCE DATA

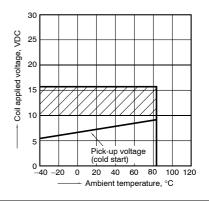
1. Coil temperature rise Sample: CP1-12V, 6pcs Point measured : Inside the coil Contact carrying current, 5A, 10A, 15A, 20A Resistance method, ambient temperature 85°C 185°F



2. Max. switching capability (Resistive load)

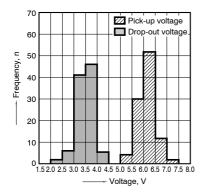


3. Ambient temperature and operating voltage range

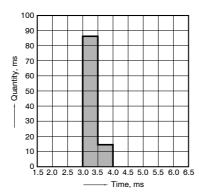


4. Distribution of pick-up and drop-out voltage Sample: CP1-12V, 100pcs

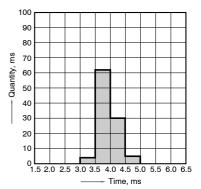
Ambient temperature : 20°C 68°F



5. Distribution of operate time Sample: CP1-12V, 100pcs Ambient temperature : 20°C 68°F



6. Distribution of release time Sample: CP1-12V, 100pcs Ambient temperature : 20°C 68°F * With diode



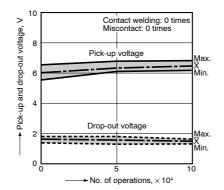
7-(1). Electrical life test (at rated load)

Sample : CP1-12V Quantity : n = 4 (NC = 2, NO = 2) Load : Resistive load (NC side : 10A 14 V DC,

NO side : 20 A 14 V DC)

Operating frequency : ON 1s, OFF 9s

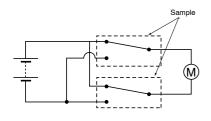
Ambient temperature : Room temperature

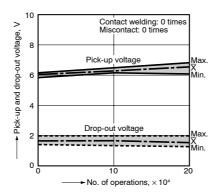


7-(2). Electrical life test (Motor free)

Sample: CP1-12V, 3pcs. Load: 5A, Inrush 25A, Brake current 15A, Power window motor load (Free condition). Operating frequency: (ON: OFF = 0.5s: 9.5s) Ambient temperature: Room temperature

Circuit:

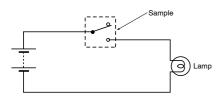


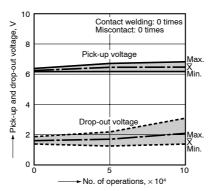


7-(3). Electrical life test (Lamp load)

Sample : CP1-12V, 3pcs.
Load : 5A, Inrush 40A, 14VDC lamp load
Operating frequency : (ON : OFF = 1s : 14s)
Ambient temperature : Room temperature

Circuit:





For Cautions for Use, see Relay Technical Information.