



Datasheet

Xitanium Prog/Prog+ LED Xtreme drivers

Xitanium 300W 1.5A Prog+ GL-R sXt

Xitanium Prog/Prog+ LED Xtreme drivers

Philips Xitanium Prog/Prog+ Programmable LED drivers are specifically designed to deliver the highest performance, protection and configurability. The portfolio offers both central and standalone dimming protocols further increasing the energy savings and CO2 reductions achieved with LED lighting. The Xtreme technology ensures maximum robustness and protection combined with a very long lifetime.

Benefits

- Ultimate robustness, offering peace of mind and lower
 maintenance costs
- Fully programmable LED-drivers designed for the new digital and connected lighting world
- Extended diagnostics via MultiOne
- Easy to design-in, configure and install
- Energy savings through high efficiency and via multiple dimming options

Features

- High surge protection (CM/DM)
- Long lifetime and robust protection against moisture, vibration and temperature
- Configurable operating windows (AOC)
- Multiple control interfaces: DALI, 1-10V (Prog+ : also AmpDim)
- Autonomous dimming via integrated DynaDimmer
- Suitable for DC operation
- Thermal protection for driver and for module (MTP)
- Constant Light Output (CLO)
- Adjustable Start-up Time (AST)
- End-Of-Life indicator (EOL)

Application

- Road and street lighting
- Area lighting
- Industrial lighting

Electrical input data

Specification item	Value	Unit	Condition
Specification item	value	Offic	Condition
Nominal input voltage	120277	V _{ac}	performance range
Nominal input frequency	5060	Hz	
Nominal input current	1.42	A	@230V @ full load
Max. input current	3.03	A	@ minimum input voltage AC
Input voltage	230	V _{ac}	
Nominal input power	330	W	@230V @ full load
Power factor	≥ 0.98		@ full load. See graph.
Total harmonic distortion	≤ 10	%	@ full load. See graph.
Efficiency	94	%	@230V @ full load
Nominal input voltage DC	186250	V _{dc}	
Input voltage AC	108305	V _{ac}	Operational range
Input frequency AC	4566	Hz	Operational range
Input voltage DC	168275	V _{dc}	Maximum permissible range
Standby power	0.45	W	
Isolation Input to Output	Basic		

Electrical output data

Specification item	Value	Unit	Condition
Regulation method	Constant Current		
Output voltage	80280	V _{dc}	
Output voltage max.	300	V	Peak voltage at open load
Output current	0.11.5	A	Full output current setting
Output current min programmable	350	mA	
Output current min dimming	100	mA	
Output current tolerance	± 5	%	
Output current ripple LF	≤ 15	%	Ripple = peak / average
Output current ripple HF	≤ 15	%	
Output power	8300	W	Full output

Electrical data controls input

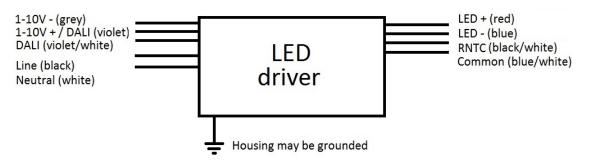
Specification item	Value	Unit	Condition
Control method	1-10V, AmpDim, DALI, Dynadimme	er	Output current amplitude dimming, DALI acc. IEC62386-102/207; 1-10V acc. IEC60929
Dimming range	10100	%	Default range
Galvanic Isolation	Basic		

Logistical data

Specification item	Value
Product name	Xitanium 300W 1.5A Prog+ GL-R sXt
Order code	871869643678300
Logistic code 12NC	9290 007 12703
EAN3	
Pieces per box	6

Wiring & Connections

	1		
Specification item	Value	Unit	Condition
Input wire cross-section	0.82	mm²	solid wire, double-insulated
	18	AWG	solid wire, double-insulated
Input wire strip length	812	mm	
Output wire cross-section	0.82	mm ²	solid wire, double-insulated
	18	AWG	solid wire, double-insulated
Output wire strip length	812	mm	
Maximum cable length	10000	mm	Total length of wiring including LED module, one way
Maximum NTC output cable length	0.6	m	

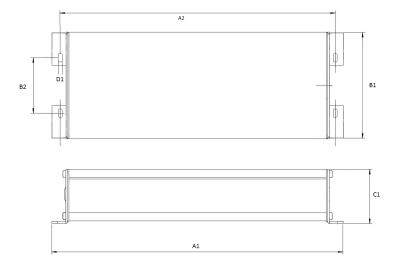


Insulation

Insulation	Mains	LED + NTC	DALI/1-10V	Housing
Mains		Basic	Basic	Double
LED + NTC	Basic		Basic	Basic
DALI/1-10V	Basic	Basic		Double
Housing	Double	Basic	Double	

Dimensions and weight

Specification item	Value	Unit	Condition
Length (A1)	240.5	mm	
Width (B1)	118.3	mm	
Width (B2)	57	mm	
Height (C1)	38.2	mm	
Fixing hole diameter (D1)	4.5	mm	
Fixing hole distance (A2)	225	mm	
Weight	1600	gram	



Operational temperatures and humidity

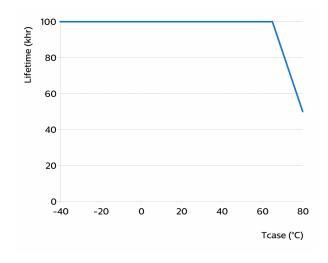
Specification item	Value	Unit	Condition
Ambient temperature	-40+55	°C	Higher ambient temperature allowed as long as Tcase-max is not exceeded.
Starting Ambient temperature	-40+55	°C	
Tcase-max	80	°C	Maximum temperature measured at T _{case} -point
Tcase-life	65	°C	Measured at T _{case} -point
Maximum housing temperature	110	°C	In case of a failure
Relative humidity	1090	%	Non-condensing

Storage temperature and humidity

Specification item	Value	Unit	Condition
Ambient temperature	-40+80	°C	
Relative humidity	595	%	Non-condensing

Lifetime

Specification item	Value	Unit	Condition
Driver lifetime	100,000	hours	Measured temperature at T _{case} -point is T _{case} -life.
			Maximum failures = 10%



Programmable features

Specification item	Value	Remark	Condition
Set output current (AOC)	Programmable	See Design-in guide.	Default output current: = 1000 mA
LED module temperature derating (MTP)	Yes		
Constant Lumen Over Lifetime (CLO)	Yes		
DC emergency dimming (DCemDIM)	No		Driver will not automatically dim when DC input voltage is
			applied. Programmed AOC value will be maintained.
Diagnostics	Yes		
Adjustable Light Output ALO	Yes		
Ampdim	Yes		
Adjustable Start-up Time AST	Yes		
1-10V minimum dim level	Yes		
Integrated Dynadimmer	Yes		
End Of Life indicator	Yes		

Features

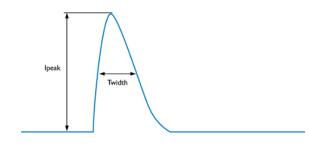
Specification item	Value	Remark	Condition
Open load protection	Yes		Automatic recovering
Short circuit protection	Yes		Automatic recovering
Over power protection	Yes		Automatic recovering
Hot wiring	No		
Suitable for fixtures with protection class	I and II		per IEC60598
Over temperature protection driver	Yes		Automatic recovering
Overheating protection	Yes		Automatic recovering

Certificates and standards

Specification item	Value
Approval marks	CB / CE / CSA / ENEC / UL
Ingress Protection classification	

Inrush current

Specification item	Value	Unit	Condition
Inrush current I _{peak}	170	A	Input voltage 230V
Inrush current T _{width}	220	μs	Input voltage 230V, measured at 50% I _{peak}
Drivers / MCB 16A type B	≤ 3	pcs	



МСВ	Rating	Relative number of LED drivers
В	10A	63%
В	13A	81%
В	16A	100% (stated in datasheet)
В	20A	125%
В	25A	156%
С	10A	104%
С	13A	135%
С	16A	170%
С	20A	208%
С	25A	260%

Driver touch current

Specification item	Value	Unit	Condition
Typical touch current	< 0.7	mA peak	Acc. IEC61347-1. LED module contribution not included

Surge immunity

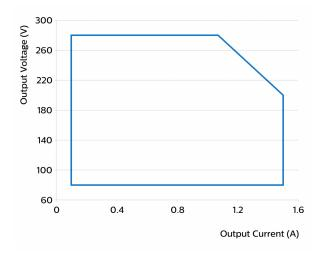
Specification item	Value	Unit	Condition
Mains surge immunity (diff. mode)	4	kV	Acc. IEC61000-4-5. 2 Ohm, 1.2/50us, 8/20us
Mains surge immunity (comm. mode)	4	kV	Acc. IEC61000-4-5. 12 Ohm, 1.2/50us, 8/20us
Control surge immunity (diff. mode)	1	kV	Acc. IEC61000-4-5. 2 Ohm, 1.2/50us, 8/20us
Control surge immunity (comm. mode)	4	kV	Acc. IEC61000-4-5. 12 Ohm, 1.2/50us, 8/20us
DALI surge immunity (comm. mode)	4	kV	DALI - L/N acc. IEC61000-4-5. 12 Ohm, 1.2/50us, 8/20us

Additional information

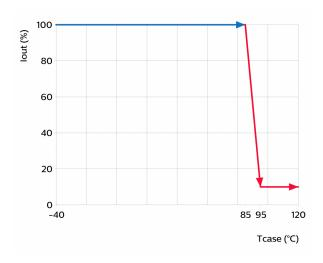
Specification item	Default setting	Remark	Condition
AOC	1500	mA	
ALO	OFF		
CLO	OFF		
МТР	ON		
Dynadimmer	OFF		
AST	OFF		
EOL	OFF		
1-10V	ON		

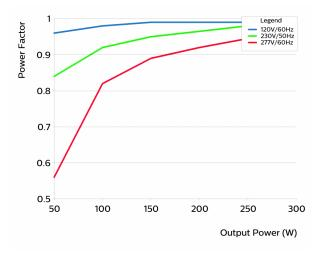
Graphs

Operating window

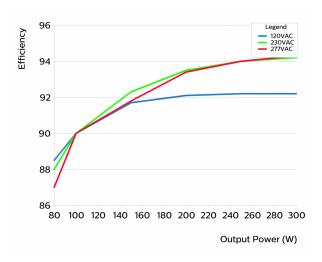


Thermal Guard

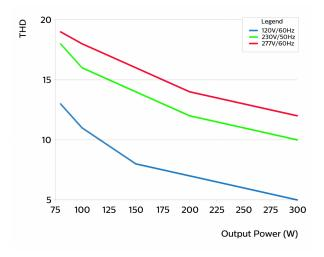




Efficiency versus output power



THD versus output power



Output current versus Dim Voltage



Notes

Installation & Application Notes:

- 1: By factory default, the 1-10V interface is enabled and DALI interface is disabled. These controls are mutually exclusive.
- 2: Integrated Dynadimmer cannot be overruled by DALI. These controls are mutually exclusive.
- 3: Driver is for built-in use only and must not be exposed to the elements such as snow, water and ice or to any other chemical agent which can be expected to have an adverse effect on the driver (e.g. corrosive environments). It is the responsibility of both luminaire manufacturer and installer to prevent exposure. Common sense needs to be used in order to define the proper luminaire or application IP rating.
- 4: Suitable for UL Damp & Dry locations
- 5: IEC: driver housing is allowed to be connected to accessible insulation Class II luminaire parts. Driver is suitable for insulation Class I and II applications.
- 6: Standard lead length on all wires: 275 +/- 30mm solid copper. Insulation rating: 105°C/600V.
- 7: Driver complies with the requirements of UL, CSA, CE, ENEC, CISPR15, FCC 47CFR15 Class A



©2016 Philips Lighting B.V.

All rights reserved. Reproduction in whole or in part is prohibited without the prior written consent of the copyright owner. The information presented in this document does not form part of any quotation or contract, is believed to be accurate and reliable and may be changed without notice. No liability will be accepted by the publisher for any consequence of its use. Publication thereof does not convey nor imply any license under patent- or other industrial or intellectual property rights. Data subject to change.

Date of release: December 8, 2016