



# Datasheet

# Xitanium LED drivers - linear LV isolated FO

Xitanium 36W 0.3-1A 54V 230V

#### Offering flexibility and differentiation opportunities

Xitanium LED drivers are designed to operate LED solutions for general lighting application such as linear lighting for office and industry applications. Flexibility and differentiation possibilities in luminaire design is assured thanks to application-oriented operating windows. High reliability underpinned by 5 year warranty is enhanced by specific features that protect the connected LED module, e.g reduced ripple current and thermal derating. Most drivers feature central DC operation.

#### **Benefits**

- Flexibility and differentiation opportunities
- Freedom of interchangeability by addressing market standards
- Assurance of camera and scanner friendly performance
- Flicker- and noise free dimming
- "One-stop shop" for OEMs

### **Features**

- Application oriented operating windows
- LEDset addressing the new interface standard for LED modules and LED drivers
- 'real 21mm' height
- Low ripple output current (4%)
- Amplitude modulation (AM) dimming of Touch & DALI LED drivers
- Complete portfolio offering:
- Power ratings: 17W, 36W, 75W, 110W and 150W
- isolated and non-isolated drivers
- DALI programmable
- DALI, 1-10V dimmable
- fixed output versions
- Industry extreme (iXt) versions available

### **Application**

• office, industry and retail

# Electrical input data

Specification item	Value	Unit	Condition
Rated input voltage range	220240	V <sub>ac</sub>	Performance range
Rated input voltage	230	V <sub>ac</sub>	
Rated input frequency range	5060	Hz	Performance range
Rated input current	0.2	A	@ rated output power @ rated input voltage
Rated input power	41	W	@ rated output power @ rated input voltage
Power factor	≥ 0.9		@ rated output power @ rated input voltage
Total harmonic distortion	≤ 20	%	@ rated output power @ rated input voltage
Efficiency	≥ 88	%	@ rated output power @ rated input voltage
Rated input voltage DC range	186250	V <sub>dc</sub>	Performance range
Rated input current DC range	≤ 0.18	A <sub>dc</sub>	Performance range
Input voltage AC range	202254	V <sub>ac</sub>	Operational range
Input frequency AC range	47.563	Hz	Operational range
Input voltage DC range	168275	V <sub>dc</sub>	Operational range
Isolation input to output	SELV		

# **Electrical output data**

Specification item	Value	Unit	Condition
Regulation method	Constant Current		
Output voltage	2754	V <sub>dc</sub>	
Output voltage max.	60	V	Peak voltage at open load
Output current	0.31	A	Full output current setting
Output current tolerance	± 5	%	
Output current ripple LF	≤ 4	%	Ripple = peak / average
Output current ripple HF	≤ 15	%	
Output power	1137	W	Full output

# Electrical data controls input

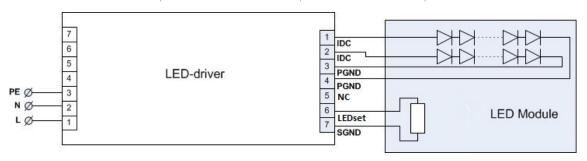
Specification item	Value	Unit	Condition
Control method	Fixed		
Galvanic Isolation	No		

# Logistical data

Specification item	Value
Product name	Xitanium 36W 0.3-1A 54V 230V
Order code	871869646887600
Logistic code 12NC	9290 009 58706
EAN3	8718696468883
Pieces per box	24

# Wiring & Connections

Specification item	Value	Unit	Condition
Input wire cross-section	0.51.5	mm²	WAGO744, solid wire
	1620	AWG	WAGO744, solid wire
Input wire strip length	89	mm	
Output wire cross-section	0.51.5	mm²	WAGO744, solid wire
	1620	AWG	WAGO744, solid wire
Output wire strip length	89	mm	
Maximum cable length	4000	mm	Total length of wiring including LED module, one way

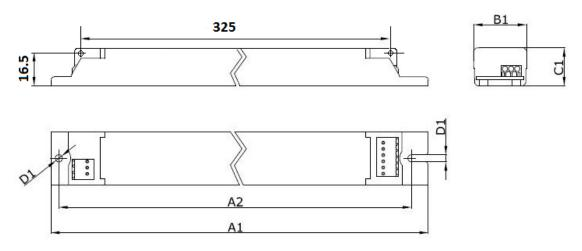


# Insulation

Insulation	input	output	LEDset	housing
input		Re-inforced	Re-inforced	Basic
output	Re-inforced		Basic	Basic
LEDset	Re-inforced	Basic		Basic
housing	Basic	Basic	Basic	

### Dimensions and weight

Specification item	Value	Unit	Condition
Length (A1)	360	mm	
Width (B1)	30	mm	
Height (C1)	21	mm	
Fixing hole diameter (D1)	4.1	mm	
Fixing hole distance (A2)	350	mm	
Weight	250	gram	



# Operational temperatures and humidity

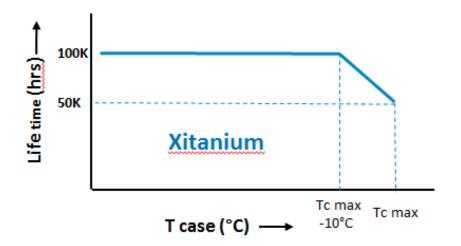
Specification item	Value	Unit	Condition
Ambient temperature	-20+50	°C	Higher ambient temperature allowed as long as Tcase-max is not
			exceeded.
Tcase-max	75	°C	Maximum temperature measured at T <sub>case</sub> -point
Tcase-life	75	°C	Measured at T <sub>case</sub> -point
Maximum housing temperature	110	°C	In case of a failure
Relative humidity	1090	%	Non-condensing

# Storage temperature and humidity

Specification item	Value	Unit	Condition
Ambient temperature	-25+85	°C	
Relative humidity	595	%	Non-condensing

#### Lifetime

Specification item	Value	Unit	Condition
Driver lifetime	50,000	hours	Measured temperature at T <sub>case</sub> -point is T <sub>case</sub> -life.
			Maximum failures = 10%
Mains switching cycles	> 100.000	switches	See Design-in guide for detailed explanation



### **Programmable features**

Specification item	Value	Remark	Condition
Set output current (AOC)	LEDset	See Design-in guide.	Default output current: ≤ 300 mA
LED module temperature derating (MTP)	No		
Constant Lumen Over Lifetime (CLO)	No		
DC emergency dimming (DCemDIM)	No		
Corridor mode	No		
Energy metering	No		
Diagnostics	No		

### **Features**

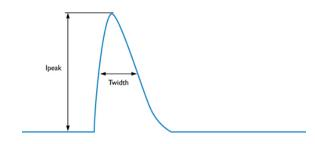
Specification item	Value	Remark	Condition
Open load protection	Yes		Automatic recovering
Short circuit protection	Yes		Automatic recovering
Over power protection	Yes		Automatic recovering
Hot wiring	No		
Suitable for fixtures with protection class	I and II		per IEC60598

### **Certificates and standards**

Specification item	Value
Approval marks	CE / ENEC
Ingress Protection classification	20

#### Inrush current

Specification item	Value	Unit	Condition
Inrush current I <sub>peak</sub>	13	A	Input voltage 230V
Inrush current T <sub>width</sub>	270	μs	Input voltage 230V, measured at 50% I <sub>peak</sub>
Drivers / MCB 16A type B	≤ 24	pcs	



МСВ	Rating	Relative number of LED drivers
В	10A	63%
В	13A	81%
В	16A	100% (stated in datasheet)
В	20A	125%
В	25A	156%
С	10A	104%
С	13A	135%
С	16A	170%
С	20A	208%
С	25A	260%

# Driver touch current / protective conductor current

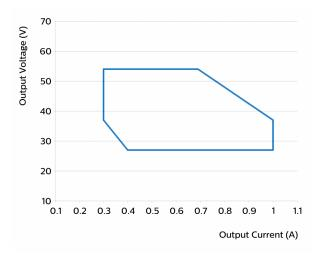
Specification item	Value	Unit	Condition
Typical touch current (ins. Class II)	< 0.3	mA peak	Acc. IEC61347-1. LED module contribution not included

# Surge immunity

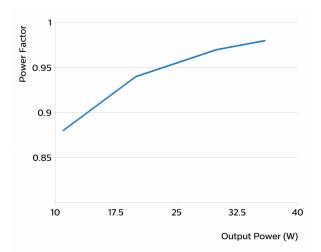
Specification item	Value	Unit	Condition
Mains surge immunity (diff. mode)	1	kV	Acc. IEC61000-4-5. 2 Ohm, 1.2/50us, 8/20us
Mains surge immunity (comm. mode)	2	kV	Acc. IEC61000-4-5. 12 Ohm, 1.2/50us, 8/20us

### Graphs

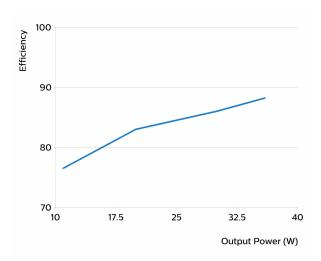
# Operating window

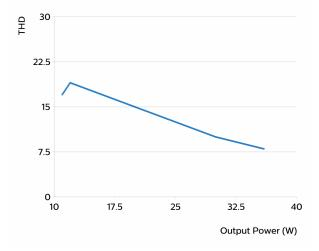


### Power factor versus output power



# Efficiency versus output power







©2017 Philips Lighting Holding B.V. All rights reserved.

This document contains information relating to the Philips Lighting portfolio, intended for companies who may be interested in developing their product offering. Note that the information provided is subject to change. Philips Lighting does not give any representation or warranty as to the accuracy or completeness of the information included herein and shall not be liable for any action in reliance thereon. The information presented in this document is not intended as any commercial offer and does not form part of any quotation or contract.

Date of release: October 9, 2017 v3