

# Datasheet

Xitanium Outdoor LV LED Drivers Adjustable Current Independent Xitanium 185W 3.0-3.8A AOC 230V 1220

Xitanium LV LED adjustable current drivers are specifically designed for maximum reliability and core flexibility in low voltage outdoor applications. With superior surge protection, these durable, independently housed drivers deliver consistent, high performance to luminaires even after multiple indirect lightning strikes – an ideal solution for OEMs that need reliable, adjustable output in a rugged independent form factor.

# Benefits

- Low voltage/high current output fits the application of LED strings connecting in parallel
- IP rated housing could be put into a gearbox without fully sealed
- Quick solution without luminaries re-design (perfect for tunnel lighting application)
- AOC (Adjustable Output Current) gives the full flexibility to output different currents to spec-in different projects
- Easy adjustment of output current/voltage by only one screwdriver
- Robust specifications for moisture, vibration and extreme temperature protection
- $\cdot$  Consistent quality of light over life cycle

# Features

- Robust anti-surge protection
- $\cdot$  Outrush current limitation to protect module
- Adjustable output current with wide window
- $\cdot$  High lifetime warrantee at Tc Max and Tc Lifetime

# Applications

- Road and street lighting
- $\cdot$  Area and flood lighting
- Tunnel lighting
- High-bay lighting

# Electrical input data

Specification item	Value	Unit	Condition
Nominal Input Voltage	220240	V <sub>ac</sub>	
put Voltage AC	198264	V <sub>ac</sub>	Performance range
peration Voltage AC	110305	V <sub>ac</sub>	Safety operation
ominal Input Frequency	5060	Hz	
put Frequency AC	4763	Hz	Maximum permissible range
ominal Input Current	0.830.91	А	220V240V atfull load
aximum Input Current	1.12	A	At 202V
minal Input Power	205	W	At 230V at full load
ower Factor	0.95		At 230V at full load
otal Harmonic Distortion	<10	%	At 230V at full load
ficiency	91.5	%	At 230V at full load

# Electrical Output data

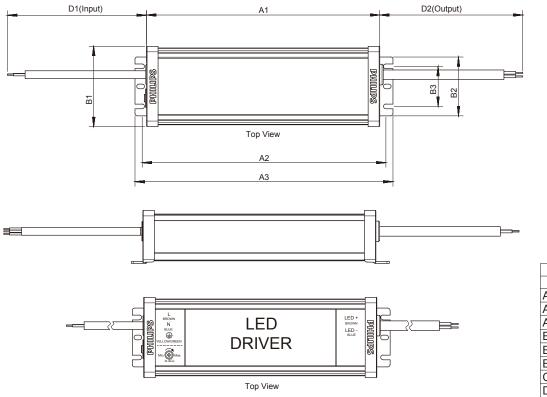
Specification item	Value	Unit	Condition
Regulation Method	Constant Current		
Output Voltage	3448	V <sub>dc</sub>	
Output Voltage Max	70	V <sub>dc</sub>	Peak voltage at open circuit
Output Current	3.03.8	A	Performance range
Output Current Tolerance	5	%	At max. output currentt, Ta=25 °C
Output Current Ripple LF	5	%	Ripple = peak / average, at<1kHz
Output Power	185	W	At full load
Galvanic Isolation	Yes		Double; 3750V

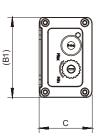
# Electrical data controls input

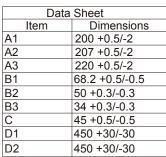
Specification item	Value	Unit	Condition
Control Method	N/A	V	
Digital Interface	N/A		According 2.0 specifications
Mains Control	N/A		Can be configured via MultiOne
Time-based Integrated Control	N/A		Can be configured via MultiOne
Dimming Range	N/A	%	

# Wiring & Connections

Specification item	Value	Unit	Condition
Input Wire Size	1.0	mm²	3-wire cable; 300V/500V rating or higher
Output Wire Size	1.5	mm²	2-wire cable; 300V/500V rating or higher
Input & Output Wire Length	450±30	mm	Out of enclosure
Control Wire Size	N/A	mm	N/A
Control Wire Length	N/A	mm	







#### **CE** Isolation

	Input Wires	Output Wires	Chassis
Input Wires	N/A	Double	Basic
Output Wires	Double	N/A	Basic
Chassis	Basic	Basic	N/A

# **Operational Temperature and Humidity**

Specification item	Value	Unit	Condition
Ambient Temperature	-40+55	°C	
Tcase Maximum	85	°C	Measured at Tc-point
Tcase Life	75	°C	Measured at Tc-point
Tcase Cut-Off	90	°C	Power to LEDs is reduced

#### Storage Temperature and Humidity

Specification item	Value	Unit	Condition
Ambient Temperature	-40+80	°C	

## Lifetime

Specification item	Value	Unit	Condition
Lifetime	100,000	Hours	At T <sub>case</sub> Life; Survival rate = 90%

## **Programmable Features**

Specification item	Value	Remark	Condition
Adjustable Output Current (AOC)	N/A		See Design-In Guide
LED Module Temperature Derating (MTP)	N/A		
Constant Lumen Output (CLO)	N/A		
DC Emergency Dimming (DCEmDIM)	N/A		
Corridor Mode	N/A		
Energy Metering	N/A		
Diagnostics	N/A		

## Features

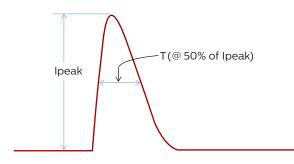
Specification item	Value	Remark	Condition
Over Temperature Protection	Yes	Dim Down	Automatic Recovery
Open Circuit Protection	Yes		Automatic Recovery
Short Circuit Protection	Yes		Automatic Recovery
Over Power Protection	Yes		
Hot Wiring	N/A		
Suitable for fixtures with Protection Class	Class I		

# **Certificates and Standards**

Specification item	Value
Approval Marks	CE / CB / CCC
Ingress Protection Rating	IP65

#### Inrush current

Specification item	Value	Unit	Condition
Inrush Current Ipeak	62	А	At 230Vac
Inrush Current Twidth	684	μs	At 230Vac, measured at 50% Ipeak
Drivers per MCB 16A Type B	4	pcs	



# Earth Leakage Current

Specification item	Value	Unit	Condition
Typical Touch Current	2	mApk	Meets IEC 60598; LED module not included

# Surge Capability

Specification item	Value	Unit	Condition
Mains Surge Capability Differential Mode	4	KV	L-N, 20hm
Mains Surge Capability Common Mode	6	KV	L/N-GND, 120hm

## Wiring & Connections

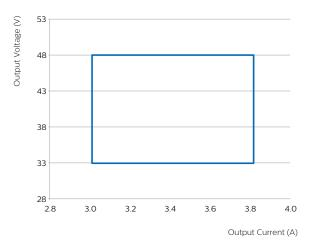
Specification item	Value	Unit	Condition
Length overall	220	mm	
Width overall	68.2	mm	
Height overall	50	mm	
Mounting Holes Distance	207	mm	
Mounting Holes Width	34	mm	
Mounting Holes Size	4	mm	For M4 with max head diameter of 10mm
Weight	920	g	

## Logistical Data

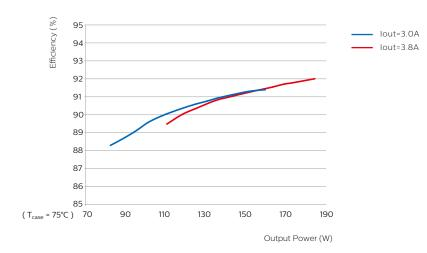
Specification item	Value		
Product Name	Xitanium 185W 3.0-3.8A AOC 230V 1220		
Logistics Code 12NC	929001408180		
Pieces per Box	10		

#### Graphs

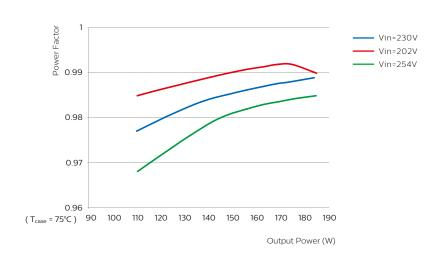
## Operating window

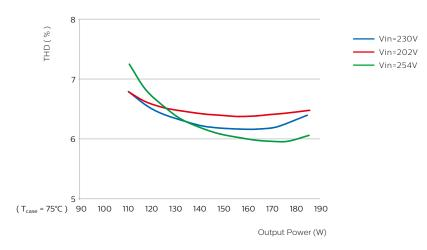


#### Efficiency versus output power

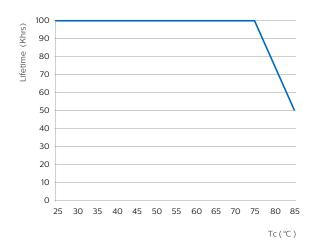


#### Power factor versus output power





#### Lifetime vs Tcase





©2016 Koninklijke Philips Electronics N.V.

All rights reserved. Reproduction in whole or in part is prohibited without the prior written consent of the copyright owner. The information presented in this document does not form part of any quotation or contract, is believed to be accurate and reliable and may be changed without notice. No liability will be accepted by the publisher for any consequence of its use. Publication thereof does not convey nor imply any license under patent- or other industrial or intellectual property rights. Data subject to change.

Date of release: December 02, 2016