





Datasheet

CertaDrive LED drivers - spot- and downlight

CertaDrive 6W 0.15A 40V LPF I 230V

Affordable and reliable LED Drivers

Affordable LED Driver range offering Philips reliability. The CertaDrive range is compatible with COB and mid-power LEDs from any LED manufacturer.

Benefits

- Driver design based on Philips experience and knowledge of conventional fluorescent and HID technologies
- Various power wattage Drivers that are related to the lumen packages/applications
- Fixed output Drivers
- Independent-version housing design for stand-alone installations

Features

- Small, super compact dimensions
- \bullet Specific, optimized output current and voltage
- 30,000 hours lifetime
- Fast Time to Market
- Low ripple current

Application

- Public buildings (airports, cinemas, theaters, exhibition halls...)
- Retail (supermarkets, shops
- Office

Electrical input data

	1	l	
Specification item	Value	Unit	Condition
Nominal input voltage	220240	V _{ac}	performance range
Nominal input frequency	5060	Hz	
Nominal input current	0.06	A	@230V @ full load
Input voltage	230	V _{ac}	
Nominal input power	8	W	@230V @ full load
Power factor	≥ 0.55		@ full load. See graph.
Efficiency	78	%	@230V @ full load
Input voltage AC	202254	V _{ac}	Operational range
Input frequency AC	47.563	Hz	Operational range
Isolation Input to Output	SELV		

Electrical output data

Specification item	Value	Unit	Condition
Regulation method	Constant Current		
Output voltage	3240	V _{dc}	
Output voltage max.	60	V	Peak voltage at open load
Output current	0.15	Α	Full output current setting
Output current tolerance	± 10	%	@230V @ full load
Output current ripple LF	≤ 5	%	Ripple = peak / average
Output power	4.86	W	Full output

Electrical data controls input

Specification item	Value	Unit	Condition	
Control method	Fixed			
Galvanic Isolation	SELV			

Logistical data

Specification item	Value
Product name	CertaDrive 6W 0.15A 40V LPF I 230V
Order code	
Logistic code 12NC	9290 014 11780
EAN3	
Pieces per box	60

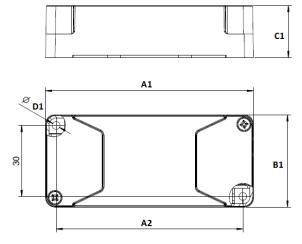
Wiring & Connections

Specification item	Value	Unit	Condition
nput wire cross-section	0.21.5	mm ²	WAGO250 (3.5 mm), solid / stranded wire
	1624	AWG	WAGO250 (3.5 mm), solid / stranded wire
Input wire strip length	8.59.5	mm	
Output wire cross-section	0.21.5	mm ²	WAGO250 (3.5 mm), solid / stranded wire
	1624	AWG	WAGO250 (3.5 mm), solid / stranded wire
Output wire strip length	8.59.5	mm	
Maximum cable length	600	mm	Total length of wiring including LED module, one way



Dimensions and weight

Specification item	Value	Unit	Condition
Length (A1)	88	mm	
Width (B1)	39	mm	
Height (C1)	22	mm	
Fixing hole diameter (D1)	3.3	mm	
Fixing hole distance (A2)	79	mm	
Weight	45	gram	



Operational temperatures and humidity

Specification item	Value	Unit	Condition
Ambient temperature	+0+45	°C	Higher ambient temperature allowed as long as Tcase-max is not
			exceeded.
Tcase-max	75	°C	Maximum temperature measured at T _{case} -point
Tcase-life	65	°C	Measured at T _{case} -point
Maximum housing temperature	130	°C	In case of a failure
Relative humidity	1090	%	Non-condensing

Storage temperature and humidity

Specification item	Value	Unit	Condition
Ambient temperature	-25+85	°C	
Relative humidity	595	%	Non-condensing

Lifetime

Specification item	Value	Unit	Condition
Driver lifetime	30,000	hours	Measured temperature at T_{case} -point is T_{case} -life.
			Maximum failures = 10%

Programmable features

Specification item	Value	Remark	Condition
Set output current (AOC)	No	See Design-in guide.	Default output current: = 150 mA

Features

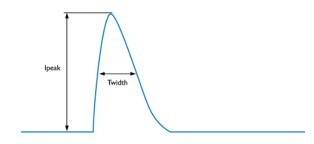
Specification item	Value	Remark	Condition
Open load protection	Yes		Automatic recovering
Short circuit protection	Yes		Automatic recovering
Over power protection	Yes		Automatic recovering
Hot wiring	No		
Suitable for fixtures with protection class	II		per IEC60598

Certificates and standards

Specification item	Value
Approval marks	CB / CCC / CE / ENEC / RCM
Ingress Protection classification	20

Inrush current

Specification item	Value	Unit	Condition
Inrush current I _{peak}	12.5	Α	Input voltage 230V
Inrush current T _{width}	180	μs	Input voltage 230V, measured at 50% I _{peak}
Drivers / MCB 16A type B	≤ 56	pcs	



МСВ	Rating	Relative number of LED drivers
В	10A	63%
В	13A	81%
В	16A	100% (stated in datasheet)
В	20A	125%
В	25A	156%
С	10A	104%
С	13A	135%
С	16A	170%
С	20A	208%
С	25A	260%

Driver touch current

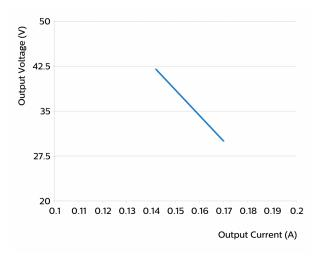
Specification item	Value	Unit	Condition
Typical touch current	< 0.7	mA peak	Acc. IEC61347-1. LED module contribution not included

Surge immunity

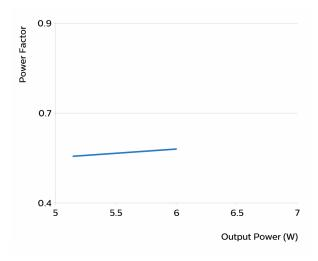
Specification item	Value	Unit	Condition
Mains surge immunity (diff. mode)	0.5	kV	L-N, acc. IEC61000-4-5. 2 Ohm
Mains surge immunity (comm. mode)	1	kV	L/N - GND acc. IEC61000-4-5. 12 Ohm
DALI surge immunity (comm. mode)		kV	DALI - L/N/Ls acc. IEC61000-4-5. 12 Ohm, 1.2/50us, 8/20us

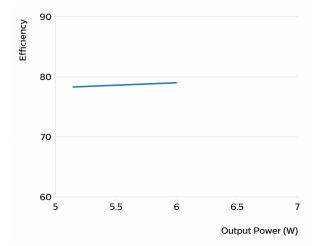
Graphs

Operating window



Power factor versus output power







©2016 Philips Lighting B.V.

All rights reserved. Reproduction in whole or in part is prohibited without the prior written consent of the copyright owner. The information presented in this document does not form part of any quotation or contract, is believed to be accurate and reliable and may be changed without notice. No liability will be accepted by the publisher for any consequence of its use. Publication thereof does not convey nor imply any license under patent- or other industrial or intellectual property rights. Data subject to change.

Date of release: October 27, 2016