



Datasheet

Xitanium LED drivers – Sensor Ready

Xitanium 75W 0.7-2.0A 54V SR 230V

Simplifying connectivity solutions with sensors and controls

Philips Sensor Ready drivers are ideal for use with sensors and building management systems. With its integrated DALI 2.0 power supply it is easy to power sensors and wireless modules directly from the driver. It also features integrated energy metering for use in building management systems from the SR Certified partner program. This program with key building management and sensor vendors ensures that certified sensors and controllers work seamlessly with the Xitanium SR driver.

Benefits

- Sensor Ready concept, ideal for use with sensors & building management systems
- Integrated power supply over DALI 2.0 to power sensors and wireless radios directly from the driver, open spec for all OEMs, simplifying integration of sensors into the luminaire
- Integrated power metering for use in building management systems from certified partners

Features

- LED specs comparable to TD isolated drivers
- ~15V DALI current source power supply, max 0.5 W for sensors and radios
- Power metering, accessible over DALI, with accuracy of 4% max deviation

Application

office

Electrical input data

| Specification item | Value | Unit | Condition |
|---------------------------|--------|-----------------|---|
| Nominal input voltage | 220240 | V _{ac} | performance range |
| Nominal input frequency | 5060 | Hz | |
| Nominal input current | 0.38 | А | @230V @ full load |
| Input voltage | 230 | V _{ac} | |
| Nominal input power | 86 | w | @230V @ full load |
| Power factor | ≥ 0.9 | | @ full load. See graph. |
| Total harmonic distortion | ≤ 20 | % | @ full load. See graph. |
| Efficiency | 90 | % | @230V @ full load |
| Nominal input voltage DC | 186250 | V _{dc} | |
| Nominal input current DC | 0.38 | А | Input voltage 230 V _{dc} , full load |
| Input voltage AC | 202254 | V _{ac} | Operational range |
| Input frequency AC | 47.563 | Hz | Maximum permissible range |
| Input voltage DC | 168275 | V _{dc} | Maximum permissible range |
| Standby power | 0.5 | W | |
| Isolation Input to Output | SELV | | |

Electrical output data

| Specification item | Value | Unit | Condition |
|---------------------------------|------------------|-----------------|-----------------------------|
| Regulation method | Constant Current | | |
| Output voltage | 2754 | V _{dc} | |
| Output voltage max. | 60 | V | Peak voltage at open load |
| Output current | 0.72 | A | Full output current setting |
| Output current min programmable | 700 | mA | |
| Output current min dimming | 14 | mA | |
| Output current tolerance | ± 5 | % | |
| Output current ripple LF | ≤ 4 | % | Ripple = peak / average |
| Output current ripple HF | ≤ 4 | % | |
| Output power | 2175 | w | Full output |

Electrical data controls input

| Specification item | Value | Unit | Condition |
|--------------------|-------|------|--|
| Control method | DALI | | |
| Dimming range | 1100 | % | Absolute minimum dimming current: 14mA |

Logistical data

| Specification item | Value |
|--------------------|-----------------------------------|
| Product name | Xitanium 75W 0.7-2.0A 54V SR 230V |
| Order code | 871869655270400 |
| Logistic code 12NC | 9290 015 05006 |
| EAN3 | 8718696552711 |
| Pieces per box | 24 |

Wiring & Connections

| Specification item | Value | Unit | Condition |
|---------------------------|--------|-----------------|--|
| Input wire cross-section | 0.51.5 | mm ² | WAGO744, solid wire |
| | 1620 | AWG | WAGO744, solid wire |
| Input wire strip length | 89 | mm | |
| Output wire cross-section | 0.51.5 | mm ² | WAGO744, solid wire |
| | 1620 | AWG | WAGO744, solid wire |
| Output wire strip length | 89 | mm | |
| Maximum cable length | 4000 | mm | Total length of wiring including LED module, one way |




Insulation

| Insulation | input | output | SR-control | housing |
|------------|--------|--------|------------|---------|
| input | | SELV | Double | Basic |
| output | SELV | | SELV | Basic |
| SR-control | Double | SELV | | Basic |
| housing | Basic | Basic | Basic | |

Dimensions and weight

| Specification item | Value | Unit | Condition |
|---------------------------|-------|------|-----------|
| Length (A1) | 360 | mm | |
| Width (B1) | 30 | mm | |
| Height (C1) | 21 | mm | |
| Fixing hole diameter (D1) | 4.1 | mm | |
| Fixing hole distance (A2) | 350 | mm | |
| Weight | 180 | gram | |



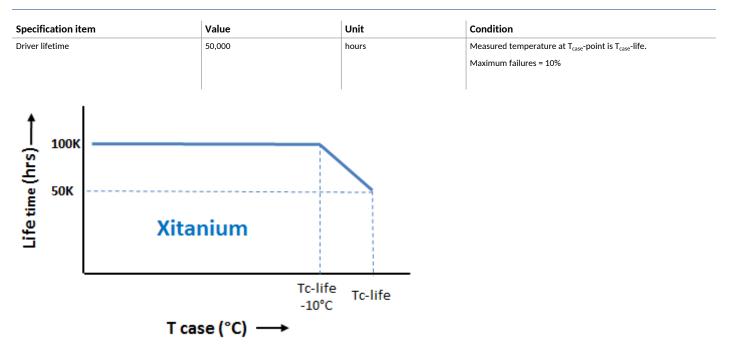
Operational temperatures and humidity

| Specification item | Value | Unit | Condition |
|------------------------------|--------|------|--|
| Ambient temperature | -25+50 | °C | Higher ambient temperature allowed as long as Tcase-max is not |
| | | | exceeded. |
| Starting Ambient temperature | -25+50 | °C | |
| Tcase-max | 75 | °C | Maximum temperature measured at T _{case} -point |
| Tcase-life | 75 | °C | Measured at T _{case} -point |
| Maximum housing temperature | 110 | °C | In case of a failure |
| Relative humidity | 1090 | % | Non-condensing |

Storage temperature and humidity

| Specification item | Value | Unit | Condition |
|---------------------|--------|------|----------------|
| Ambient temperature | -25+85 | °C | |
| Relative humidity | 595 | % | Non-condensing |

Lifetime



Programmable features

| Specification item | Value | Remark | Condition |
|------------------------------------|---------------------------------|----------------------|--|
| Set output current (AOC) | SR-interface, LEDset, SimpleSet | See Design-in guide. | Default output current: ≤ 700 mA |
| Constant Lumen Over Lifetime (CLO) | Yes | | |
| DC emergency dimming (DCemDIM) | Yes | | Current output by default decreased to 15% |
| Corridor mode | No | | |
| Energy metering | Yes | | |
| Diagnostics | Yes | | |

Features

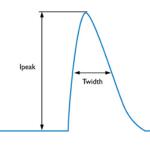
| Specification item | Value | Remark | Condition |
|---|----------|--------|----------------------|
| Open load protection | Yes | | Automatic recovering |
| Short circuit protection | Yes | | Automatic recovering |
| Over power protection | Yes | | Automatic recovering |
| Hot wiring | No | | |
| Suitable for fixtures with protection class | I and II | | per IEC60598 |

Certificates and standards

| Specification item | Value |
|-----------------------------------|-----------------|
| Approval marks | CCC / CE / ENEC |
| Ingress Protection classification | 20 |

Inrush current

| Specification item | Value | Unit | Condition |
|-----------------------------------|-------|------|--|
| Inrush current I _{peak} | 24.9 | A | Input voltage 230V |
| Inrush current T _{width} | 215 | μs | Input voltage 230V, measured at 50% $\mathrm{I}_{\mathrm{peak}}$ |
| Drivers / MCB 16A type B | ≤ 24 | pcs | |



| МСВ | Rating | Relative number of LED drivers |
|-----|--------|--------------------------------|
| В | 10A | 63% |
| В | 13A | 81% |
| В | 16A | 100% (stated in datasheet) |
| В | 20A | 125% |
| В | 25A | 156% |
| С | 10A | 104% |
| С | 13A | 135% |
| С | 16A | 170% |
| С | 20A | 208% |
| С | 25A | 260% |

Driver touch current

| Specification item | Value | Unit | Condition |
|-----------------------|-------|---------|---|
| Typical touch current | 0.4 | mA peak | Acc. IEC61347-1. LED module contribution not included |

Surge immunity

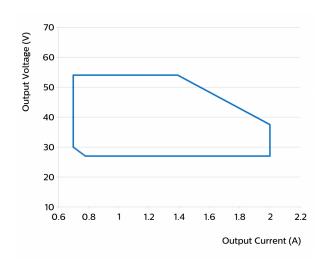
| Specification item | Value | Unit | Condition |
|-------------------------------------|-------|------|---|
| Mains surge immunity (diff. mode) | 1 | kV | Acc. IEC61000-4-5. 2 Ohm, 1.2/50us, 8/20us |
| Mains surge immunity (comm. mode) | 2 | kV | Acc. IEC61000-4-5. 12 Ohm, 1.2/50us, 8/20us |
| Control surge immunity (diff. mode) | 1 | kV | Acc. IEC61000-4-5. 2 Ohm, 1.2/50us, 8/20us |
| Control surge immunity (comm. mode) | 2 | kV | Acc. IEC61000-4-5. 12 Ohm, 1.2/50us, 8/20us |

Additional information

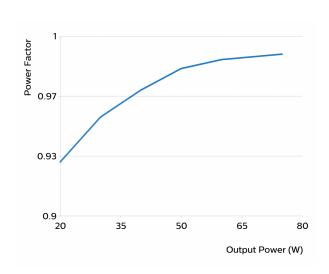
| Specification item | Value | Unit | Condition |
|--------------------|-------|------|-----------|
| AOC | 700 | mA | |

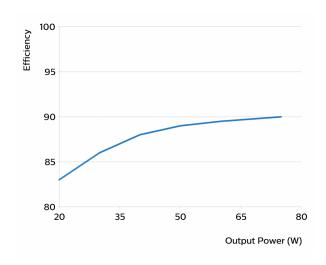
Graphs

Operating window

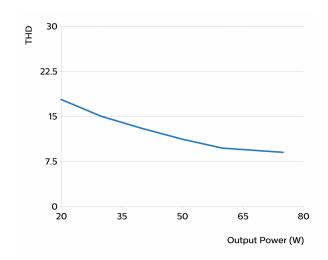


Power factor versus output power





THD versus output power



Notes

Energy metering accuracy +/- 4%



©2016 Philips Lighting B.V.

All rights reserved. Reproduction in whole or in part is prohibited without the prior written consent of the copyright owner. The information presented in this document does not form part of any quotation or contract, is believed to be accurate and reliable and may be changed without notice. No liability will be accepted by the publisher for any consequence of its use. Publication thereof does not convey nor imply any license under patent- or other industrial or intellectual property rights. Data subject to change.

Date of release: June 28, 2016