



# Datasheet

# Xitanium LED drivers - linear HV non-isolated

Xitanium 100W 0.25-0.7A 220V TD16 230V

#### **Enabling future-proof LED technology**

Xitanium LED drivers are designed to operate LED solutions for general lighting applications such as linear lighting, as well as down lighting and spot/accent lighting.

Reliability is enhanced by specific features that protect the connected LED module, e.g. hot wiring, reduced ripple current and thermal de-rating. Most drivers feature central DC operation.

In the coming years LEDs will continue to increase in efficiency, creating generation and complexity challenges for OEMs. With Xitanium LED drivers, flexibility in luminaire design is assured thanks to an adjustable output current. Application-oriented operating windows offer the flexibility required to provide the stable lumen output and light quality levels that lighting specifiers and architects demand.

#### Benefits

- High reliability underpinned by 5 year warranty
- Future-proof flexibility application-oriented operating windows enable LED generation and complexity management
- Compatibility adjustable output current enables operation of various LED solutions from different manufacturers or OEM own designs
- Flicker and noise free dimming with all Touch and DALI LED drivers due to amplitude dimming (AM)

#### Feature

- Up to 95% efficiency, lowest cost and smallest dimensions
- Operating windows output current can be adjusted via the Philips MultiOne configurator (TD drivers) or with a resistor outside the driver
- Reduced ripple current and thermal de-rating for increased reliability
- Multiple versions DALI dimmable & programmable,
  1-10V dimmable, and fixed-output;
- All T5 form factors but various lengths
- Longer life time (100khrs), improved surge and burst (4kV) and Tambient (-40°C to +60°C) specifications

#### **Application**

- 17W, 36W and 75W LED drivers for office applications
- 110W and 150W LED drivers for industry, warehouses, public areas, distribution centers and shopping malls

#### **Electrical input data**

	I	I	I
Specification item	Value	Unit	Condition
Rated input voltage range	220240	V <sub>ac</sub>	Performance range
Rated input voltage	230	V <sub>ac</sub>	
Rated input frequency range	5060	Hz	Performance range
Rated input current	0.49	A	@ full output power @ rated input voltage
Rated input power	107	W	@ full output power @ rated input voltage
Power factor	≥ 0.9		@ full operating window. See Graph
Total harmonic distortion	≤ 20	%	@ full operation window. See Graph
Efficiency	≥ 94	%	@ full output power @ rated input voltage
Rated input voltage DC range	186250	V <sub>dc</sub>	Performance range
Rated input current DC range	≥ 0.49	A <sub>dc</sub>	@ full output power @ 230Vdc input voltage
Input voltage AC range	202254	V <sub>ac</sub>	Operational range
Input frequency AC range	47.563	Hz	Operational range
Input voltage DC range	168275	V <sub>dc</sub>	Operational range
Standby Power (TD)	0.3	W	
Isolation input to output	No		

#### **Electrical output data**

Specification item	Value	Unit	Condition
Regulation method	Constant Current		
Output voltage	50220	V <sub>dc</sub>	
Output voltage max.	250	V	Peak voltage at open load
Output current	0.250.7	A	Full output current setting
Output current tolerance	± 5	%	
Output current ripple LF	≤ 4	%	Ripple = peak / average
Output current ripple HF	≤ 4	%	
Output power	28100	W	full operating window

## Electrical data controls input

Specification item	Value	Unit	Condition
Control method	DALI, TD		
Dimming range	1100	%	Default range
Galvanic Isolation	Basic		

# Logistical data

Specification item	Value
Product name	Xitanium 100W 0.25-0.7A 220V TD16 230V
Order code	8718696686027
Logistic code 12NC	9290 015 47306
EAN3	8718696686034
Pieces per box	24

2 / 7 Xitanium 100W 0.25-0.7A 220V TD16 230V March 2017

## Wiring & Connections

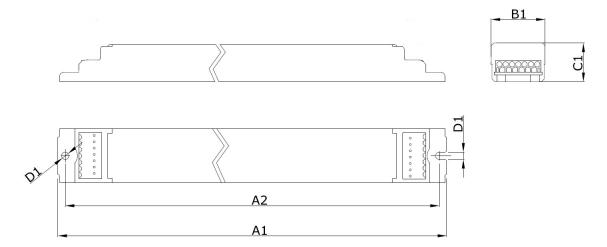
Specification item	Value	Unit	Condition
Input wire cross-section	0.51.5	mm²	WAGO744, solid wire
	1620	AWG	WAGO744, solid wire
Input wire strip length	89	mm	
Output wire cross-section	0.51.5	mm²	WAGO744, solid wire
	1620	AWG	WAGO744, solid wire
Output wire strip length	89	mm	
Maximum cable length	2000	mm	Total length of wiring including LED module, one way. For longer
			wiring please double check EMI behavior of luminaire
DALI	13 DA/Ls 12 DA/N 11 10 PE 9 8 N	LED+ 1	LED board

## Insulation

Insulation	Input	Output	DALI	PE
Input		Non	Basic	Basic
Output	Non		Basic	Basic
DALI	Basic	Basic		Basic
PE	Basic	Basic	Basic	

## Dimensions and weight

Specification item	Value	Unit	Condition
Length (A1)	360	mm	
Width (B1)	30	mm	
Height (C1)	16	mm	
Fixing hole diameter (D1)	4.1	mm	
Fixing hole distance (A2)	350	mm	
Weight	246	gram	



3 / 7 Xitanium 100W 0.25-0.7A 220V TD16 230V March 2017

#### Operational temperatures and humidity

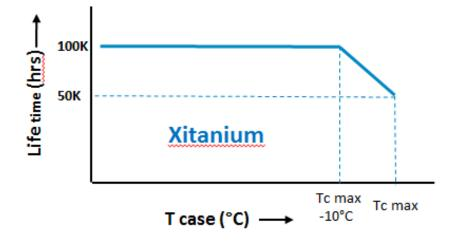
Specification item	Value	Unit	Condition
Ambient temperature	-25+50	°C	Higher ambient temperature allowed as long as Tcase-max is not
			exceeded.
Tcase-max	75	°C	Maximum temperature measured at T <sub>case</sub> -point
Tcase-life	65	°C	lifetime 100khrs; Measured at T <sub>c</sub> -point
Maximum housing temperature	110	°C	In case of a failure
Relative humidity	1090	%	Non-condensing

#### Storage temperature and humidity

Specification item	Value	Unit	Condition
Ambient temperature	-25+85	°C	
Relative humidity	595	%	Non-condensing

#### Lifetime

Specification item	Value	Unit	Condition
Driver lifetime	100,000	hours	Measured temperature at $T_{case}$ -point is $T_{case}$ -life. Maximum failures = 10%
Mains switching cycles	> 100 000	switches	See Design-in guide for detailed explanation



## Programmable features

Specification item	Value	Remark	Condition
Set output current (AOC)	LEDset, Programmable, SimpleSet	See Design-in guide.	Default output current: 250 mA
LED module temperature derating (MTP)	Yes		
Constant Lumen Over Lifetime (CLO)	Yes		
DC emergency dimming (DCemDIM)	Yes		Current output decreased to 15%
Corridor mode	Yes		
Energy metering	Yes		Accuracy = 10%
Diagnostics	Yes		

4/7 Xitanium 100W 0.25-0.7A 220V TD16 230V March 2017

#### **Features**

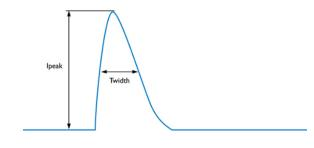
Specification item	Value	Remark	Condition
Open load protection	Yes		Automatic recovering
Short circuit protection	Yes		Automatic recovering
Over power protection	Yes		Automatic recovering
Hot wiring	No		
Suitable for fixtures with protection class	I		per IEC60598

## **Certificates and standards**

Specification item	Value
Approval marks	CE / ENEC
Ingress Protection classification	20

## Inrush current

Specification item	Value	Unit	Condition
Inrush current I <sub>peak</sub>	10	A	Input voltage 230V
Inrush current T <sub>width</sub>	35.9	μs	Input voltage 230V, measured at 50% I <sub>peak</sub>
Drivers / MCB 16A type B	≤ 18	pcs	



МСВ	Rating	Relative number of LED drivers
В	10A	63%
В	13A	81%
В	16A	100% (stated in datasheet)
В	20A	125%
В	25A	156%
С	10A	104%
С	13A	135%
С	16A	170%
С	20A	208%
С	25A	260%

#### Driver touch current / protective conductor current

Specification item	Value	Unit	Condition
Typical touch current (ins. Class II)	< 0.5	mA peak	Acc. IEC61347-1. LED module contribution not included

## Surge immunity

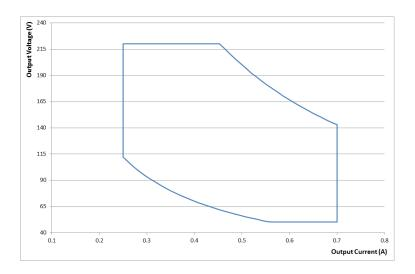
Specification item	Value	Unit	Condition
Mains surge immunity (diff. mode)	1	kV	Acc. IEC61000-4-5. 2 Ohm, 1.2/50us, 8/20us
Mains surge immunity (comm. mode)	2	kV	Acc. IEC61000-4-5. 12 Ohm, 1.2/50us, 8/20us
Control surge immunity (diff. mode)	1	kV	Acc. IEC61000-4-5. 2 Ohm, 1.2/50us, 8/20us
Control surge immunity (comm. mode)	2	kV	Acc. IEC61000-4-5. 12 Ohm, 1.2/50us, 8/20us

#### **Additional information**

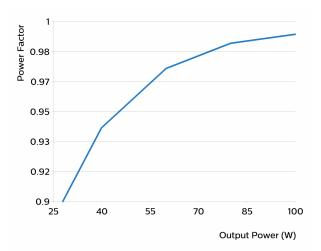
Specification item	Default setting	Remark	Condition
AOC	250	mA	

#### Graphs

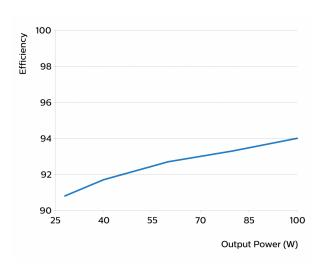
# Operating window



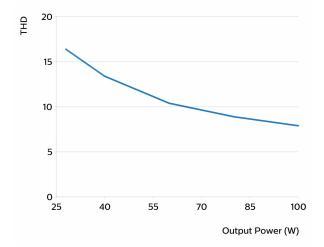
#### Power factor versus output power



## Efficiency versus output power



6 / 7 Xitanium 100W 0.25-0.7A 220V TD16 230V March 2017





©2017 Philips Lighting Holding B.V. All rights reserved.

This document contains information relating to the Philips Lighting portfolio, intended for companies who may be interested in developing their product offering. Note that the information provided is subject to change. Philips Lighting does not give any representation or warranty as to the accuracy or completeness of the information included herein and shall not be liable for any action in reliance thereon. The information presented in this document is not intended as any commercial offer and does not form part of any quotation or contract.

Date of release: March 29, 2017