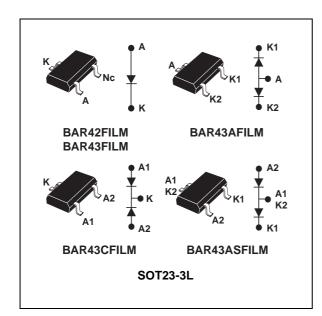
## BAR42 BAR43

## Small signal Schottky diode

**Datasheet - production data** 



#### **Description**

General purpose metal to silicon diodes featuring very low turn-on voltage and fast switching.

**Table 1. Device summary** 

Symbol	Value
I <sub>F(AV)</sub>	0.1 A
$V_{RRM}$	30 V
T <sub>j</sub>	150 °C
V <sub>F</sub> (max)	0.33 and 0.40 V

#### **Features**

- Very small conduction losses
- Negligible switching losses
- Low forward voltage drop
- Surface mount device

Characteristics BAR42, BAR43

### 1 Characteristics

Table 2. Absolute ratings (limiting values)

Symbol	Parameter	Value	Unit
$V_{DRM}$	Repetitive peak off-state voltage	30	V
I <sub>F(AV)</sub>	Continuous forward current	0.1	Α
I <sub>FSM</sub>	Surge non repetitive forward current	0.75	Α
P <sub>tot</sub>	Power dissipation <sup>(1)</sup>	250	mW
T <sub>stg</sub>	Maximum Storage temperature range	- 65 to + 150	°C
Tj	Maximum operating junction temperature	150	°C
T <sub>L</sub>	Maximum temperature for soldering durin	260	°C

<sup>1.</sup> For double diodes,  $P_{\text{tot}}$  is the total dissipation of both diodes

**Table 3. Thermal parameter** 

	Symbol	Parameter	Value	Unit
ĺ	R <sub>th(j-a)</sub>	Junction to ambient <sup>(1)</sup>	500	°C/W

<sup>1.</sup> Mounted on epoxy board with recommended pad layout.

Table 4. Static electrical characteristics

Symbol	Parameter	Test conditions			Min.	Тур.	Max.	Unit
V <sub>BR</sub>	Breakdown voltage	T <sub>j</sub> = 25 °C		I <sub>R</sub> = 100 μA	30			V
I <sub>R</sub> <sup>(1)</sup>	Reverse leakage	$T_j = 25 \text{ °C}$ $T_j = 100 \text{ °C}$		$V_R = V_{RRM}$			500	nA
'R`	current			VR - VRRM			100	μΑ
		BAR42	BVD45	I <sub>F</sub> = 10 mA		0.35	0.40	
			$I_F = 50 \text{ mA}$		0.50	0.65		
$V_F^{(2)}$ Forward voltage drop $T_j = 25$	T <sub>j</sub> = 25 °C	T <sub>j</sub> = 25 °C BAR43	$I_F = 2 \text{ mA}$	0.26		0.33	V	
	·	DAN43	I <sub>F</sub> = 15 mA			0.45		
			ALL	I <sub>F</sub> =100 mA			1	

<sup>1.</sup> Pulse test:  $t_p$  = 5 ms,  $\delta$  < 2 %

<sup>2.</sup>  $\frac{dPtot}{dTj} < \frac{1}{Rth(j-a)}$  condition to avoid thermal runaway for a diode on its own heatsink.

<sup>2.</sup> Pulse test:  $t_p$  = 380  $\mu$ s,  $\delta$  < 2 %

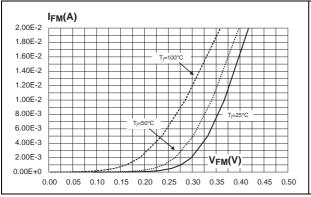
BAR42, BAR43 Characteristics

Table 5. Dynamic characteristics (Tj = 25 °C)

Symbol	Test conditions		Min.	Тур.	Max.	Unit
С	Junction capacitance	$T_j = 25 ^{\circ}\text{C}$ $V_R = 1 ^{\circ}\text{V}$ $F = 1 ^{\circ}\text{MHz}$		7		pF
С	Reverse recovery time	$I_F = 10 \text{ mA}$ $I_R = 10 \text{ mA}$ $T_j = 25 \text{ °C}$ $I_{rr} = 1 \text{ mA}$ $R_L = 100 \Omega$			5	pF
η	Detection efficiency	$C_L = 300 \text{ pF}  F = 45 \text{ MHz}$ $T_j = 25 \text{ °C}  V_i = 2 \text{ V}  R_L = 50 \Omega$	80			ps

Figure 1. Forward voltage drop versus forward current (typical values, low level)

Figure 2. Forward voltage drop versus forward current (typical values, high level)



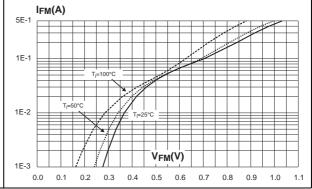
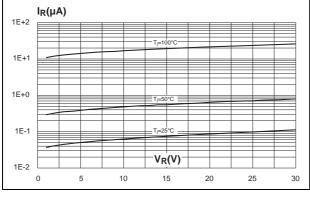
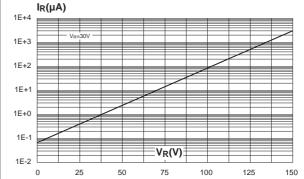


Figure 3. Reverse leakage current versus reverse voltage applied (typical values)

Figure 4. Reverse leakage current versus junction temperature





Characteristics BAR42, BAR43

Figure 5. Junction capacitance versus reverse voltage applied (typical values)

Figure 6. Relative variation of thermal impedance junction to ambient versus pulse duration

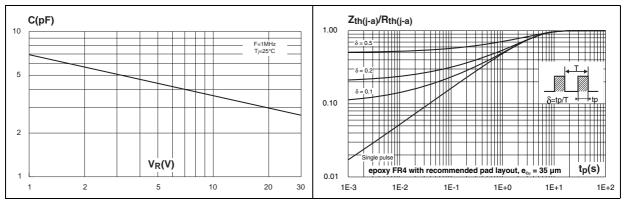
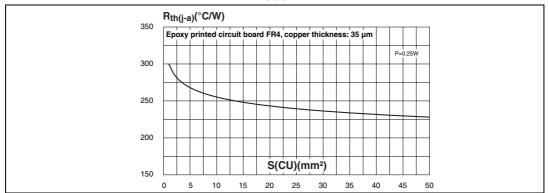


Figure 7. Thermal resistance junction to ambient versus copper surface under each lead



4/7 DocID3288 Rev 4

**BAR42, BAR43 Package information** 

#### **Package information** 2

- Epoxy meets UL94, V0
- Lead-free packages

In order to meet environmental requirements, ST offers these devices in different grades of ECOPACK® packages, depending on their level of environmental compliance. ECOPACK® specifications, grade definitions and product status are available at: www.st.com. ECOPACK<sup>®</sup> is an ST trademark.

Ref. **Millimeters** Min. Max. Α 0.89 0 Α1 В 0.3 D 0.085 D 2.75 0.85 1.7 e1 Н 2.1 L 0.6 typ. S 0.35

Table 6. SOT23-3L dimensions

**Dimensions** 

1.4

0.1

0.51

0.18

3.04

1.05

2.1

2.75

0.65

**Inches** 

Max.

0.055

0.004

0.02

0.007

0.12

0.041

0.083

0.063

0.108

0.026

Min.

0.035

0

0.012

0.003

0.108

0.033

0.067

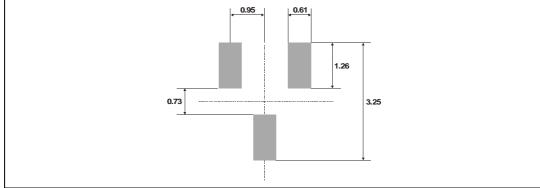
0.047

0.083

0.014

0.024 typ.





Ordering information BAR42, BAR43

# 3 Ordering information

**Table 7. Ordering information** 

Order code	Marking	Package	Weight	Base Qty	Delivery mode
BAR42FILM	D94				
BAR43FILM	D95				
BAR43AFILM	DB1	SOT23-3L	0.01 g	3000	Tape and reel
BAR43CFILM	DB2				
BAR43SFILM	DA5				

## 4 Revision history

**Table 8. Document revision history** 

Date	Revision	Changes	
Aug-2001	2B	Last release.	
16-Apr-2005	3	Layout update. No content change.	
23-Apr-2014	4	Updated ECOPACK statement.	

#### Please Read Carefully:

Information in this document is provided solely in connection with ST products. STMicroelectronics NV and its subsidiaries ("ST") reserve the right to make changes, corrections, modifications or improvements, to this document, and the products and services described herein at any time, without notice.

All ST products are sold pursuant to ST's terms and conditions of sale.

Purchasers are solely responsible for the choice, selection and use of the ST products and services described herein, and ST assumes no liability whatsoever relating to the choice, selection or use of the ST products and services described herein.

No license, express or implied, by estoppel or otherwise, to any intellectual property rights is granted under this document. If any part of this document refers to any third party products or services it shall not be deemed a license grant by ST for the use of such third party products or services, or any intellectual property contained therein or considered as a warranty covering the use in any manner whatsoever of such third party products or services or any intellectual property contained therein.

UNLESS OTHERWISE SET FORTH IN ST'S TERMS AND CONDITIONS OF SALE ST DISCLAIMS ANY EXPRESS OR IMPLIED WARRANTY WITH RESPECT TO THE USE AND/OR SALE OF ST PRODUCTS INCLUDING WITHOUT LIMITATION IMPLIED WARRANTIES OF MERCHANTABILITY, FITNESS FOR A PARTICULAR PURPOSE (AND THEIR EQUIVALENTS UNDER THE LAWS OF ANY JURISDICTION), OR INFRINGEMENT OF ANY PATENT, COPYRIGHT OR OTHER INTELLECTUAL PROPERTY RIGHT.

ST PRODUCTS ARE NOT DESIGNED OR AUTHORIZED FOR USE IN: (A) SAFETY CRITICAL APPLICATIONS SUCH AS LIFE SUPPORTING, ACTIVE IMPLANTED DEVICES OR SYSTEMS WITH PRODUCT FUNCTIONAL SAFETY REQUIREMENTS; (B) AERONAUTIC APPLICATIONS; (C) AUTOMOTIVE APPLICATIONS OR ENVIRONMENTS, AND/OR (D) AEROSPACE APPLICATIONS OR ENVIRONMENTS. WHERE ST PRODUCTS ARE NOT DESIGNED FOR SUCH USE, THE PURCHASER SHALL USE PRODUCTS AT PURCHASER'S SOLE RISK, EVEN IF ST HAS BEEN INFORMED IN WRITING OF SUCH USAGE, UNLESS A PRODUCT IS EXPRESSLY DESIGNATED BY ST AS BEING INTENDED FOR "AUTOMOTIVE, AUTOMOTIVE SAFETY OR MEDICAL" INDUSTRY DOMAINS ACCORDING TO ST PRODUCT DESIGN SPECIFICATIONS. PRODUCTS FORMALLY ESCC, QML OR JAN QUALIFIED ARE DEEMED SUITABLE FOR USE IN AEROSPACE BY THE CORRESPONDING GOVERNMENTAL AGENCY.

Resale of ST products with provisions different from the statements and/or technical features set forth in this document shall immediately void any warranty granted by ST for the ST product or service described herein and shall not create or extend in any manner whatsoever, any liability of ST.

ST and the ST logo are trademarks or registered trademarks of ST in various countries.

Information in this document supersedes and replaces all information previously supplied.

The ST logo is a registered trademark of STMicroelectronics. All other names are the property of their respective owners.

© 2014 STMicroelectronics - All rights reserved

STMicroelectronics group of companies

Australia - Belgium - Brazil - Canada - China - Czech Republic - Finland - France - Germany - Hong Kong - India - Israel - Italy - Japan - Malaysia - Malta - Morocco - Philippines - Singapore - Spain - Sweden - Switzerland - United Kingdom - United States of America

www.st.com



DocID3288 Rev 4 7/7

### **Mouser Electronics**

**Authorized Distributor** 

Click to View Pricing, Inventory, Delivery & Lifecycle Information:

### STMicroelectronics:

BAR43AFILM BAR43SFILM BAR42FILM BAR43FILM BAR43CFILM