TOSHIBA Transistor Silicon NPN Triple Diffused Type

2SC5198

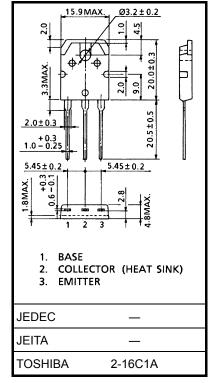
Power Amplifier Applications

Unit: mm

- High breakdown voltage: VCEO = 140 V (min)
- Complementary to 2SA1941
- Suitable for use in 70-W high fidelity audio amplifier's output stage

Absolute Maximum Ratings (Ta = 25°C)

Characteristics	Symbol	Rating	Unit
Collector-base voltage	V_{CBO}	140	V
Collector-emitter voltage	V _{CEO}	140	V
Emitter-base voltage	V _{EBO}	5	V
Collector current	IC	10	Α
Base current	ΙB	1	Α
Collector power dissipation (T _c = 25°C)	P _C	100	W
Junction temperature	Tj	150	°C
Storage temperature range	T _{stg}	−55 to 150	°C



Weight: 4.7 g (typ.)

Note: Using continuously under heavy loads (e.g. the application of high temperature/current/voltage and the significant change in temperature, etc.) may cause this product to decrease in the

reliability significantly even if the operating conditions (i.e. operating temperature/current/voltage, etc.) are within the absolute maximum ratings.

Please design the appropriate reliability upon reviewing the Toshiba Semiconductor Reliability Handbook ("Handling Precautions"/"Derating Concept and Methods") and individual reliability data (i.e. reliability test report and estimated failure rate, etc).

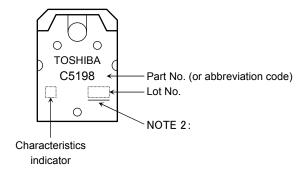


Electrical Characteristics (Ta = 25°C)

Characteristics	Symbol	Test Condition	Min	Тур.	Max	Unit
Collector cut-off current	I _{CBO}	V _{CB} = 140 V, I _E = 0	_	_	5.0	μΑ
Emitter cut-off current	I _{EBO}	V _{EB} = 5 V, I _C = 0	_	_	5.0	μΑ
Collector-emitter breakdown voltage	V (BR) CEO	I _C = 50 mA, I _B = 0	140	_	_	V
DC current gain	h _{FE (1)} (Note)	V _{CE} = 5 V, I _C = 1 A	55	_	160	
	h _{FE} (2)	V _{CE} = 5 V, I _C = 5 A	35	83	_	
Collector-emitter saturation voltage	V _{CE} (sat)	I _C = 7 A, I _B = 0.7 A	_	0.3	2.0	V
Base-emitter voltage	V _{BE}	V _{CE} = 5 V, I _C = 5 A	_	0.9	1.5	V
Transition frequency	f _T	V _{CE} = 5 V, I _C = 1 A	_	30	_	MHz
Collector output capacitance	C _{ob}	V _{CB} = 10 V, I _E = 0, f = 1 MHz	_	170	_	pF

Note: h_{FE (1)} classification R: 55 to 110, O: 80 to 160

Marking

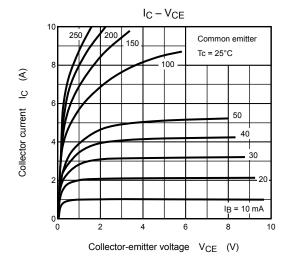


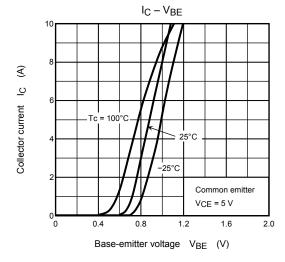
Note 2 : A line under a Lot No. identifies the indication of product Labels. $\hbox{[[G]]/RoHS COMPATIBLE or [[G]]/RoHS [[Pb]]}$

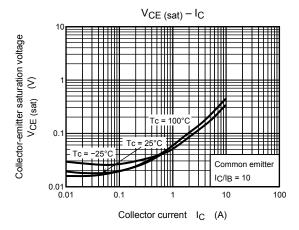
Please contact your TOSHIBA sales representative for details as to environmental matters such as the RoHS compatibility of Product.

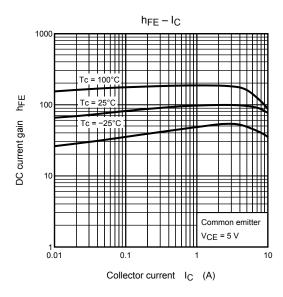
The RoHS is the Directive 2002/95/EC of the European Parliament and of the Council of 27 January 2003 on the restriction of the use of certain hazardous substances in electrical and electronic equipment.

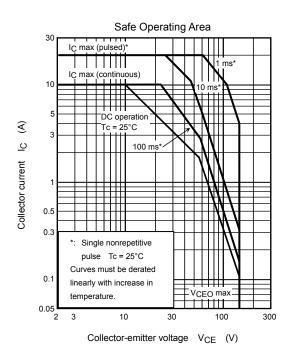
2











3 2010-11-02