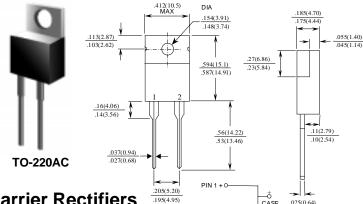


MBR735 - MBR760

Features

- Low power loss, high efficiency.
- High surge capacity.
- For use in low voltage, high frequency inverters, free wheeling, and polarity protection applications.
- Metal silicon junction, majority carrier conduction.
- High current capacity, low forward voltage drop.
- Guard ring for over voltage protection.



7.5 Ampere Schottky Barrier Rectifiers

Absolute Maximum Ratings*

T_A = 25°C unless otherwise noted

Dimensions are in: inches (mm)

CASE Positive

	3 A				
Symbol	Parameter	Value	Units		
Io	Average Rectified Current	7.5	Α		
i _{f(repetitive)}	Peak Repetitive Forward Current (Rated V _R , Square Wave, 20 KHz) @ T _A = 105°C	15	А		
İf(surge)	Peak Forward Surge Current 8.3 ms single half-sine-wave Superimposed on rated load (JEDEC method)	150	А		
P_D	Total Device Dissipation Derate above 25°C	2.0 16.6	W mW/°C		
$R_{\theta JA}$	Thermal Resistance, Junction to Ambient	60	°C/W		
$R_{\theta JL}$	Thermal Resistance, Junction to Lead	3.0	°C/W		
T _{stg}	Storage Temperature Range	-65 to +175	°C		
TJ	Operating Junction Temperature	-65 to +150	°C		

^{*}These ratings are limiting values above which the serviceability of any semiconductor device may be impaired.

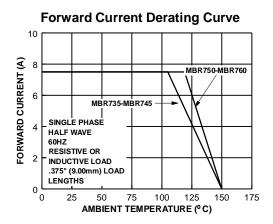
Electrical Characteristics T_A = 25°C unless otherwise noted

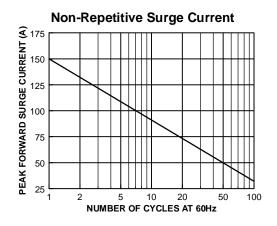
Parameter		Device			Units	
		735	745	750	760	
Peak Repetitive Rever	rse Voltage	35	45	50	60	V
Maximum RMS Voltag	ge	24	31	35	42	V
DC Reverse Voltage	(Rated V _R)	35	45	50	60	V
Voltage Rate of Chang	ge (Rated V _R)	10,000			V/uS	
Maximum Reverse Cu	ırrent					
@ rated V _R	$T_A = 25^{\circ}C$	C).1	0.	.5	mA
	T _A = 125°C	1	15	5	0	mA
Maximum Forward Vo	ltage					
$I_{F} = 7.5 \text{ A}, T_{C} =$	25°C	-		0.75		V
$I_{F} = 7.5 \text{ A}, T_{C} =$	125°C	0.57		0.65		V
$I_{\rm F} = 15 \text{A}, T_{\rm C} = 2 \text{A}$	25°C	0.84		-		V
$I_{F} = 15 \text{ A}, T_{C} = 10 \text{ A}$	125°C	0.72		-		V
Peak Repetitive Rever 2.0 us Pulse W	rse Surge Current lidth, f = 1.0 KHz	1	.0	0.	5	А

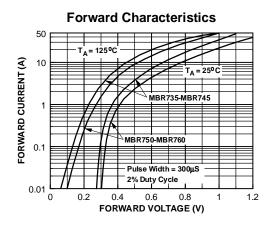
Schotty Barrier Rectifier

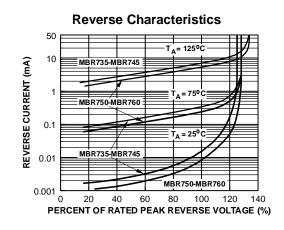
(continued)

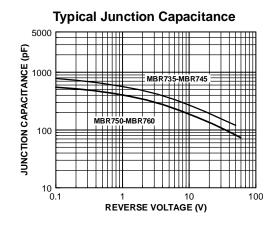
Typical Characteristics

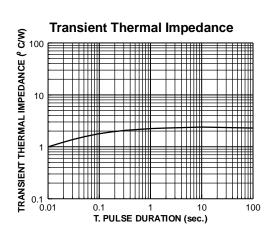












TRADEMARKS

The following are registered and unregistered trademarks Fairchild Semiconductor owns or is authorized to use and is not intended to be an exhaustive list of all such trademarks.

ACEXTM ISOPLANARTM
CoolFETTM MICROWIRETM

CROSSVOLTTM POPTM

E²CMOS[™] PowerTrench[™]

FACTTM QSTM

DISCLAIMER

FAIRCHILD SEMICONDUCTOR RESERVES THE RIGHT TO MAKE CHANGES WITHOUT FURTHER NOTICE TO ANY PRODUCTS HEREIN TO IMPROVE RELIABILITY, FUNCTION OR DESIGN. FAIRCHILD DOES NOT ASSUME ANY LIABILITY ARISING OUT OF THE APPLICATION OR USE OF ANY PRODUCT OR CIRCUIT DESCRIBED HEREIN; NEITHER DOES IT CONVEY ANY LICENSE UNDER ITS PATENT RIGHTS, NOR THE RIGHTS OF OTHERS.

LIFE SUPPORT POLICY

FAIRCHILD'S PRODUCTS ARE NOT AUTHORIZED FOR USE AS CRITICAL COMPONENTS IN LIFE SUPPORT DEVICES OR SYSTEMS WITHOUT THE EXPRESS WRITTEN APPROVAL OF FAIRCHILD SEMICONDUCTOR CORPORATION. As used herein:

1. Life support devices or systems are devices or systems which, (a) are intended for surgical implant into the body, or (b) support or sustain life, or (c) whose failure to perform when properly used in accordance with instructions for use provided in the labeling, can be reasonably expected to result in significant injury to the user.

 A critical component is any component of a life support device or system whose failure to perform can be reasonably expected to cause the failure of the life support device or system, or to affect its safety or effectiveness.

PRODUCT STATUS DEFINITIONS

Definition of Terms

Datasheet Identification	Product Status	Definition
Advance Information	Formative or In Design	This datasheet contains the design specifications for product development. Specifications may change in any manner without notice.
Preliminary	First Production	This datasheet contains preliminary data, and supplementary data will be published at a later date. Fairchild Semiconductor reserves the right to make changes at any time without notice in order to improve design.
No Identification Needed	Full Production	This datasheet contains final specifications. Fairchild Semiconductor reserves the right to make changes at any time without notice in order to improve design.
Obsolete	Not In Production	This datasheet contains specifications on a product that has been discontinued by Fairchild semiconductor. The datasheet is printed for reference information only.