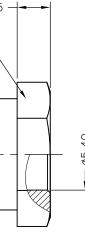
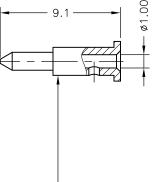

	4		3		2						1			
Γ	THIS DRAWING IS UNPUBLISHED.	RELEASED FOR PUBLICATION	-,		LOC DIS	ST			REV	ISIONS				
F	C COPYRIGHT – By –	ALL RIGHTS RESERVED.			EE	3 🗗	LTR		DESC	CRIPTION		DATE	DWN AF	PVD
	NOTES:						D I	ECR-14-000	528		1	8SEP2014	RZIN	ΛΥ
	$\triangle$ single packing: one connector per	<pre>LABELED BAG PACKAGED. LABELED P</pre>	ER TEC-107-115								1			
D	A TRAY PACKAGED													D
	Ag PLATING													
	THIS ITEM MUST BE WHITE													
	ELECTRICAL CHARACTERISTICSFREQUENCY RANGE:DNOMINAL IMPEDANCE:5INSULATION RESISTANCE:5WORKING VOLTAGE:5DIELECTRIC WITHSTAND VOLTAGE:1CONTACT RESISTANCE:1OUTER CONTACT:1OUTER CONTACT:1VSWR @ 4GHz:1	DC — 4 GHz 50 Ohm 5000 MOhm 500 Volts RMS at Sea Level 1500 Volts RMS Max 1.50 mOhm Max 1.00 mOhm Max 1.30:1 Max 0.20 Max	23.9±0.5 9.5 A/F				g	9.5 A/F HEX	2.5	-			n	
С	7MECHANICAL CHARACTERISTICS COUPLING NUT RETENTION FORCE:2CABLE RETENTION FORCE:1CLAMP NUT RECOMMENDED TORQUE:4DURABILITY:58ENVIRONMENTAL CHARACTERISTICS	266 N Min 128 N Min	\$14.5±0.5							ø5.40	9.1-			С
В			(1) $(2)$ $(3)(4)(5)(6)$	(7)	(8)	(9)	) (1		1   1   1   1   1   1   1   1   1   1   1	1 BR/ 1 BR/ 1 SIL 1 BR/	ASS 3 ASS 3 ICON RUBBER 5 ASS 3	CONTACT CLAMP M WASHER GASKET SLEEVE BODY	NUT	12 11 10 9 8 7 B
	<u>RECOMMENDED</u> <u>CABLE_STRIPPING_DI</u>								1 1 1 1 1 1 1 60	1 BR/   1 STA   1 PH(   1 SIL   1 BR/   1 PTF	ASS 3 AINLESS STEEL 4 OSPHOR BRONZE 3 ICON RUBBER 5 ASS 3	WASHER	RIC	6 5 4 3 2 1 TEM
	2.5									$\triangle$				
A		+.0 	THIS DRAWING IS , DIMENSIONS: mm	A CONTROLLED DOC TOLERANCES L OTHERWISE SP 0 PLC ± - 1 PLC ± 0.2 2 PLC ± 0.1	JNLESS PECIFIED: APV PRC	1.SANDW S.PARLO 70 T.WHEEL DDUCT SPEC 108-	/ <u>ELL 1</u> 19 <u>W 1</u> 1 <u>.ER-KING</u> c - 1 1 200	18NOV05 18NOV05 18NOV05 NAME	BNC	E TE	TE Connec TE Connec T PLUG SOLDER , URM43,76, Be	ctivity 2 50 OHN		5 A
			$ $ $\forall$ $\square$	3 PLC ± - 4 PLC ± - ANGLES		PLICATION	spec -3252	SIZE	CAGE CODE	DRAWING NO	)		RESTRICTED	J TO
			MATERIAL	FINISH		IGHT		\ _ <	00779	<b>C-</b> 13	37421			
			SEE TABLE	-			ER DRAW		,		SCALE NTS SHEET	- 1 05 1	REV	
L	1470–19 (3/11)											1 OF 1	L	)







## **Mouser Electronics**

Authorized Distributor

Click to View Pricing, Inventory, Delivery & Lifecycle Information:

TE Connectivity: <u>1-1337421-0</u>