


Ultrabright LED, ∅ 5 mm Untinted Non-Diffused



FEATURES

- · Untinted non diffused lens
- Utilizing ultrabright AllnGaP (AS)
- · High luminous intensity
- High operating tempreature:
 T_j (chip junction temperature) up to 125 °C for AllnGaP devices
- Luminous intensity and color categorized for each packing unit
- ESD-withstand voltage: up to 2 kV according to JESD22-A114-B
- · Lead (Pb)-free component
- Component in accordance to RoHS 2002/95/EC and WEEE 2002/96/EC

DESCRIPTION

The TLC.58.. series is a clear, non diffused 5 mm LED for high end applications where supreme luminous intensity required.

These lamps with clear untinted plastic case utilize the highly developed ultrabright AllnGaP (AS).

The lens and the viewing angle is optimized to achieve best performance of light output and visibility.

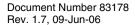
APPLICATIONS

- · Interior and exterior lighting
- · Outdoor LED panels
- · Instrumentation and front panel indicators
- Central high mounted stop lights (CHMSL) for motor vehicles
- Replaces incandescent lamps
- · Traffic signals
- · Light guide design

PARTS TABLE			
PART	COLOR, LUMINOUS INTENSITY	ANGLE OF HALF INTENSITY (± φ)	TECHNOLOGY
TLCR5800	Red, I _V > 7500 mcd	4°	AllnGaP on GaAs
TLCY5800	Yellow, I _V > 5750 mcd	4°	AllnGaP on GaAs









ABSOLUTE MAXIMUM RATINGS ¹⁾ , TLCR5800, TLCY5800				
Parameter	Test condition	Symbol	Value	Unit
Reverse voltage ²⁾		V _R	5	V
DC Forward current	T _{amb} ≤ 85 °C	I _F	50	mA
Surge forward current	t _p ≤ 10 μs	I _{FSM}	1	Α
Power dissipation		P _V	135	mW
Junction temperature		T _j	125	°C
Operating temperature range		T _{amb}	- 40 to + 100	°C
Storage temperature range		T _{stg}	- 40 to + 100	°C
Soldering temperature	$t \le 5 \text{ s}, 2 \text{ mm from body}$	T _{sd}	260	°C
Thermal resistance junction/ ambient		R_{thJA}	300	K/W

Note:

 ¹⁾ T_{amb} = 25 °C unless otherwise specified
 2) Driving the LED in reverse direction is suitable for a short term application

OPTICAL AND ELECTRICAL CHARACTERISTICS ¹⁾ , TLCR5800, RED							
PARAMETER	TEST CONDITION	PART	SYMBOL	MIN	TYP.	MAX	UNIT
Luminous intensity ²⁾	I _F = 50 mA	TLCR5800	I _V	7500	20 000		mcd
Dominant wavelength	I _F = 50 mA		λ_{d}	611	616	622	nm
Peak wavelength	I _F = 50 mA		λ_{p}		622		nm
Spectral bandwidth at 50 % I _{rel max}	I _F = 50 mA		Δλ		18		nm
Angle of half intensity	I _F = 50 mA		φ		± 4		deg
Forward voltage	I _F = 50 mA		V_{F}		2.1	2.7	V
Reverse voltage	I _R = 10 μA		V_R	5			V
Temperature coefficient of V _F	I _F = 50 mA		TC _{VF}		- 3.5		mV/K
Temperature coefficient of λ_d	I _F = 50 mA		TCλ _d		0.05		nm/K

Parameter	Test condition	Part	Symbol	Min	Тур.	Max	Unit
Luminous intensity ²⁾	I _F = 50 mA	TLCY5800	I _V	5750	14 000		mcd
Dominant wavelength	I _F = 50 mA		λ_{d}	585	590	597	nm
Peak wavelength	I _F = 50 mA		λ_{p}		593		nm
Spectral bandwidth at 50 % I _{rel max}	I _F = 50 mA		Δλ		17		nm
Angle of half intensity	I _F = 50 mA		φ		± 4		deg
Forward voltage	I _F = 50 mA		V _F		2.1	2.7	٧
Reverse voltage	I _R = 10 μA		V_{R}	5			V
Temperature coefficient of V _F	I _F = 50 mA		TC _{VF}		- 3.5		mV/k
Temperature coefficient of λ _d	I _F = 50 mA		TCλ _d		0.1		nm/K

¹⁾ T_{amb} = 25 °C unless otherwise specified 2) in one Packing Unit $I_{Vmax}/I_{Vmin} \le 2.0$

¹⁾ T_{amb} = 25 °C unless otherwise specified ²⁾ in one Packing Unit $I_{Vmax}/I_{Vmin} \le 2.0$



LUMINOUS INTENSITY CLASSIFICATION				
GROUP	LIGHT INTENSITY [MCD]			
STANDARD	MIN	MAX		
FF	1350	2700		
GG	1800	3600		
HH	2400	4800		
II	3200	6400		
KK	4300	8600		
LL	5750	11 500		
MM	7500	15 000		
NN	10 000	20 000		
PP	13 500	27 000		
QQ	18 000	36 000		
RR	24 000	48 000		
SS	32 000	64 000		
TT	43 000	86 000		
UU	57 500	115 000		

NI	~+~
IЛ	ote

Luminous intensity is tested at a current pulse duration of 25 ms and an accuracy of \pm 11 %.

The above type numbers represent the order groups which include only a few brightness groups. Only one group will be shipped on each bag (there will be no mixing of two groups on each bag).

In order to ensure availability, single brightness groups will not be orderable.

In a similar manner for colors where wavelength groups are measured and binned, single wavelength groups will be shipped in any one bag.

In order to ensure availability, single wavelength groups will not be orderable.

TYPICAL CHARACTERISTICS

 T_{amb} = 25 °C, unless otherwise specified

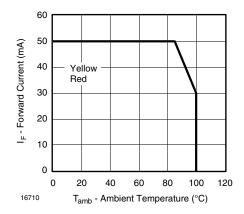
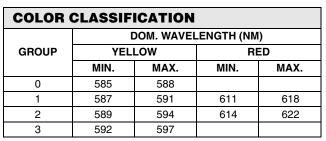


Figure 1. Forward Current vs. Ambient Temperature



Note

Wavelengths are tested at a current pulse duration of 25 ms and an accuracy of \pm 1 nm.

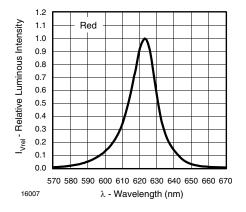


Figure 2. Relative Intensity vs. Wavelength



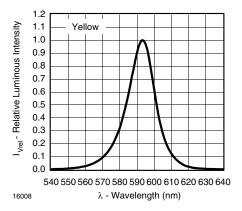


Figure 3. Relative Intensity vs. Wavelength

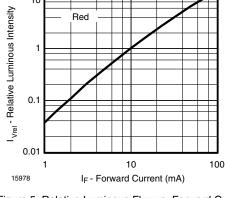


Figure 5. Relative Luminous Flux vs. Forward Current

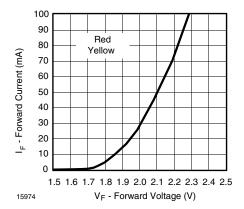


Figure 4. Forward Current vs. Forward Voltage

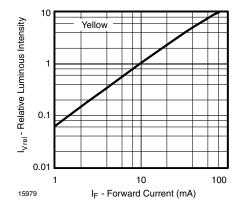
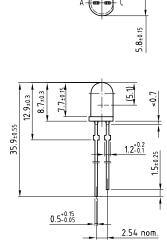
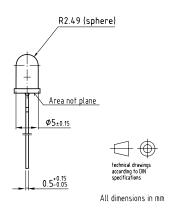


Figure 6. Relative Luminous Flux vs. Forward Current

PACKAGE DIMENSIONS IN MM



Drawing-No.: 6.544-5258.04-4 Issue: 6; 04.07.03



9612121



OZONE DEPLETING SUBSTANCES POLICY STATEMENT

It is the policy of Vishay Semiconductor GmbH to

- 1. Meet all present and future national and international statutory requirements.
- 2. Regularly and continuously improve the performance of our products, processes, distribution and operating systems with respect to their impact on the health and safety of our employees and the public, as well as their impact on the environment.

It is particular concern to control or eliminate releases of those substances into the atmosphere which are known as ozone depleting substances (ODSs).

The Montreal Protocol (1987) and its London Amendments (1990) intend to severely restrict the use of ODSs and forbid their use within the next ten years. Various national and international initiatives are pressing for an earlier ban on these substances.

Vishay Semiconductor GmbH has been able to use its policy of continuous improvements to eliminate the use of ODSs listed in the following documents.

- 1. Annex A, B and list of transitional substances of the Montreal Protocol and the London Amendments respectively
- 2. Class I and II ozone depleting substances in the Clean Air Act Amendments of 1990 by the Environmental Protection Agency (EPA) in the USA
- 3. Council Decision 88/540/EEC and 91/690/EEC Annex A, B and C (transitional substances) respectively.

Vishay Semiconductor GmbH can certify that our semiconductors are not manufactured with ozone depleting substances and do not contain such substances.

> We reserve the right to make changes to improve technical design and may do so without further notice.

Parameters can vary in different applications. All operating parameters must be validated for each customer application by the customer. Should the buyer use Vishay Semiconductors products for any unintended or unauthorized application, the buyer shall indemnify Vishay Semiconductors against all claims, costs, damages, and expenses, arising out of, directly or indirectly, any claim of personal damage, injury or death associated with such unintended or unauthorized use.

Vishay Semiconductor GmbH, P.O.B. 3535, D-74025 Heilbronn, Germany

Legal Disclaimer Notice



Vishay

Notice

Specifications of the products displayed herein are subject to change without notice. Vishay Intertechnology, Inc., or anyone on its behalf, assumes no responsibility or liability for any errors or inaccuracies.

Information contained herein is intended to provide a product description only. No license, express or implied, by estoppel or otherwise, to any intellectual property rights is granted by this document. Except as provided in Vishay's terms and conditions of sale for such products, Vishay assumes no liability whatsoever, and disclaims any express or implied warranty, relating to sale and/or use of Vishay products including liability or warranties relating to fitness for a particular purpose, merchantability, or infringement of any patent, copyright, or other intellectual property right.

The products shown herein are not designed for use in medical, life-saving, or life-sustaining applications. Customers using or selling these products for use in such applications do so at their own risk and agree to fully indemnify Vishay for any damages resulting from such improper use or sale.

www.vishay.com Revision: 08-Apr-05