

Vishay Semiconductors

Small Signal Fast Switching Diodes



FEATURES

- Silicon epitaxial planar diode
- Electrical data identical with the devices 1N4148 and 1N4448 respectively



AEC-Q101 qualified

ROHS COMPLIANT

Material categorization:
 For definitions of compliance please see www.vishay.com/doc?99912

APPLICATIONS

• Extreme fast switches

MECHANICAL DATA

Case: MiniMELF SOD-80
Weight: approx. 31 mg
Cathode band color: black
Packaging codes/options:

GS18/10K per 13" reel (8 mm tape), 10K/box GS08/2.5K per 7" reel (8 mm tape), 12.5K/box

PARTS TABLE							
PART	TYPE DIFFERENTIATION	ORDERING CODE	TYPE MARKING	INTERNAL CONSTRUCTION	REMARKS		
LL4148	$V_{RRM} = 100 \text{ V},$ $V_{F} = \text{max. } 1000 \text{ mV at } I_{F} = 50 \text{ mA}$	LL4148-GS08 or LL4148-GS18	-	Single diode	Tape and reel		
LL4448	$V_{RRM} = 100 \text{ V},$ $V_{F} = \text{max. } 1000 \text{ mV at } I_{F} = 100 \text{ mA}$	LL4448-GS08 or LL4448-GS18	-	Single diode	Tape and reel		

ABSOLUTE MAXIMUM RATINGS (T _{amb} = 25 °C, unless otherwise specified)						
PARAMETER	TEST CONDITION	SYMBOL	VALUE	UNIT		
Repetitive peak reverse voltage		V _{RRM}	100	V		
Reverse voltage		V _R	75	V		
Peak forward surge current	t _p = 1 μs	I _{FSM}	2	А		
Repetitive peak forward current		I _{FRM}	500	mA		
Forward continuous current		I _F	300	mA		
Average forward current	$V_R = 0$	I _{F(AV)}	150	mA		
Power dissipation (1)		P _{tot}	500	mW		

Note

⁽¹⁾ Valid provided that electrodes are kept at ambient temperature

THERMAL CHARACTERISTICS (T _{amb} = 25 °C, unless otherwise specified)						
PARAMETER	TEST CONDITION	SYMBOL	VALUE	UNIT		
Thermal resistance junction to ambient air (1)		R _{thJA}	300	K/W		
Junction temperature		T _J	175	°C		
Storage temperature range		T _{sta}	- 65 to + 175	°C		

Note

⁽¹⁾ Valid provided that electrodes are kept at ambient temperature



Vishay Semiconductors

ELECTRICAL CHARACTERISTICS (T _{amb} = 25 °C, unless otherwise specified)							
PARAMETER	TEST CONDITION	PART	SYMBOL	MIN.	TYP.	MAX.	UNIT
	I _F = 5 mA	LL4448	V _F	620		720	mV
Forward voltage	$I_F = 50 \text{ mA}$	LL4148	V _F		860	1000	mV
	I _F = 100 mA	LL4448	V_{F}		930	1000	mV
	V _R = 20 V		I _R			25	nA
Reverse current	$V_R = 20 \text{ V}, T_j = 150 ^{\circ}\text{C}$		I _R			50	μA
	V _R = 75 V		I_R			5	μΑ
Breakdown voltage	$I_R = 100 \mu A, t_p/T = 0.01,$ $t_p = 0.3 \text{ ms}$		V _(BR)	100			V
Diode capacitance	$V_R = 0 \text{ V, f} = 1 \text{ MHz,}$ $V_{HF} = 50 \text{ mV}$		C _D			4	pF
Reverse recovery time	$I_F = I_R = 10 \text{ mA},$ $i_R = 1 \text{ mA}$	-	t _{rr}			8	- ns
Heverse recovery time	$I_F = 10 \text{ mA}, V_R = 6 \text{ V}, \\ i_R = 0.1 \text{ x } I_R, R_L = 100 \Omega$					4	

TYPICAL CHARACTERISTICS (T_{amb} = 25 °C, unless otherwise specified)

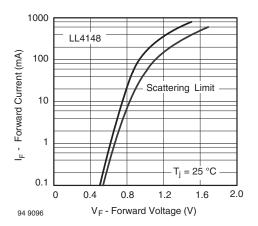


Fig. 1 - Forward Current vs. Forward Voltage

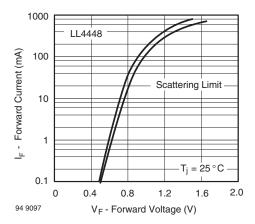


Fig. 2 - Forward Current vs. Forward Voltage

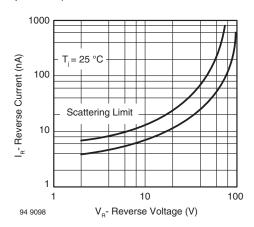


Fig. 3 - Reverse Current vs. Reverse Voltage

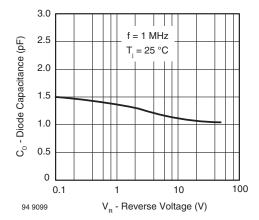
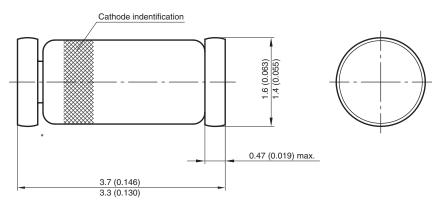


Fig. 4 - Diode Capacitance vs. Reverse Voltage

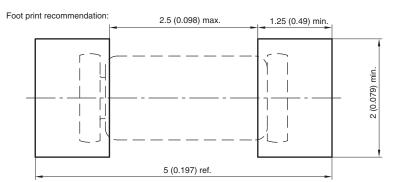


Vishay Semiconductors

PACKAGE DIMENSIONS in millimeters (inches): MiniMELF SOD-80



* The gap between plug and glass can be either on cathode or anode side



Document no.:6.560-5005.01-4 Rev. 8 - Date: 07.June.2006

96 12070



Legal Disclaimer Notice

Vishay

Disclaimer

ALL PRODUCT, PRODUCT SPECIFICATIONS AND DATA ARE SUBJECT TO CHANGE WITHOUT NOTICE TO IMPROVE RELIABILITY, FUNCTION OR DESIGN OR OTHERWISE.

Vishay Intertechnology, Inc., its affiliates, agents, and employees, and all persons acting on its or their behalf (collectively, "Vishay"), disclaim any and all liability for any errors, inaccuracies or incompleteness contained in any datasheet or in any other disclosure relating to any product.

Vishay makes no warranty, representation or guarantee regarding the suitability of the products for any particular purpose or the continuing production of any product. To the maximum extent permitted by applicable law, Vishay disclaims (i) any and all liability arising out of the application or use of any product, (ii) any and all liability, including without limitation special, consequential or incidental damages, and (iii) any and all implied warranties, including warranties of fitness for particular purpose, non-infringement and merchantability.

Statements regarding the suitability of products for certain types of applications are based on Vishay's knowledge of typical requirements that are often placed on Vishay products in generic applications. Such statements are not binding statements about the suitability of products for a particular application. It is the customer's responsibility to validate that a particular product with the properties described in the product specification is suitable for use in a particular application. Parameters provided in datasheets and/or specifications may vary in different applications and performance may vary over time. All operating parameters, including typical parameters, must be validated for each customer application by the customer's technical experts. Product specifications do not expand or otherwise modify Vishay's terms and conditions of purchase, including but not limited to the warranty expressed therein.

Except as expressly indicated in writing, Vishay products are not designed for use in medical, life-saving, or life-sustaining applications or for any other application in which the failure of the Vishay product could result in personal injury or death. Customers using or selling Vishay products not expressly indicated for use in such applications do so at their own risk. Please contact authorized Vishay personnel to obtain written terms and conditions regarding products designed for such applications.

No license, express or implied, by estoppel or otherwise, to any intellectual property rights is granted by this document or by any conduct of Vishay. Product names and markings noted herein may be trademarks of their respective owners.

Material Category Policy

Vishay Intertechnology, Inc. hereby certifies that all its products that are identified as RoHS-Compliant fulfill the definitions and restrictions defined under Directive 2011/65/EU of The European Parliament and of the Council of June 8, 2011 on the restriction of the use of certain hazardous substances in electrical and electronic equipment (EEE) - recast, unless otherwise specified as non-compliant.

Please note that some Vishay documentation may still make reference to RoHS Directive 2002/95/EC. We confirm that all the products identified as being compliant to Directive 2002/95/EC conform to Directive 2011/65/EU.

Vishay Intertechnology, Inc. hereby certifies that all its products that are identified as Halogen-Free follow Halogen-Free requirements as per JEDEC JS709A standards. Please note that some Vishay documentation may still make reference to the IEC 61249-2-21 definition. We confirm that all the products identified as being compliant to IEC 61249-2-21 conform to JEDEC JS709A standards.

Revision: 02-Oct-12 Document Number: 91000

Mouser Electronics

Authorized Distributor

Click to View Pricing, Inventory, Delivery & Lifecycle Information:

Vishay:

LL4148-GS18 LL4148-GS08 LL4448-GS08 LL4448-GS18