



Wirewound Resistors, Industrial Power, **Aluminum Housed, Chassis Mount**



DESIGN SUPPORT TOOLS



FEATURES

- Molded construction for total environmental protection
- Complete welded construction
- Meets applicable requirements of MIL-PRF-18546
- Available in non-inductive styles (type NH) with Ayrton-Perry winding for lowest reactive components
- Mounts on chassis to utilize heat-sink effect
- Excellent stability in operation (< 1 % change in resistance)
- MIL-PRF-18546 qualified, type RE resistors can be found at: www.vishav.com/doc?30282
- Material categorization: for definitions of compliance please see www.vishay.com/doc?99912







HALOGEN FREE

GREEN <u>(5-2008)</u>

This datasheet provides information about parts that are RoHS-compliant and/or parts that are non RoHS-compliant. For example, parts with lead (Pb) terminations are not RoHS-compliant. Please see the information / tables in this datasheet for details

1 San Carlotte and the second										
STANDARD ELECTRICAL SPECIFICATIONS										
GLOBAL MODEL	HISTORICAL MODEL	POWER RATING P _{25 °C} W	RESISTANCE RANGE Ω \pm 0.05 %, \pm 0.1 %	RESISTANCE RANGE Ω ± 0.25 %	RESISTANCE RANGE Ω ± 0.5 %	RESISTANCE RANGE Ω ± 1 %, ± 3 %, ± 5 %	WEIGHT (typical) g			
RH005	RH-5	7.5	0.5 to 6.75K	0.1 to 8.6K	0.05 to 8.6K	0.02 to 24.5K	3			
NH005	NH-5	7.5	0.5 to 2.32K	0.1 to 3.27K	0.05 to 3.27K	0.05 to 12.75K	3			
RH010	RH-10	12.5	0.5 to 12.7K	0.1 to 16.69K	0.05 to 16.69K	0.01 to 47.1K	5			
NH010	NH-10	12.5	0.5 to 4.45K	0.1 to 5.54K	0.05 to 5.54K	0.05 to 23.5K	5			
RH025	RH-25	25	0.5 to 25.7K	0.1 to 32.99K	0.05 to 32.99K	0.01 to 95.2K	12			
NH025	NH-25	25	0.5 to 9.09K	0.1 to 12.8K	0.05 to 12.8K	0.05 to 47.6K	12			
RH050	RH-50	50	0.5 to 73.4K	0.1 to 96K	0.05 to 96K	0.01 to 273K	28			
NH050	NH-50	50	0.5 to 26K	0.1 to 36.7K	0.05 to 36.7K	0.05 to 136K	28			
RH100	RH-100	100	0.5 to 90K	0.1 to 90K	0.05 to 90K	0.05 to 90K	353			
NH100	NH-100	100	0.5 to 37.5K	0.1 to 37.5K	0.05 to 37.5K	0.05 to 37.5K	353			
RH250	RH-250	250	0.5 to 116K	0.1 to 116K	0.05 to 116K	0.05 to 116K	637			
NH250	NH-250	250	0.5 to 48.5K	0.1 to 48.5K	0.05 to 48.5K	0.05 to 48.5K	637			

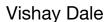
Note

RH005 and NH005 printed with 5 W power rating. RH010 and NH010 printed with 10 W power rating. New construction allows these resistors to be rated at higher wattage but will only be printed with the higher wattage upon customer request

TECHNICAL SPECIFICATIONS							
PARAMETER	UNIT	RH RESISTOR CHARACTERISTICS					
Temperature Coefficient	ppm/°C	\pm 20 for 10 Ω and above; \pm 50 for 1 Ω to 9.9 Ω , \pm 100 for 0.1 Ω to 0.99 Ω					
Maximum Working Voltage	V	$(P \times R)^{1/2}$					
Insulation Resistance	Ω	10 000 M Ω minimum dry, 1000 M Ω minimum after moisture test					
Solderability	-	Meets requirements of ANSI J-STD-002					
Operating Temperature Range	°C	-55 to +250					

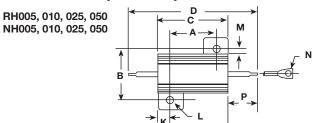
GLOBAL PART NUMBER INFORMATION Global Part Numbering example: RH0054R125FC02 2 2 **GLOBAL MODEL** RESISTANCE VALUE **TOLERANCE CODE PACKAGING SPECIAL** RH005 A = 0.05 %E02 = lead (Pb)-free, card pack (RH005 - RH050) R = decimal E01 = lead (Pb)-free, skin pack (RH100 and RH250) (see Standard K = thousand B = 0.1 %(dash number) Electrical **15R00** = 15 Ω C = 0.25 %C02 = tin / lead, card pack (RH005 - RH050) (up to 3 digits) Specifications **10K00** = 10 kΩ D = 0.5 %J01 = tin / lead, skin pack (RH100 and RH250) from 1 to 999 Global Model F = 1.0 %as applicable column for H = 3.0 %options) J = 5.0 %Historical Part Numbering example: RH-5 4.125 Ω 1 % C02 RH-5 **4.125** Ω C02 1 % HISTORICAL MODEL RESISTANCE VALUE **TOLERANCE CODE PACKAGING**

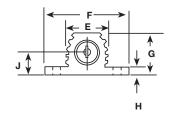
Revision: 14-Nov-17 Document Number: 30201





DIMENSIONS in inches [millimeters]

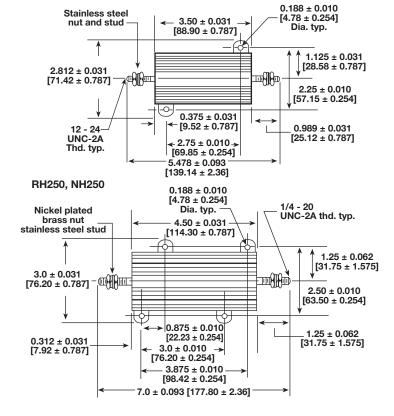


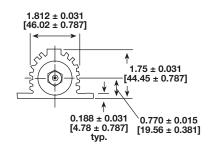


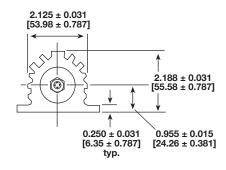
GLOBAL	DIMENSIONS in inches [millimeters]													
MODEL	Α	В	С	D	E	F	G	Н	J	K	L	М	N	Р
RH005 NH005	0.444 ± 0.005 [11.28 ± 0.127]	0.490 ± 0.005 [12.45 ± 0.127]	0.600 ± 0.030 [15.24 ± 0.787]	1.125 ± 0.062 [28.58 ± 1.57]	0.334 ± 0.015 [8.48 ± 0.381]	0.646 ± 0.015 [16.41 ± 0.381]	0.320 ± 0.015 [8.13 ± 0.381]	0.065 ± 0.010 [1.65 ± 0.254]	0.133 ± 0.010 [3.38 ± 0.254]	0.078 ± 0.010 [1.98 ± 0.254]	0.093 ± 0.005 [2.36 ± 0.127]	0.078 ± 0.015 [1.98 ± 0.381]	0.050 ± 0.005 [1.27 ± 0.127]	0.266 ± 0.062 [6.76 ± 1.57]
RH010 NH010	0.562 ± 0.005 [14.27 ± 0.127]	0.625 ± 0.005 [15.88 ± 0.127]	0.750 ± 0.031 [19.05 ± 0.787]	1.375 ± 0.062 [34.93 ± 1.57]	0.420 ± 0.015 [10.67 ± 0.381]	0.800 ± 0.015 [20.32 ± 0.381]	0.390 ± 0.015 [9.91 ± 0.381]	0.075 ± 0.010 [1.91 ± 0.254]	0.165 ± 0.010 [4.19 ± 0.254]	0.093 ± 0.010 [2.36 ± 0.254]	0.094 ± 0.005 [2.39 ± 0.127]	0.102 ± 0.015 [2.59 ± 0.381]	0.085 ± 0.005 [2.16 ± 0.127]	0.312 ± 0.062 [7.92 ± 1.57]
RH025 NH025	0.719 ± 0.005 [18.26 ± 0.127]	0.781 ± 0.005 [19.84 ± 0.127]	1.062 ± 0.031 [26.97 ± 0.787]	1.938 ± 0.062 [49.23 ± 1.57]	0.550 ± 0.015 [13.97 ± 0.381]	1.080 ± 0.015 [27.43 ± 0.381]	0.546 ± 0.015 [13.87 ± 0.381]	0.075 ± 0.010 [1.91 ± 0.254]	0.231 ± 0.010 [5.87 ± 0.254]	0.172 ± 0.010 [4.37 ± 0.254]	0.125 ± 0.005 [3.18 ± 0.127]	0.115 ± 0.015 [2.92 ± 0.381]	0.085 ± 0.005 [2.16 ± 0.127]	0.438 ± 0.062 [11.13 ± 1.57]
RH050 NH050	1.562 ± 0.005 [39.67 ± 0.127]	0.844 ± 0.005 [21.44 ± 0.127]	1.968 ± 0.031 [49.99 ± 0.787]	2.781 ± 0.062 [70.64 ± 1.57]	0.630 ± 0.015 [16.00 ± 0.381]	1.140 ± 0.015 [28.96 ± 0.381]	0.610 ± 0.015 [15.49 ± 0.381]	0.088 ± 0.010 [2.24 ± 0.254]	0.260 ± 0.010 [6.60 ± 0.254]	0.196 ± 0.010 [4.98 ± 0.254]	0.125 ± 0.005 [3.18 ± 0.127]	0.107 ± 0.015 [2.72 ± 0.381]	0.085 ± 0.005 [2.16 ± 0.127]	0.438 ± 0.062 [11.13 ± 1.57]

DIMENSIONS in inches [millimeters]











POWER RATING

Vishay RH resistor wattage ratings are based on mounting to the following heat sink:

RH005 and RH010: $4" \times 6" \times 2" \times 0.040"$ thick aluminum chassis (129 sq. in. surface area) $5" \times 7" \times 2" \times 0.040"$ thick aluminum chassis (167 sq. in. surface area) RH050: $12" \times 12" \times 0.059"$ thick aluminum panel (291 sq. in. surface area) $12" \times 12" \times 0.125"$ thick aluminum panel (294 sq. in. surface area)

FREE AIR POWER RATING									
GLOBAL MODEL	RH005 NH005	RH010 NH010	RH025 NH025	RH050 NH050	RH100 NH100	RH250 NH250			
W at 25 °C	4.5	7.5	12.5	20	40	100			

AMBIENT TEMPERATURE DERATING

Derating is required for ambient temperatures above 25 °C, see the following graph.

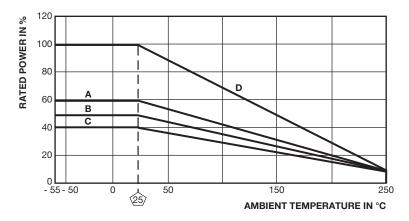
Curves A, B, C apply to operation of unmounted resistors. Curve D applies to all types when mounted to specified heat sink.

A = RH005 and RH010 size resistor, unmounted

B = RH025 size resistor, unmounted

C = RH050, RH100 and RH250 size resistor, unmounted

D = All types mounted to recommended aluminum heat sink



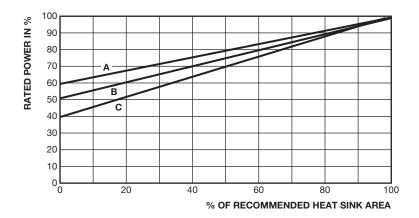
REDUCED HEAT SINK DERATING

Derating is also required when recommended heat sink area is reduced.

A = RH005 and RH010 size resistor

B = RH025 size resistor

C = RH050, RH100 and RH250 size resistor





MATERIAL SPECIFICATIONS

Element: copper-nickel alloy or nickel-chrome alloy, depending on resistance value

Core: ceramic, steatite or alumina, depending on physical

Encapsulant: silicone molded construction Housing: aluminum with hard anodic coating

End Caps: stainless steel

Standard Terminals: For RH005 through RH050 size terminal finish - tin / lead is 60/40 Sn/Pb w/Nickel underplate and lead (Pb)-free is Ni/Pd/Au, finish is on copper clad steel core terminal. For RH100 and RH250 terminals are threaded stainless steel.

Part Marking: Dale, model, wattage, value, tolerance, date

NH NON-INDUCTIVE

Models of equivalent physical and electrical specifications are available with non-inductive (Ayrton-Perry) winding. They are identified by substituting the letter N for R in the model number (NH005, for example).

SPECIAL MODIFICATIONS

A number of special modifications to the aluminum housed resistor style are available upon request. Special modifications include:

- Terminal configurations and materials
- Resistance values and tolerances
- Low resistance temperature coefficient (RTC)
- · Housing configuration
- · Threaded mounting holes
- · Preconditioning and other additional testing

APPLICABLE MIL SPECIFICATIONS

Vishay RH and NH resistors are listed as qualified on the MIL-PRF-18546 QPL. MIL-PRF-18546 qualified, type RE resistors can be found at: www.vishay.com/doc?30282

PERFORMANCE						
TEST	T CONDITIONS OF TEST					
Thermal Shock	Rated power applied until thermally stable, then a minimum of 15 min at -55 °C	± (0.5 % + 0.05 Ω) ΔR				
Short Time Overload	5x rated power for 5 s	± (0.5 % + 0.05 Ω) ΔR				
Dielectric Withstanding Voltage	1000 V _{RMS} for RH005, RH010 and RH025; 2000 V _{RMS} for RH050; 4500 V _{RMS} for RH100 and RH250; duration 1 min	± (0.2 % + 0.05 Ω) ΔR				
Temperature	250 °C for 2 h	± (0.5 % + 0.05 Ω) ΔR				
Moisture Resistance	MIL-STD-202 Method 106, 7b not applicable	± (1.0 % + 0.05 Ω) ΔR				
Shock, Specified Pulse	MIL-STD-202 Method 213, 100 g's for 6 ms, 10 shocks	± (0.2 % + 0.05 Ω) ΔR				
Vibration, High Frequency	Frequency varied 10 Hz to 2000 Hz, 20 g peak, 2 directions 6 h each	± (0.2 % + 0.05 Ω) ΔR				
Load Life	1000 h at rated power, +25 °C, 1.5 h "ON", 0.5 h "OFF"	± (1.0 % + 0.05 Ω) ΔR				
Terminal Strength	30 s, 5 pound pull test for RH005 and RH010, 10 pound pull test for other sizes; torque test - 24 pound inch for RH100 and 32 pound inch for RH250	± (0.2 % + 0.05 Ω) ΔR				



Legal Disclaimer Notice

Vishay

Disclaimer

ALL PRODUCT, PRODUCT SPECIFICATIONS AND DATA ARE SUBJECT TO CHANGE WITHOUT NOTICE TO IMPROVE RELIABILITY, FUNCTION OR DESIGN OR OTHERWISE.

Vishay Intertechnology, Inc., its affiliates, agents, and employees, and all persons acting on its or their behalf (collectively, "Vishay"), disclaim any and all liability for any errors, inaccuracies or incompleteness contained in any datasheet or in any other disclosure relating to any product.

Vishay makes no warranty, representation or guarantee regarding the suitability of the products for any particular purpose or the continuing production of any product. To the maximum extent permitted by applicable law, Vishay disclaims (i) any and all liability arising out of the application or use of any product, (ii) any and all liability, including without limitation special, consequential or incidental damages, and (iii) any and all implied warranties, including warranties of fitness for particular purpose, non-infringement and merchantability.

Statements regarding the suitability of products for certain types of applications are based on Vishay's knowledge of typical requirements that are often placed on Vishay products in generic applications. Such statements are not binding statements about the suitability of products for a particular application. It is the customer's responsibility to validate that a particular product with the properties described in the product specification is suitable for use in a particular application. Parameters provided in datasheets and / or specifications may vary in different applications and performance may vary over time. All operating parameters, including typical parameters, must be validated for each customer application by the customer's technical experts. Product specifications do not expand or otherwise modify Vishay's terms and conditions of purchase, including but not limited to the warranty expressed therein.

Except as expressly indicated in writing, Vishay products are not designed for use in medical, life-saving, or life-sustaining applications or for any other application in which the failure of the Vishay product could result in personal injury or death. Customers using or selling Vishay products not expressly indicated for use in such applications do so at their own risk. Please contact authorized Vishay personnel to obtain written terms and conditions regarding products designed for such applications.

No license, express or implied, by estoppel or otherwise, to any intellectual property rights is granted by this document or by any conduct of Vishay. Product names and markings noted herein may be trademarks of their respective owners.

Mouser Electronics

Authorized Distributor

Click to View Pricing, Inventory, Delivery & Lifecycle Information:

Vishay:

```
RH010330R0FC02 RH01015K00FC02 RH01017K00FC02 RH0501R650FC02 RH005330R0FC02
RH005300R0FC02 RH0501R250FC02 NH02522R60FC02 NH-50 50 1% C02 RH0508R660FC02 RH0508R870FC02
 RH0051K000FC02 RH0058R000FC02 RH0055K000FC02 RH01082R00FC02 RH01047R00FC02
RH01040R00FC02 RH01056R00FC02 RH01050R00FC02 RH025R4890FC02 RH01059R00FC02
RH01075R00FC02 RH01033R00FC02 RH01035R00FC02 RH01030R00FC02 RH005499R0FC02
RH01025R00FC02 RH01027R00FC02 RH01068R00FC02 RH01022R00FC02 RH01024R00FC02
RH01020R00FC02 RH01018R00FC02 RH01010R00FC02 RH01015R00FC02 RH01012R00FC02
RH01016R00FC02 NH02547R00FC02 RH01012R50FC02 RH050220K0FC02 RH100R5000FJ01
RH010600R0FC02 RH0106R200FC02 RH0106R000FC02 RH0106R800FC02 RH02569R80FC02
RH0253K000FC02 RH0053R000FC02 NH250417R0FJ01 NH05030R00FC02 NH05075R00FC02 NH2504R000FJ01
 RH025R3000FC02 RH025R1000FC02 RH025R5000FC02 RH005R0330FC02 RH025R2000FC02
NH025R1000FC02 RH05034R80FC02 NH250168R0FJ01 RH0254R700FC02 RH01039R20BC02
RH025400R0FC02 RH025470R0FC02 RH025475R0FC02 RH0254R000FC02 RH025422R0FC02
RH00510K00FC02 NH05050R00FC02 RH05022R50FC02 RH010900R0FC02 RH010300R0FC02
RH0103R000FC02 RH0103R300FC02 RH0502K500FC02 RH0102K500FC02 NH01064R00FC02
RH0505K100FC02 RH02560K30FC02 RH010220R0FC02 RH010200R0FC02 RH0102R000FC02
RH0102R200FC02 RH0108R000FC02 RH2502R000FJ01 RH2505R000FJ01 NH100365R0FJ01 RH0504K700FC02
 NH10 13.3 1% NH10 20 1% NH10 3.65 .1% NH100 .05 1% NH100 1.5 1% NH25 .59 .1% NH25 100 1% NH25
10K 1% NH25 150 1% NH25 25 1% NH25 27 1% NH25 330 1%
```