Vishay Dale



Metal Oxide Resistors, Special Purpose, High Voltage



FEATURES

- Low TCR: ± 200 ppm/°C standard ± 100 ppm/°C, ± 50 ppm/°C available
- Tolerances: ± 1 %, ± 2 %, ± 5 %, ± 10 %
- High Voltage (up to 45 kV)
- For oil bath or open air operation
- · Matched sets available
- · Special testing available upon request
- Lead (Pb)-free version is RoHS compliant







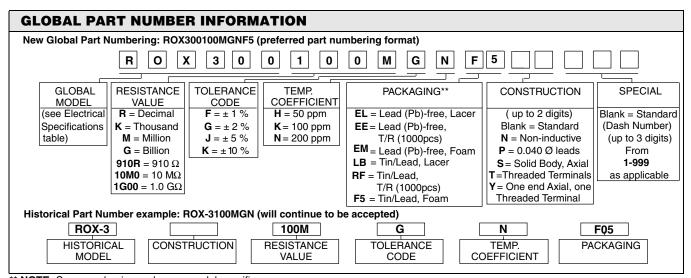
STAND	STANDARD ELECTRICAL SPECIFICATIONS									
GLOBAL	GLOBAL HISTORICAL		POWER RATING			RESISTANCE RANGE Ω^{***}				
MODEL	MODEL	P _{25 °C} W**	P _{70 °C} W**	P _{125 °C} W**	RATING V≅	200 ppm	100 ppm	50 ppm	NON-INDUCTIVE ****	
ROX050	ROX-1/2	2.0	1.4	1.0	2 kV	1K - 1G	1K - 100M	1M - 100M	-	
ROX075	ROX-3/4	3.0	2.16	1.5	5 kV	1K - 3G	1K - 500M	1M - 100M	100R - 1M	
ROX100	ROX-1	4.0	2.88	2.0	7.5 kV	1K - 3G	1K - 500M	1M - 100M	100R - 1M	
ROX150	ROX-1-1/2	5.0	3.6	2.5	11 kV	1K - 3G	1K - 500M	1M - 100M	100R - 1M	
ROX200	ROX-2	6.0	4.32	3.0	15 kV	1K - 3G	1K - 1G	1M - 500M	100R - 1M	
ROX300	ROX-3	10.0	7.2	5.0	22.5 kV	1K - 3G	1K - 1G	1M - 500M	400R - 10M	
ROX400	ROX-4	12.0	8.64	6.0	30 kV	1K - 3G	1K - 1G	1M - 500M	500R - 10M	
ROX500	ROX-5	16.0	11.52	8.0	37.5 kV	1K - 3G	1K - 1G	1M - 500M	500R - 10M	
ROX600	ROX-6	20.0	14.4	10.0	45 kV	1K - 3G	1K - 1G	1M - 500M	500R - 10M	

^{**} Increase wattage by 40 % for 0.040" [1.02 mm] diameter leads.

NOTE

- . All resistance values are calibrated at 100 VDC. Calibration at other voltages available
- ± 1 % not available above 1G ohm
- Part Marking: print marked DALE, model, value, tolerance, temperature coefficient, date code

TECHNICAL SPECIFICATIONS										
PARAMETER	UNIT	ROX050	ROX075	ROX100	ROX150	ROX200	ROX300	ROX400	ROX500	ROX600
Insulation Resistance	Ω	≥ 10 ¹¹								
Category Temperature Range	°C	- 55/+ 155								



^{*} NOTE: Some packaging codes are model specific.

For resistance values above and below those listed please contact us.

^{****} Non inductive ± 200 ppm/°C TC only.


^{*} Pb containing terminations are not RoHS compliant, exemptions may apply



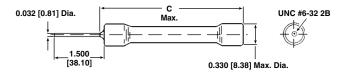
Metal Oxide Resistors, Special Purpose, High Voltage

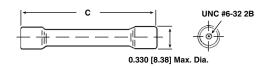
DIMENSIONS

Styles N, P and S

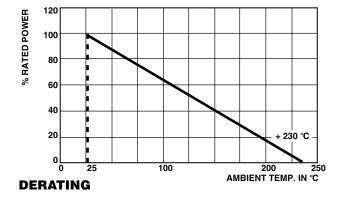


Style Y Style T





DIMENSIONS in inches [millimeters]						
GLOBAL MODEL	STYLE N, P	, S	STYLE T	STYLE Y		
	Α	В	С	C MAX		
ROX050	$0.550 \pm 0.032 [13.97 \pm 0.81]$	0.700 [17.78]	N/A	N/A		
ROX075	$0.800 \pm 0.032 [20.32 \pm 0.81]$	0.900 [22.86]	1.168 ± 0.022 [29.72 ± 0.56]	1.050 [26.67]		
ROX100	0.920 ± 0.032 [23.37 ± 0.81]	1.020 [25.91]	1.288 ± 0.022 [32.77 ± 0.56]	1.170 [29.72]		
ROX150	1.550 ± 0.032 [39.37 ± 0.81]	1.650 [41.91]	1.918 ± 0.022 [48.77 ± 0.56]	1.800 [45.72]		
ROX200	2.050 ± 0.032 [52.07 ± 0.81]	2.150 [54.61]	2.418 ± 0.022 [61.47 ± 0.56]	2.300 [58.42]		
ROX300	3.050 ± 0.032 [77.47 ± 0.81]	3.150 [80.01]	3.418 ± 0.022 [86.87 ± 0.56]	3.300 [83.82]		
ROX400	4.050 ± 0.032 [102.87 ± 0.81]	4.150 [105.41]	4.418 ± 0.022 [112.27 ± 0.56]	4.300 [109.22]		
ROX500	5.050 ± 0.032 [128.27 ± 0.81]	5.150 [130.81]	5.418 ± 0.022 [137.67 ± 0.56]	5.300 [134.62]		
ROX600	$6.050 \pm 0.032 [153.67 \pm 0.81]$	6.150 [156.21]	6.418 ± 0.022 [163.07 ± 0.56]	6.300 [160.02]		



MECHANICAL SPECIFICATIONS					
Terminal Strength:	10 pound pull test				
Solderability:	Continuous satisfactory coverage when tested in accordance with MIL-STD-202, Method 208				

MATERIAL SPECIFICATIONS				
Element:	High temperature fired cermet film			
Core:	High purity 96 % alumina, tubular or solid			
Coating:	Blue flameproof on ROX050 thru ROX200. Black silicone on ROX300 thru ROX600			
Termination:	Standard lead material is solder - coated copper; solderable and weldable. 0.032" [0.813 mm] Style P 0.040" [1.02 mm] available			

Document Number: 31033 Revision: 25-Aug-06

Legal Disclaimer Notice



Vishay

Notice

Specifications of the products displayed herein are subject to change without notice. Vishay Intertechnology, Inc., or anyone on its behalf, assumes no responsibility or liability for any errors or inaccuracies.

Information contained herein is intended to provide a product description only. No license, express or implied, by estoppel or otherwise, to any intellectual property rights is granted by this document. Except as provided in Vishay's terms and conditions of sale for such products, Vishay assumes no liability whatsoever, and disclaims any express or implied warranty, relating to sale and/or use of Vishay products including liability or warranties relating to fitness for a particular purpose, merchantability, or infringement of any patent, copyright, or other intellectual property right.

The products shown herein are not designed for use in medical, life-saving, or life-sustaining applications. Customers using or selling these products for use in such applications do so at their own risk and agree to fully indemnify Vishay for any damages resulting from such improper use or sale.

www.vishay.com Revision: 08-Apr-05