

Vishay Semiconductors

Ultrafast Avalanche Sinterglass Diode



49539

FEATURES

- Very low switching losses
- · Glass passivated
- High reverse voltage
- Hermetically sealed axial-leaded glass envelope

Material categorization:
For definitions of compliance please see www.vishay.com/doc?99912





ROHS COMPLIANT HALOGEN FREE

MECHANICAL DATA

Case: SOD-57

Terminals: plated axial leads, solderable per MIL-STD-750,

method 2026

Polarity: color band denotes cathode end

Mounting position: any Weight: approx. 369 mg

APPLICATIONS

- Switched mode power supplies
- High-frequency inverter circuits

ORDERING INFORMATION (Example)					
DEVICE NAME	ORDERING CODE TAPED UNITS MINIMUM ORDER QU				
SF1600	SF1600-TR	5000 per 10" tape and reel	25 000		
SF1600	SF1600-TAP	5000 per ammopack	25 000		

PARTS TABLE					
PART	TYPE DIFFERENTIATION	PACKAGE			
SF1200	V _R = 1200 V; I _{F(AV)} = 1 A	SOD-57			
SF1600	V _R = 1600 V; I _{F(AV)} = 1 A	SOD-57			

ABSOLUTE MAXIMUM RATINGS (T _{amb} = 25 °C, unless otherwise specified)						
PARAMETER	TEST CONDITION	PART	SYMBOL	VALUE	UNIT	
Reverse voltage = repetitive peak	See electrical characteristics	SF1200	$V_R = V_{RRM}$	1200	V	
reverse voltage	See electrical characteristics	SF1600	$V_R = V_{RRM}$	1600	V	
Peak forward surge current	rd surge current $t_p = 10$ ms, half sine wave		I _{FSM}	30	Α	
Average forward current	Half sine wave, $V_R = V_{RRM}$, $R_{thJA} = 45 \text{ K/W}$		I _{F(AV)}	1	Α	
Max. pulse energy in avalanche mode, non repetitive (inductive load switch off	I _{(BR)R} = 400 mA, inductive load		E _R	10	mJ	
Junction and storage temperature range			$T_j = T_{stg}$	- 55 to + 175	°C	

MAXIMUM THERMAL RESISTANCE (T _{amb} = 25 °C, unless otherwise specified)					
PARAMETER	TEST CONDITION	SYMBOL	VALUE	UNIT	
Junction ambient	Lead length $I = 10$ mm, $T_L = constant$	R_{thJA}	45	K/W	



Vishay Semiconductors

ELECTRICAL CHARACTERISTICS (T _{amb} = 25 °C, unless otherwise specified)							
PARAMETER	TEST CONDITION	PART	SYMBOL	MIN.	TYP.	MAX.	UNIT
Forward voltage	I _F = 1 A		V_{F}	-	-	3.4	V
Reverse current	$V_R = V_{RRM}$		I _R	-	-	5	μA
	V _R = V _{RRM} , T _j = 125 °C		I _R	-	-	50	μA
Reverse breakdown voltage	I _R = 100 μA	SF1200	V _{(BR)R}	1250	-	-	V
		SF1600	V _{(BR)R}	1650	-	-	V
Reverse recovery time	I _F = 0.5 A, I _R = 1 A, i _R = 0.25 A		t _{rr}	-	-	75	ns

TYPICAL CHARACTERISTICS (T_{amb} = 25 °C, unless otherwise specified)

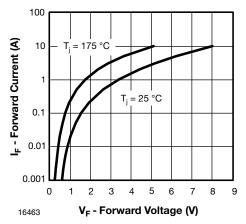


Fig. 1 - Forward Current vs. Forward Voltage

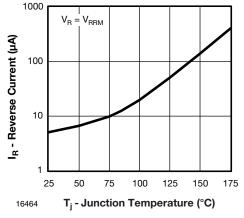


Fig. 3 - Reverse Current vs. Junction Temperature

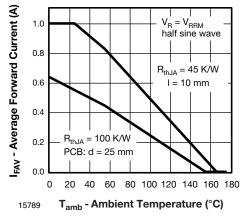


Fig. 2 - Max. Average Forward Current vs. Ambient Temperature

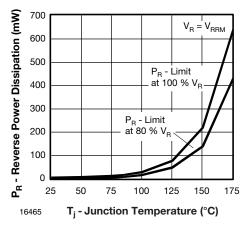


Fig. 4 - Max. Reverse Power Dissipation vs. Junction Temperature



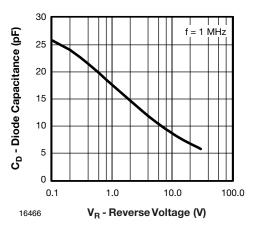
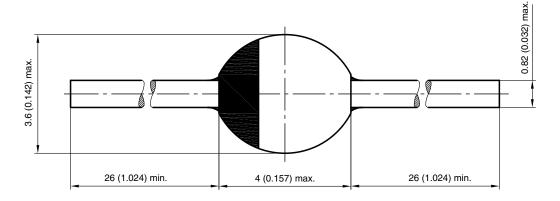


Fig. 5 - Diode Capacitance vs. Reverse Voltage

PACKAGE DIMENSIONS in millimeters (inches): SOD-57



20543 Rev. 3 - Date: 09.February 2005 Document no.:6.563-5006.3-4



Legal Disclaimer Notice

Vishay

Disclaimer

ALL PRODUCT, PRODUCT SPECIFICATIONS AND DATA ARE SUBJECT TO CHANGE WITHOUT NOTICE TO IMPROVE RELIABILITY, FUNCTION OR DESIGN OR OTHERWISE.

Vishay Intertechnology, Inc., its affiliates, agents, and employees, and all persons acting on its or their behalf (collectively, "Vishay"), disclaim any and all liability for any errors, inaccuracies or incompleteness contained in any datasheet or in any other disclosure relating to any product.

Vishay makes no warranty, representation or guarantee regarding the suitability of the products for any particular purpose or the continuing production of any product. To the maximum extent permitted by applicable law, Vishay disclaims (i) any and all liability arising out of the application or use of any product, (ii) any and all liability, including without limitation special, consequential or incidental damages, and (iii) any and all implied warranties, including warranties of fitness for particular purpose, non-infringement and merchantability.

Statements regarding the suitability of products for certain types of applications are based on Vishay's knowledge of typical requirements that are often placed on Vishay products in generic applications. Such statements are not binding statements about the suitability of products for a particular application. It is the customer's responsibility to validate that a particular product with the properties described in the product specification is suitable for use in a particular application. Parameters provided in datasheets and/or specifications may vary in different applications and performance may vary over time. All operating parameters, including typical parameters, must be validated for each customer application by the customer's technical experts. Product specifications do not expand or otherwise modify Vishay's terms and conditions of purchase, including but not limited to the warranty expressed therein.

Except as expressly indicated in writing, Vishay products are not designed for use in medical, life-saving, or life-sustaining applications or for any other application in which the failure of the Vishay product could result in personal injury or death. Customers using or selling Vishay products not expressly indicated for use in such applications do so at their own risk. Please contact authorized Vishay personnel to obtain written terms and conditions regarding products designed for such applications.

No license, express or implied, by estoppel or otherwise, to any intellectual property rights is granted by this document or by any conduct of Vishay. Product names and markings noted herein may be trademarks of their respective owners.

Material Category Policy

Vishay Intertechnology, Inc. hereby certifies that all its products that are identified as RoHS-Compliant fulfill the definitions and restrictions defined under Directive 2011/65/EU of The European Parliament and of the Council of June 8, 2011 on the restriction of the use of certain hazardous substances in electrical and electronic equipment (EEE) - recast, unless otherwise specified as non-compliant.

Please note that some Vishay documentation may still make reference to RoHS Directive 2002/95/EC. We confirm that all the products identified as being compliant to Directive 2002/95/EC conform to Directive 2011/65/EU.

Vishay Intertechnology, Inc. hereby certifies that all its products that are identified as Halogen-Free follow Halogen-Free requirements as per JEDEC JS709A standards. Please note that some Vishay documentation may still make reference to the IEC 61249-2-21 definition. We confirm that all the products identified as being compliant to IEC 61249-2-21 conform to JEDEC JS709A standards.

Revision: 02-Oct-12 Document Number: 91000

Mouser Electronics

Authorized Distributor

Click to View Pricing, Inventory, Delivery & Lifecycle Information:

Vishay:

SF1200-TAP SF1200-TR SF1600-TAP SF1600-TR