



Vishay Semiconductors

Ultrabright White LED, Ø 5 mm Untinted Non-Diffused



DESCRIPTION

The VLHW5100 is a clear, non diffused 5 mm LED for high end applications where supreme luminous intensity required.

These lamps with clear untinted plastic case utilize the highly developed ultrabright InGaN technologies.

The lens and the viewing angle is optimized to achieve best performance of light output and visibility.

PRODUCT GROUP AND PACKAGE DATA

- Product group: LED
- Package: 5 mm
- Product series: standard
- Angle of half intensity: ± 10°

FEATURES

- Untinted non diffused lens
- Utilizing ultrabright InGaN technology
- High luminous intensity
- Luminous intensity and color categorized for each packing unit
- ESD-withstand voltage: up to 4 kV according to JESD22-A114-B
- Circuit protection by Zener diode
- Compliant to RoHS directive 2002/95/EC

APPLICATIONS

- · Interior and exterior lighting
- Outdoor LED panels
- · Instrumentation and front panel indicators
- Replaces incandescent lamps
- Light guide compatible

PARTS TABLE				
PART	COLOR, LUMINOUS INTENSITY	TECHNOLOGY		
VLHW5100	White, I _V = (5600 to 11 200) mcd	InGaN and converter		
VLHW5100-CS12	White, I _V = (5600 to 11 200) mcd	InGaN and converter		

ABSOLUTE MAXIMUM RATINGS ¹⁾ VLHW5100				
PARAMETER	TEST CONDITION	SYMBOL	VALUE	UNIT
Reverse voltage		V _R	5	V
DC forward current		I _F	30	mA
Peak forward current	at 1 kHz, t _p /T = 0.1	I _{FSM}	0.1	А
Power dissipation		P _V	100	mW
Zener reverse current		Ι _Ζ	100	mA
Junction temperature		Tj	100	°C
Operating temperature range		T _{amb}	- 40 to + 100	°C
Storage temperature range		T _{stg}	- 40 to + 100	°C
Soldering temperature	t ≤ 5 s	T _{sd}	260	°C
Thermal resistance junction/ ambient		R _{thJA}	400	K/W

Note:

¹⁾ $T_{amb} = 25$ °C, unless otherwise specified



RoHS

COMPLIANT

Vishay Semiconductors



OPTICAL AND ELECTRICAL CHARACTERISTICS ¹⁾ WHITE VLHW5100							
PARAMETER	TEST CONDITION	PART	SYMBOL	MIN.	TYP.	MAX.	UNIT
Luminous intensity	I _F = 20 mA	VLHW5100	Ι _V	5600		11 200	mcd
Chromaticity coordinate x acc. to CIE 1931	I _F = 20 mA		х		0.33		
Chromaticity coordinate y acc. to CIE 1931	I _F = 20 mA		у		0.33		
Angle of half intensity	I _F = 20 mA		φ		± 10		deg
Forward voltage	I _F = 20 mA		V _F	2.8		3.6	V
Reverse current	V _R = 5 V		I _R			50	μΑ
Temperature coefficient of V _F	I _F = 20 mA		TC _{VF}		- 4		mV/K
Temperature coefficient of I _V	I _F = 20 mA		TCIV		- 0.5		% / K

Note:

¹⁾ $T_{amb} = 25 \,^{\circ}C$, unless otherwise specified

GROUP	x		У	
	MIN.	MAX.	MIN.	MAX.
ЗA	0.2900	0.3025	y = 1.4x - 0.121	y = 1.4x - 0.07
3B	0.3025	0.3150	y = 1.4x - 0.121	y = 1.4x - 0.07
3C	0.2900	0.3025	y = 1.4x - 0.171	y = 1.4x - 0.12
3D	0.3025	0.3150	y = 1.4x - 0.171	y = 1.4x - 0.12
4A	0.3150	0.3275	y = 1.4x - 0.121	y = 1.4x - 0.07
4B	0.3275	0.3400	y = 1.4x - 0.121	y = 1.4x - 0.07
4C	0.3150	0.3275	y = 1.4x - 0.171	y = 1.4x - 0.12
4D	0.3275	0.3400	y = 1.4x - 0.171	y = 1.4x - 0.12
5A	0.3400	0.3525	y = 1.4x - 0.121	y = 1.4x - 0.07
5B	0.3525	0.3650	y = 1.4x - 0.121	y = 1.4x - 0.07
5C	0.3400	0.3525	y = 1.4x - 0.171	y = 1.4x - 0.12
5D	0.3525	0.3650	y = 1.4x - 0.171	y = 1.4x - 0.12

Note:

Chromaticity coordinate groups are tested with a tolerance of ± 0.01 .

LUMINOUS INTENSITY CLASSIFICATION				
GROUP	LIGHT INTENSITY (mcd)			
STANDARD	MIN.	MAX.		
DB	5600	7100		
EA	7100	9000		
EB	9000	11 200		

Note:

Luminous intensity is tested with an accuracy of \pm 11 %.

The above type Numbers represent the order groups which include only a few brightness groups. Only one group will be shipped on each reel (there will be no mixing of two groups on each reel). In order to ensure availability, single brightness groups will not be orderable.

In a similar manner for colors where color groups are measured and binned, single color groups will be shipped on any one reel.

In order to ensure availability, single color groups will not be orderable.

FORWARD VOLTAGE CLASSIFICATION				
GROUP	FORWARD VOLTAGE (V)			
	MIN.	MAX.		
0	2.8	3.0		
1	3.0	3.2		
2	3.2	3.4		
3	3.4	3.6		

Note:

Forward voltage is tested with an accuracy of ± 0.1 V.



TYPICAL CHARACTERISTICS

T_{amb} = 25 °C, unless otherwise specified

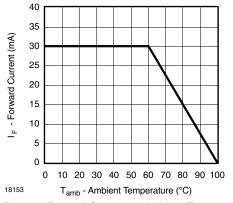


Figure 1. Forward Current vs. Ambient Temperature

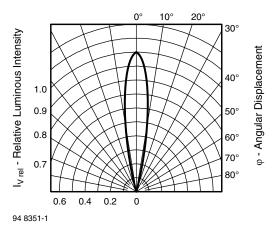
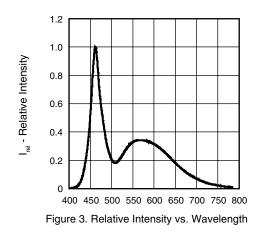


Figure 2. Relative Luminous Intensity vs. Angular Displacement



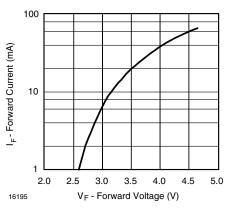


Figure 4. Forward Current vs. Forward Voltage

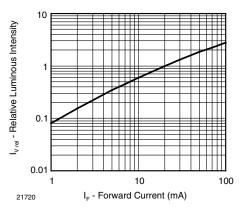


Figure 5. Relative Luminous Flux vs. Forward Current

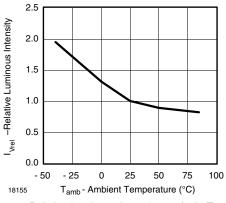


Figure 6. Relative Luminous Intensity vs. Amb. Temperature

VLHW5100

Vishay Semiconductors



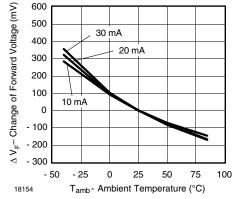


Figure 7. Change of Forward Voltage vs. Ambient Temperature

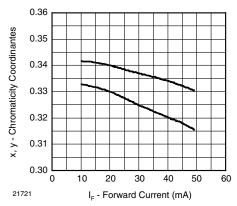
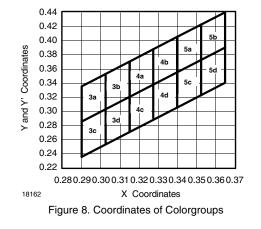


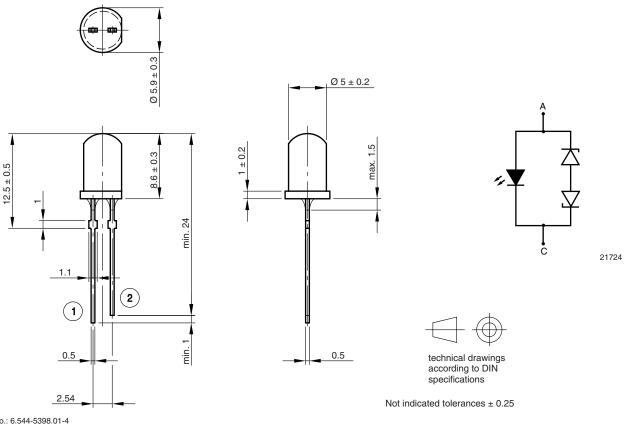
Figure 9. Chromaticity Coordinate Shift vs. Forward Current





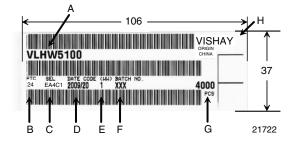
Vishay Semiconductors

PACKAGE DIMENSIONS in millimeters



Drawing-No.: 6.544-5398.01-4 Issue: 1; 01.04.09 21723

BAR CODE PRODUCT LABEL



- A) Type of component
- B) Manufacturing plant
- C) SEL selection code (bin):
 - e.g.: EA = code for luminous intensity group
 - 4C = code for chromaticity coordinate
 - 1 = code for forward voltage
- D) Date code year/week
- E) Day code (e.g. 1: Monday)
- F) Batch no.
- G) Total quantity
- H) Company code



Vishay

Disclaimer

ALL PRODUCT, PRODUCT SPECIFICATIONS AND DATA ARE SUBJECT TO CHANGE WITHOUT NOTICE TO IMPROVE RELIABILITY, FUNCTION OR DESIGN OR OTHERWISE.

Vishay Intertechnology, Inc., its affiliates, agents, and employees, and all persons acting on its or their behalf (collectively, "Vishay"), disclaim any and all liability for any errors, inaccuracies or incompleteness contained in any datasheet or in any other disclosure relating to any product.

Vishay makes no warranty, representation or guarantee regarding the suitability of the products for any particular purpose or the continuing production of any product. To the maximum extent permitted by applicable law, Vishay disclaims (i) any and all liability arising out of the application or use of any product, (ii) any and all liability, including without limitation special, consequential or incidental damages, and (iii) any and all implied warranties, including warranties of fitness for particular purpose, non-infringement and merchantability.

Statements regarding the suitability of products for certain types of applications are based on Vishay's knowledge of typical requirements that are often placed on Vishay products in generic applications. Such statements are not binding statements about the suitability of products for a particular application. It is the customer's responsibility to validate that a particular product with the properties described in the product specification is suitable for use in a particular application. Parameters provided in datasheets and/or specifications may vary in different applications and performance may vary over time. All operating parameters, including typical parameters, must be validated for each customer application by the customer's technical experts. Product specifications do not expand or otherwise modify Vishay's terms and conditions of purchase, including but not limited to the warranty expressed therein.

Except as expressly indicated in writing, Vishay products are not designed for use in medical, life-saving, or life-sustaining applications or for any other application in which the failure of the Vishay product could result in personal injury or death. Customers using or selling Vishay products not expressly indicated for use in such applications do so at their own risk and agree to fully indemnify and hold Vishay and its distributors harmless from and against any and all claims, liabilities, expenses and damages arising or resulting in connection with such use or sale, including attorneys fees, even if such claim alleges that Vishay or its distributor was negligent regarding the design or manufacture of the part. Please contact authorized Vishay personnel to obtain written terms and conditions regarding products designed for such applications.

No license, express or implied, by estoppel or otherwise, to any intellectual property rights is granted by this document or by any conduct of Vishay. Product names and markings noted herein may be trademarks of their respective owners.